

CRIME IN ALASKA

2018

Uniform Crime Reporting Program Annual Report

Prepared By: Christen L. Spears Statewide Services Division Criminal Records & Identification Bureau Lisa Purinton, Bureau Chief

September 2019

Contents

*	Uniform Crime Reporting Program	1
*	Contributing & Non Contributing Agencies	2
*	Law Enforcement Personnel Counts	3
*	Law Enforcement Killed in the Line of Duty	5
*	Alaska Population Figures	6
*	Crime Clock	7
*	Alaska Crime Rate & Index	8
*	Distribution of Offenses	11
	Alaska Crime Rates & Trends 2000-2018	
	Murder 2018	
*	Rape 2018	19
	Robbery 2018	
	Aggravated Assault 2018	
	Burglary 2018	
	Larceny/Theft 2018	
	Motor Vehicle Theft 2018	
	Arson 2018	
	Statewide Reports	
	Statewide Annual 2018 41 Statewide January 2018 53 Statewide February 2018 64 Statewide March 2018 76 Statewide April 2018 87 Statewide May 2018 98 Statewide June 2018 109 Statewide August 2018 120 Statewide September 2018 131 Statewide October 2018 154 Statewide November 2018 165	
	Statewide December 2018176	

Contents

Bethel Police Department 2018 220 Bristol Bay Borough Police Department 2018 231 Cordova Police Department 2018 237 Craig Police Department 2018 243 Dillingham Police Department 2018 249 Fairbanks Police Department 2018 259 Fairbanks Airport Police and Fire 2018 270 Haines Police Department 2018 277 Homer Police Department 2018 283 Juneau Police Department 2018 292 Kenai Police Department 2018 303 Ketchikan Police Department 2018 313 Kodiak Police Department 2018 324 Kotzebue Police Department 2018 345 North Pole Police Department 2018 355 North Slope Borough Police Department 2018 365 Palmer Police Department 2018 374 Petersburg Police Department 2018 394 Sitka Police Department 2018 403 Skagway Police Department 2018 413 Soldotna Police Department 2018 413 Soldotna Police Department 2018 419 Unalaska Police Department 2018 419 Unalaska Police Department 2018	
❖ Appendix: Offenses in Uniform Crime Reporting	487

Uniform Crime Reporting

Introduction to the Program

The Uniform Crime Reporting (UCR) Program is a nationwide cooperative effort by federal, state, city, county and tribal law enforcement agencies to report data on crimes reported in their jurisdiction. The International Association of Chiefs of Police (IACP) developed this methodology for crime reporting in response to the need for national crime statistics, and in 1930, the Federal Bureau of Investigation (FBI) assumed administrative responsibility for the UCR Program. The data provides the information necessary to gain a basic understanding of the nature and scope of the nation's crime problem.

The submission of data regarding crimes committed within the agency's jurisdiction is required by Alaska Statute (AS) 12.62.130. Since June of 1982, the Department of Public Safety (DPS) has administered the UCR Program for the State of Alaska. The Criminal Records and Identification Bureau, located within the Division of Statewide Services, is responsible for collecting, tabulating, reporting, and publishing the UCR data provided by state and local law enforcement agencies. The submitting agencies retain responsibility for the accuracy of their data, and DPS conducts biennial audits with each agency to ensure data is collected and reported in accordance with the national UCR program guidelines.

The FBI identified ten offense categories, selected because of their seriousness and frequency, as crime index offenses. These ten offenses are referred to as Part I offenses by the FBI. The UCR Program collects and reports all Part I offenses that become known to law enforcement, whether or not they involve arrests. Offenses which do not fit into the Part I offense classification are considered Part II offenses. The UCR Program only collects arrest data for Part II offenses in addition to the Part I offense and arrest data.

Part I offenses contain both violent crimes (crimes against people) and property crimes. The FBI's crime

index includes murder, rape, robbery, aggravated assault, and human trafficking in the violent crime category and, burglary, larceny/theft, motor vehicle theft, and arson in the property crime category. While the FBI generally classifies robbery as property crime, due to the violent nature of this offense it is included in the violent crime calculations. Additionally, human trafficking offenses are not included in the calculation of the violent crime rate or violent crime index on either the state or national level.

Monthly crime statistics are forwarded to the FBI for inclusion in its annual Crime in the United States publication and are used to compile the annual Crime in Alaska publication. This document is a major resource for measuring the trend and distribution of crime in Alaska.

UCR PART I CRIMES

VIOLENT CRIMES

- Murder
- Rape
- Robbery
- Aggravated Assault
- Human Trafficking: Commercial Sex Acts
- Human Trafficking: Involuntary Servitude

PROPERTY CRIMES

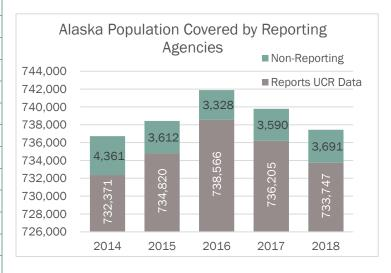
- Burglary
- Larceny
- Motor Vehicle Theft
- Arson

Contributing Agencies

Contributing Agencies 2018
Alaska Department of Public Safety
Anchorage Airport Police & Fire
Anchorage Police Department
Bethel Police Department
Bristol Bay Borough Police Department
Craig Police Department
Cordova Police Department
Dillingham Police Department
Fairbanks Airport Police & Fire
Fairbanks Police Department
Haines Police Department
Homer Police Department
Juneau Police Department
Kenai Police Department
Ketchikan Police Department
Kodiak Police Department
Kotzebue Police Department
North Pole Police Department
North Slope Borough Police Department
Nome Police Department
Palmer Police Department
Petersburg Police Department
Seward Police Department
Sitka Police Department
Skagway Police Department
Soldotna Police Department
Unalaska Police Department
University of Alaska Anchorage
University of Alaska Fairbanks
Valdez Police Department
Wasilla Police Department
Wrangell Police Department

In 2018, thirty-two agencies reported crime data to DPS, and all thirty-two agencies provided twelve months of crime data to the department. These agencies represent 99.5% of the state's population.

Non-contributing agencies are defined as those law enforcement agencies listed as active law enforcement agencies by the State of Alaska Police Standards Council but did not contribute to the state 2018 UCR data collection effort.



Non-Contributing Agencies 2018
Fort Yukon Police Department
Hoonah Police Department
Ketchikan Airport Safety
King Cove Police Department
Klawock Department of Public Safety
Metlakatla Police Department
Saint Paul Police Department
Sand Point Police Department
Seldovia Police Department
Unalakleet Department of Public Safety
Whittier Police Department
Yakutat Police Department
Whittier Police Department

2018 Law Enforcement Personnel

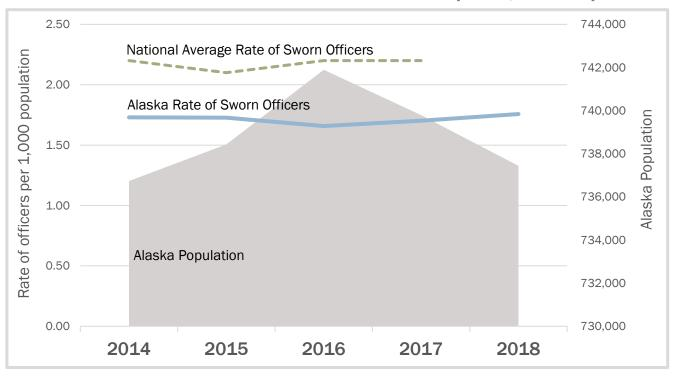
A = 0 = 0 = 1		II-Time Lav			II-Time Civil		Total
Agency ¹		ement Offic			Employees		
	Male	Female	Total	Male	Female	Total	
Alaska State Troopers	334	24	358	107	135	242	600
Anchorage Airport Police	54	5	59	3	10	13	72
Anchorage Police Department	369	58	427	36	111	147	574
Bethel Police Department	11	1	12	6	4	10	22
Bristol Bay Borough Police Department	3	0	3	0	5	5	8
Cordova Police Department	5	0	5	4	2	6	11
Craig Police Department	5	0	5	3	2	5	10
Dillingham Police Department	7	1	8	8	3	11	19
Fairbanks Airport Police and Fire	22	2	24	0	7	7	31
Fairbanks Police Department	37	2	39	0	4	4	43
Fort Yukon Police Department	1	0	1	0	0	0	1
Haines Police Department	5	0	5	1	4	5	10
Homer Police Department	10	1	11	5	5	10	21
Hoonah Police Department	4	0	4	0	4	4	8
Juneau Police Department	42	5	47	9	20	29	76
Kenai Police Department	13	3	16	2	6	8	24
Ketchikan Police Department	22	1	23	3	9	12	35
King Cove Police Department	5	0	5	1	0	1	6
Klawock Police Department	3	0	3	0	0	0	3
Kodiak Police Department	16	1	17	13	11	24	41
Kotzebue Police Department	7	0	7	6	2	8	15
Nome Police Department	7	1	8	1	4	5	13
North Pole Police Department	11	1	12	0	2	2	14
North Slope Borough Police Dept	38	4	42	13	15	28	70
Palmer Police Department	13	2	15	1	9	10	25
Petersburg Police Department	7	0	7	1	4	5	12
Sand Point Police Department	5	0	5	0	1	1	6
Seldovia Police Department	1	0	1	0	0	0	1
Seward Police Department	8	1	9	8	4	12	21
Sitka Police Department	12	1	13	6	6	12	25
Skagway Police Department	4	0	4	2	5	7	11
Soldotna Police Department	14	0	14	0	2	2	16
St. Paul Police Department	2	1	3	2	4	6	9
Unalaska Police Department	7		10	7	5	12	_
·		3					22
University of Alaska Anchorage Police Department	11	1	12	4	3 0	7	19
University of Alaska Fairbanks Police Department	5	3	8	3		3	11
Valdez Police Department	11	1	12	0	0	0	12
Wasilla Police Department	23	1	24	9	25	34	58
Whittier Police Department	8	0	8	0	0	0	8
Wrangell Police Department	6	0	6	0	6	6	12
Yakutat Police Department	3	1	4	0	1	1	5
Totals	1171	125	1296	264	440	704	2000

 $^{^{\}rm 1}$ Active law enforcement agencies with zero reported personnel for 2018 are not included in this list

² The FBI defines law enforcement officers as full-time, sworn personnel that possess full arrest powers, and carry a weapon; these employees' salaries are paid from law enforcement funds. Village Public Safety Officers (VPSOs), Village Police Officers (VPOs), and Tribal Police Officers (TPOs) are not included in these counts.

Law Enforcement Officer Rates

State and National Rates of Sworn Officers per 1,000 Population



Year	Alaska Population ¹	Number of Sworn Officers ²	Alaska Rate per 1,000 persons	National Average Rate per 1,000 persons ³
2014	736,732	1269	1.73	2.2
2015	738,432	1269	1.73	2.1
2016	741,894	1230	1.66	2.2
2017	739,795	1259	1.70	2.2
2018	737,438	1296	1.76	No data

¹ This is the total Alaska population; it includes those populations served by law enforcement agencies that do not contribute to UCR data collection and is not the same population figure used to derive Alaska crime rates.

² This is the total number of sworn law enforcement personnel; it includes personnel figures from law enforcement agencies that do not contribute to UCR data collection. It does not include unfilled vacant positions. The FBI defines law enforcement officers as full-time, sworn personnel that possess full arrest powers, and carry a weapon; these employees' salaries are paid from law enforcement funds. Village Public Safety Officers (VPSOs), Village Police Officers (VPOs), and Tribal Police Officers (TPOs) are not included in these counts.

³ Taken from FBI: UCR Crime in the U.S. 2014-2017 Police Employee Data. 2018 National data not available at the time of this publication.

Law Enforcement Officers Killed in the Line of Duty

Honoring Alaska's fallen law enforcement heroes; these brave officers made the ultimate sacrifice in the line of duty.

Fallen Officer

Doris W. Barber

Gary G. Wohfeil Leroy G. Bohuslov Donald T. Dull Kenneth G. Nauska Benjamin F. Strong William G. Pfalmer, Jr Thomas C. Dillon Dennis F. Cronin Earl R. Hoggard Larry R. Carr Frank S. Rodman Jonathon P. Flora Richard J. Adair Jimmy E. Kennedy Harry E. Kier Roland E. Chevalier, Jr. John D. Stimson Gordon B. Bartel Trov L. Duncan David C. Harris Ignatius J. Charlie Harry B. Hanson, Jr. Ronald E. Zimin Louie G. Mizelle Anthony C. Jones Karl W. Reishus C. E. Swackhammer Robert L. Bittick Dan R. Seely Bruce A. Heck John K. Lamm David C. Churchill James A. Rowland, Jr.

James A. Moen

Justin T. Wollam

Hans-Peter L. Roelle

James C. Hesterberg

Thomas P. O'Hara

Anthony M. Wallace

Thomas O. Madole

P. Scott Johnson

Gabriel L. Rich

Allen Brandt

Matthew D. Tokuoka

John P. Watson

Tage B. Toll

Agency

Sitka Police Dept. Alaska Dept. of Fish & Game Alaska Dept. of Fish & Game Juneau Police Dept. Craig Police Dept. Anchorage Police Dept. Anchorage Police Dept. Bethel Police Dept. Alaska State Troopers Ketchikan Police Dept. Alaska State Troopers Alaska State Troopers Anchorage Police Dept. Juneau Police Dept. Juneau Police Dept. Anchorage Police Dept. Alaska State Troopers AST - Fish & Wildlife Protection Kodiak Police Dept. Alaska State Troopers Ft. Rich. Military Police Alakanuk Police Dept. Anchorage Police Dept. Village Public Safety Officers Anchorage Police Dept. Dillingham Police Dept. Juneau Police Dept. Alaska Dept. of Public Safety Alaska State Troopers Anchorage Police Dept Alaska State Troopers Fairbanks Police Dept. AST - Fish & Wildlife Protection Palmer Police Dept. AST - Fish & Wildlife Protection Anchorage Police Dept. Alaska State Troopers Alaska Dept. of Corrections National Park Service Kenai Police Dept. Hoonah Police Dept. Hoonah Police Dept. Village Public Safety Officers

Alaska State Troopers

Alaska State Troopers

Alaska State Troopers

Fairbanks Police Department

End of Watch

July 28, 1960

March 5, 1964 March 5. 1964 October 19, 1964 January, 30 1966 January 4, 1968 December 26, 1970 November 19, 1972 February 18, 1974 March 30, 1974 December 11, 1974 December 11, 1974 September 8, 1975 April 17, 1979 April 17, 1979 October 28, 1980 April 4, 1982 January 14, 1983 January 15, 1983 May 19, 1984 July 23, 1984 May 10, 1985 July 17, 1986 October 22, 1986 June 5, 1989 February 12, 1992 May 4, 1992 October 11, 1994 October 11, 1994 October 26, 1996 January 10, 1997 January 1, 1998 September 16, 1998 May 15, 1999 June 25, 2001 July 9, 2001 November 24, 2001 November 19, 2002 December 19, 2002 December 25, 2003 August 28, 2010 August 28, 2010 March 19, 2013 March 30, 2013 May 1, 2014 May 1, 2014 October 28, 2016

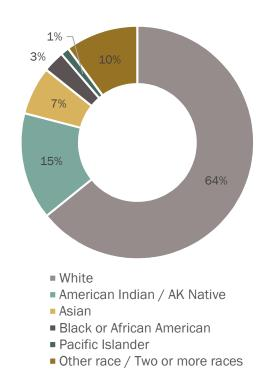
Alaska Population Demographics¹

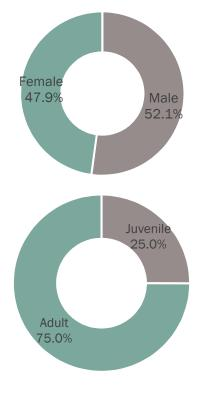
These demographic figures are from 2017 US Census data and are the most current population estimates that include age, sex, and race breakdowns.

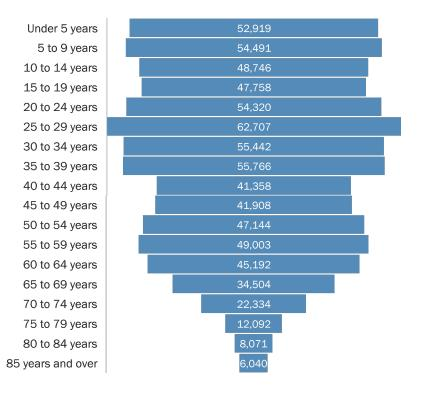
Preliminary US Census population estimates for 2018 provided by the FBI (which do not include age, sex, and race breakdowns) are used to derive crime rates for 2018.

Sex	
Total population 2017	739,795
Male	385,776
Female	354,019

Race ²	
White	474,856
American Indian/Alaska Native	109,948
Asian	49,385
Black or African American	22,107
Pacific Islander	8,830
Other Race / Two or more Races	74,669



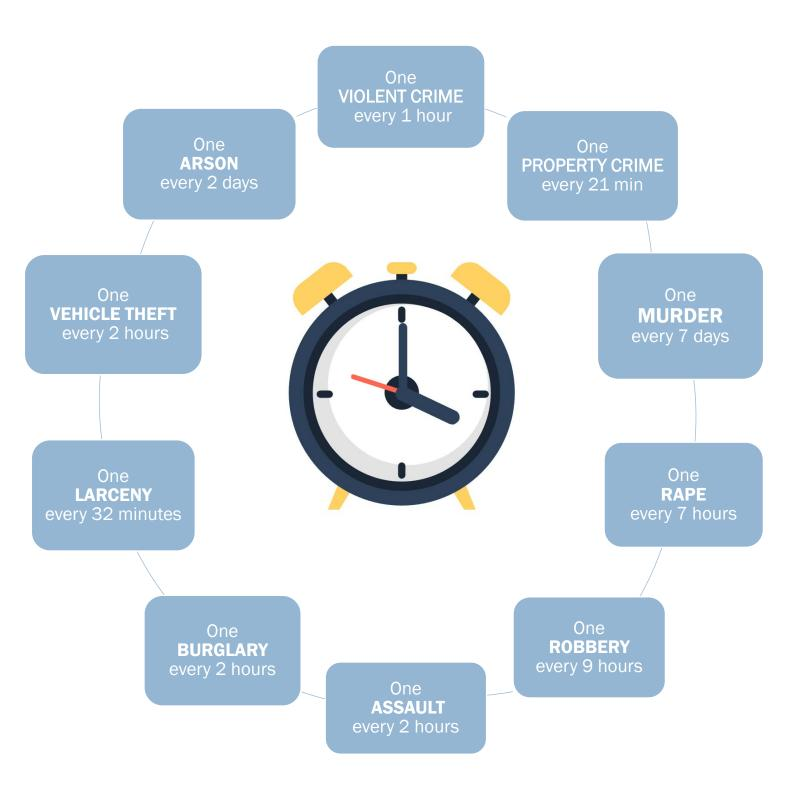




¹ Source: U.S. Census Bureau, 2017 American Community Survey 1-Year Estimates. 2018 data not available at the time of this publication

² The race designations "two or more races" and "some other race," while included in US Census data, are not collected in the state or federal UCR program.

Alaska's Crime Clock in 2018



¹ The Crime Clock should be viewed with care. Being the most aggregate representation of UCR data, it is designed to convey the annual reported crime experience by showing the relative frequency of occurrence of the Index Offenses. This mode of display should not be taken to imply regularity in the commission of the Crime Index Offenses; rather, it represents the annual ratio of crime to fixed time intervals.

Alaska Crime Rate & Index

Definition

The crime index is composed of selected offenses used to gauge fluctuations in the overall volume and rate of crime reported to law enforcement. The offenses included are violent crimes of murder and nonnegligent manslaughter, rape, robbery, aggravated assault, and property crimes of burglary, larceny/theft, motor vehicle theft, and arson.

Crime in Alaska defines all violent crime as involving force or threat of force whereas the objective of property crime is the taking of money or property without force or threat of force against the victim.

Summary

The calculations represented in Crime in Alaska are made utilizing the index offense totals for the current and previous year as well as population estimates provided by the FBI. The overall violent crime increased, while overall property crime index totals decreased in 2018. The crime rate, which relates the incidence of crime to population, experienced similar fluctuations as the index totals. All facts are important to consider when reviewing the fluctuations in the crime index and rate variances between 2017 and 2018. Caution should be exercised when comparing data from year to year and making conclusions.

Crime Index Summary 2014-2018						
Offense	2014	2015	2016	2017	2018	
Murder	40	59	52	62	47	
Rape	764	895	1,049	1,073	1,188	
Robbery	627	759	848	949	896	
Aggravated Assault	3,224	3,654	3,992	4,236	4,377	
Burglary	3,136	3,498	4,036	4,153	3,975	
Larceny/Theft	15,350	15,156	17,683	17,683	16,327	
Motor Vehicle Theft	1,730	2,040	3,049	4,250	3,992	
Arson	145	182	144	139	127	

Crime Index

Is used to gauge change in the aggregate number of offenses reported to law enforcement year over year. It does not account for population fluctuation.

Crime Rates 2014-2018						
Offense	2014	2015	2016	2017	2018	
Murder	5.5	8.0	7.0	8.4	6.4	
Rape	104.3	121.8	142.0	145.7	161.9	
Robbery	85.6	103.3	114.8	128.9	122.1	
Aggravated Assault	440.2	497.3	540.5	575.4	596.5	
Burglary	428.2	476.0	546.5	564.1	541.7	
Larceny/Theft	2,095.9	2,062.5	2,394.2	2,401.9	2,225.2	
Motor Vehicle Theft	236.2	277.6	412.8	577.3	544.1	
Arson	19.8	24.8	19.5	18.9	17.3	

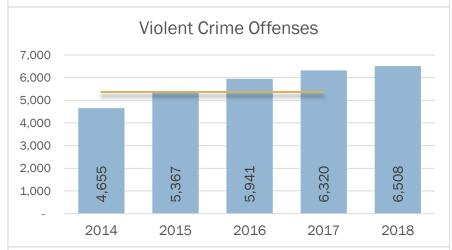
Crime Rate

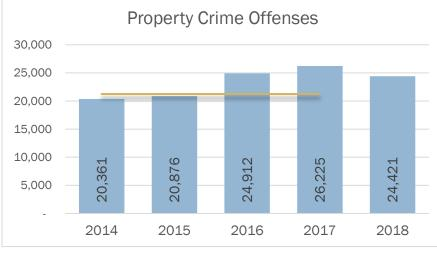
compares the incidence of offenses in relation to the total reporting agency population. It is defined as the number of offenses per 100,000 population.

Crime Index 2014 - 2018

Number of Offenses Reported
Five-year median¹







Total Offenses Reported

The total number of offenses reported decreased 5.0% from 2017. 2018 recorded the second highest number of offenses in five years, behind 2017. The most common offense reported in Alaska in 2018 is larceny.

Violent Crime Reported

The total number of violent crimes increased 3.0% from 2017. 2018 recorded the highest number of violent crimes in five years. The most common violent crime offense reported in Alaska is aggravated assault, followed by rape.

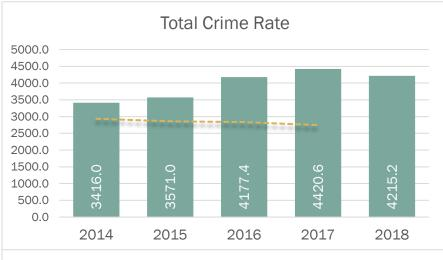
Property Crime Reported

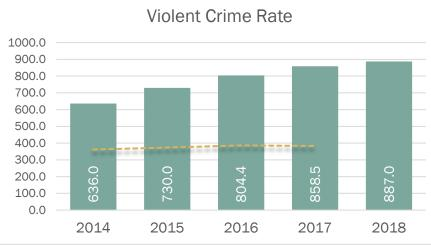
The total number of property crimes decreased 6.9% from 2017. 2018 recorded the third highest number of property crimes in five years; 2017 recorded the highest number of offenses, followed by 2016. The most common property crime offense reported in Alaska is larceny, followed by motor vehicle theft.

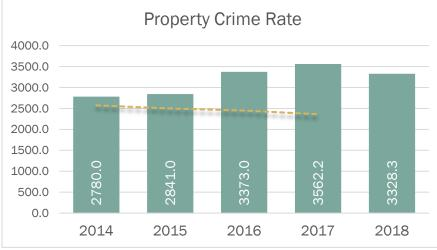
¹ Five-year median calculated from Crime in Alaska Uniform Crime Reports 2013-2017

Crime Rate 2014 - 2018

Rate of Offenses in Alaska per 100,000 population
National Rate¹







Total Crime Rate

The total crime rate decreased 4.6% from 2017. Alaska's total crime rate is at its third highest point in five years.

Violent Crime Rate

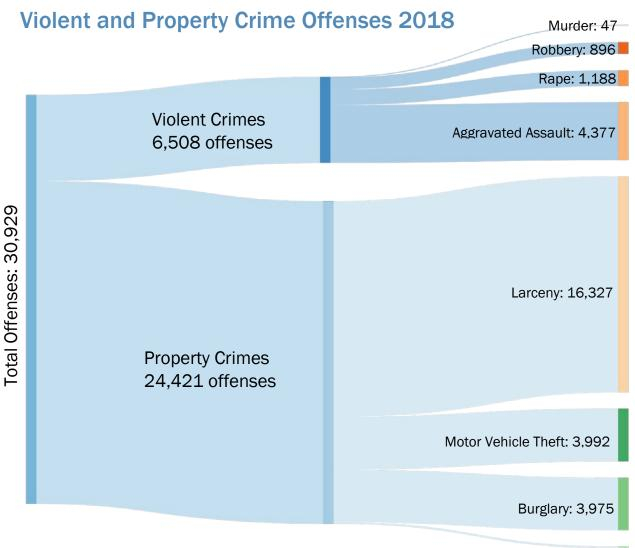
The violent crime rate increased 3.3% from 2017. Alaska's violent crime rate is at its highest point in five years.

Property Crime Rate

The property crime rate decreased 6.6% from 2017. Alaska's property crime rate is at its third highest point in five years.

¹ National crime rate from FBI's <u>Crime in the United States by Volume and Rate, 1998-2017</u>. National data for 2018 not available at the time of this publication

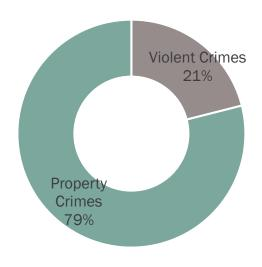
Distribution of Offenses 2018



Arson:	127
--------	-----

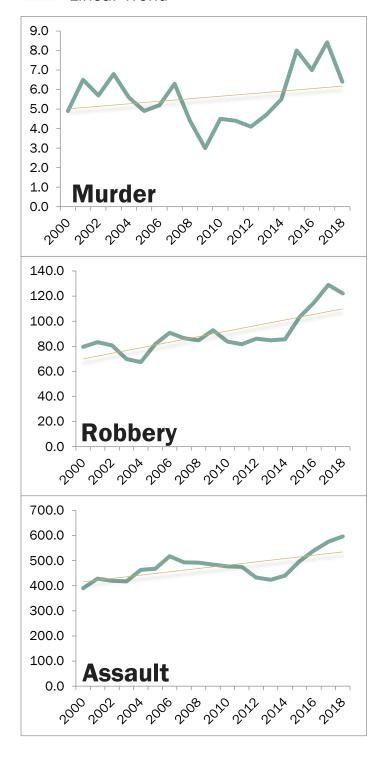
Violent Crime					
Offense	Count	% of Violent	% of All Crime		
Murder	47	0.7%	0.2%		
Rape	1188	18.3%	3.8%		
Robbery	896	13.8%	2.9%		
Aggravated Assault	4377	67.3%	14.2%		

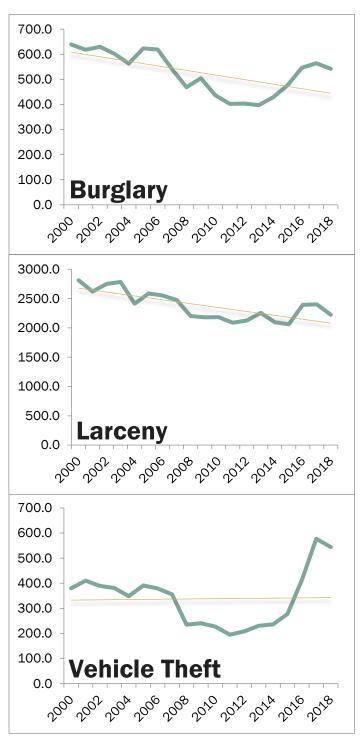
Property Crime							
Offense	Count	% of Property	% of all Crime				
Arson	127	0.5%	0.4%				
Motor Vehicle Theft	3992	16.3%	12.9%				
Burglary	3975	16.3%	12.9%				
Larceny-Theft	16327	66.9%	52.8%				



Crime Rates & Trends 2000-2018

Alaska Crime Rate per 100,000 Persons¹
Linear Trend

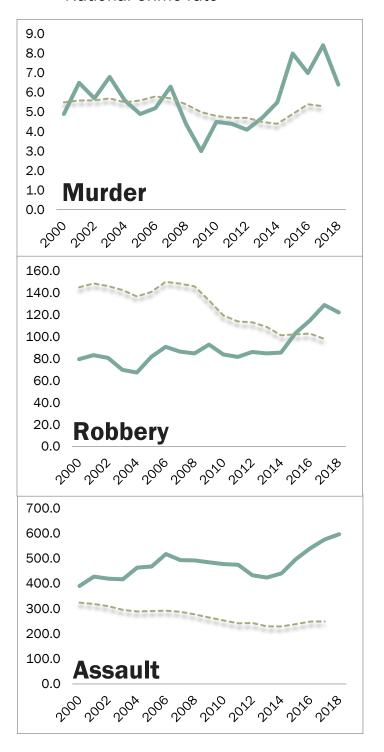


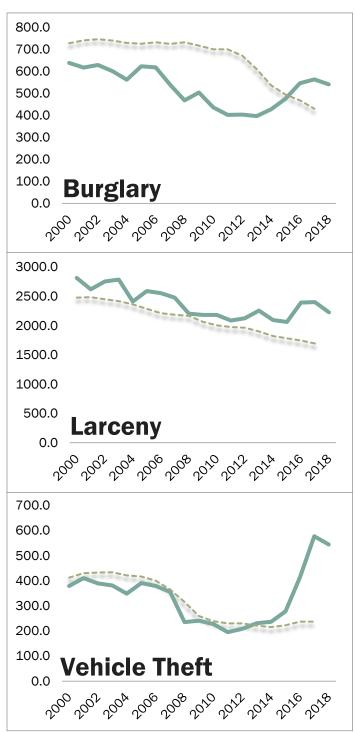


¹ Crime rate taken from <u>Crime in Alaska reports</u> 2000-2018. Rape rates are not included here, as prior to 2013, the UCR data collection only counted female victims; an accurate crime rate could not be determined for rape offenses.

State & National Rates 2000-2018

Alaska Crime Rate per 100,000 Persons¹
National Crime rate²





¹ Crime rate taken from <u>Crime in Alaska reports</u> 2000-2018. Rape rates are not included here, as prior to 2013, the UCR data collection only counted female victims; an accurate crime rate could not be determined for rape offenses.

² National crime rate from FBI's Crime in the United States by Volume and Rate, 1998-2017. National data for 2018 not available at the time of this publication

Murder & Non-Negligent Manslaughter

Definition

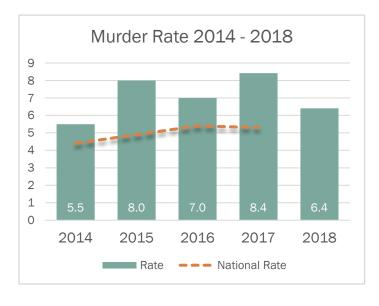
The National Uniform Crime Reporting (UCR) Program defines murder and non-negligent manslaughter as the willful (nonnegligent) killing of one human being by another. The classification of this offense is based solely on police investigation as opposed to the determination of a court, medical examiner, coroner, jury, or other judicial body. The UCR Program does not include the following situations in this offense classification: deaths caused by negligence, suicide, or accident; justifiable homicides. Attempts to murder or assaults to murder are classified as aggravated assault.

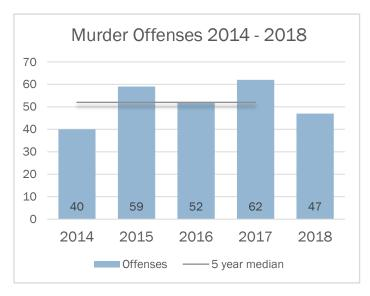
Summary

A total of 47 murders were reported in 2018. This represents 0.7% of the violent crimes and 0.2% of the total crime index offenses. The number of murders, as well as the murder rate, decreased 24% between 2017 and 2018. Of the suspects, 9% were juveniles (up from 1.4% of suspects in 2017) 82% were over eighteen, and 9% were unknown suspects. Of the victims, 6% were juveniles. While only 7% of the suspects were female, 26% of the victims were female. Of the 47 murders reported, 66% involved a firearm, up from 60% of homicides in 2017.

Year	Offenses	Alaska Rate	National Rate ¹	Index Change	Rate Change
2014	40	5.5	4.4	17.6%	17.4%
2015	59	8.0	4.9	47.5%	47.0%
2016	52	7.0	5.4	-11.9%	-12.3%
2017	62	8.4	5.3	19.2%	19.6%
2018	47	6.4	n/a	-24.2%	-23.9%

The murder rate decreased 23.9% from 2017 to 2018





¹ FBI: UCR <u>Crime in the United State by Volume and Rate per 100,000 Inhabitants, 1998-2017.</u> National Rates for 2018 were not available at the time of publication.

² Five-year median calculated from Crime in Alaska Uniform Crime Reports 2013-2017

Murder Offenses & Weapons

Offenses by Month

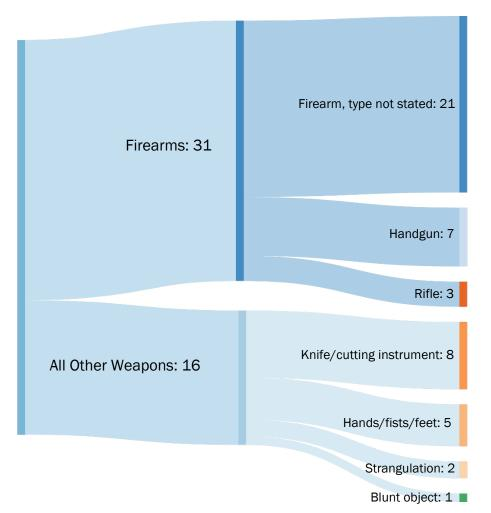
Since 2014, May has, on average, the highest number of offenses of any month, averaging six murders per month. In 2018, January recorded the highest number of murder & nonnegligent manslaughter offenses, with seven reported murders.



Murder Weapons

In 2018, 66% of homicides involved a firearm. In the past five years, 2016 recorded the highest number of gun related homicides with 83% of reported homicides involving a firearm.

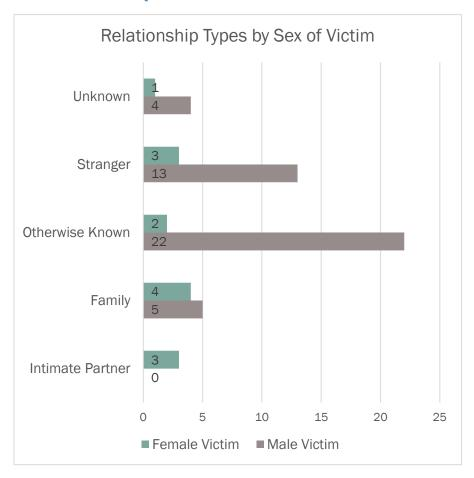
Weapons	
Firearm, type not stated	21
Knife/cutting Instrument	8
Handgun	7
Hands/fists/Feet	5
Rifle	3
Asphyxiation/strangulation	2
Blunt object	1



¹ Five-year median calculated from <u>Crime in Alaska Uniform Crime Reports</u> 2013-2017

Murder Victim/Suspect Relationships

Relationship of Victim to Offender¹



Male Victims – Relations Offender(s)	hip(s) to
Acquaintance	15
Stranger	13
Other-Known	4
Undetermined	4
Brother	2
Neighbor	2
Other family	2
Father	1
Friend	1

Female Victims - Relationship Offender(s)	o(s) to
Stranger	3
Daughter	2
Wife	2
Friend	1
Girlfriend	1
In-Law	1
Other-Known	1
Sister	1
Undetermined	1

Male homicide victims: The most common relationship between victim to offender was "acquaintance" followed by "stranger."



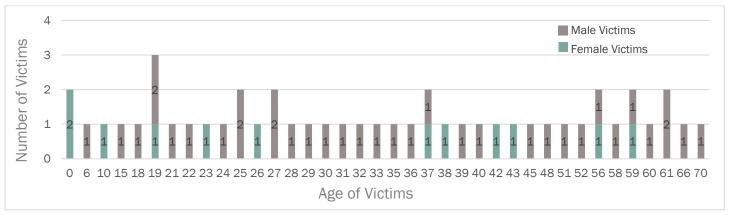
Female homicide victims: the most common relationship between victim and offender was "family member²", followed by "stranger" and "intimate partner³."

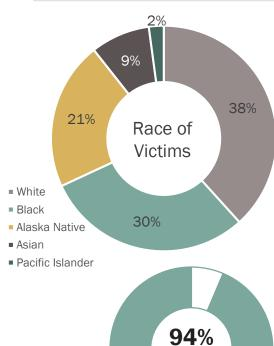
¹ The number of relationships will not always equal the number of offenses or victims; each victim/suspect relationship is considered, so incidents ^{in which} there are multiple suspects will result in more relationships than victims.

² For purposes of this publication, a "family member" is defined as any familial relationship excluding a spouse, which is categorized as "intimate partner". ³ For purposes of this publication, an "intimate partner" relationship is defined as either a spouse or girlfriend/boyfriend of the victim.

Murder Victim Demographics

Age and Sex of Victims





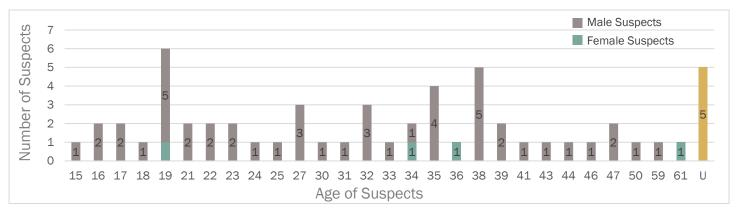
Adult Victims

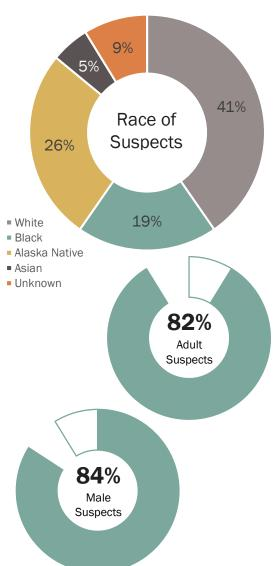
74%
Male Victims

Sex of Victim					Ra	ace of Vi	ctim	
Age	Count	Male	Female	White	Black	Alaska Native	Asian	Pacific Islander
<12	4	1	3	2	1	1		
13-14								
15	1	1					1	
16								
17								
18	1	1				1		
19	3	2	1	2	1			
20								
21	1	1		1				
22	1	1			1			
23	1		1			1		
24	1	1					1	
25-29	7	6	1	3	2	2		
30-34	4	4		1	2			1
35-39	6	4	2	2	3		1	
40-44	3	1	2	2			1	
45-49	2	2		2				
50-54	2	2		1		1		
55-59	5	2	3	2	1	2		
60-64	3	3			3			
>65	2	2				2		

Murder Suspect Demographics

Age and Sex of Suspects





Sex of Suspect				Rac	e of Su	spect		
Age	Count	Male	Female	White	Black	Alaska Native	Asian	Pacific Islander
<12								
13-14								
15	1	1			1			
16	2	2				1	1	
17	2	2		1	1			
18	1	1				1		
19	6	5	1	1	2	2	1	
20								
21	2	2			1	1		
22	2	2		1		1		
23	2	2		2				
24	1	1			1			
25-29	4	4		1	1	2		
30-34	8	7	1	5	1	1	1	
35-39	12	11	1	7	1	4		
40-44	3	3		2		1		
45-49	3	3		1	2			
50-54	1	1		1				
55-59	1	1		1				
60-64	1		1			1		
>65								
Unknown	5							

Rape

Definition

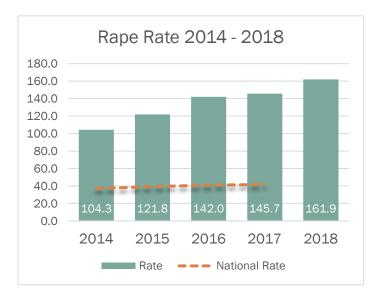
The National Uniform Crime Reporting (UCR) Program defines rape as penetration, no matter how slight, of the vagina or anus with any body part or object, or oral penetration by a sex organ of another person, without the consent of the victim. This definition includes either gender of victim or offender. This definition also includes instances in which the victim is incapable of giving consent because of temporary or permanent mental or physical incapacity (including due to the influence of drugs or alcohol) or because of age. Attempts or assaults to commit rape are also included in the statistics presented here; however, statutory rape and incest are excluded.

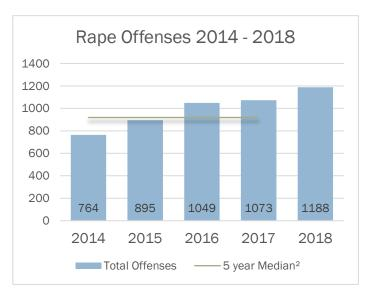
Summary

A total of 1,100 rapes were reported in 2018; 88 attempted rapes were reported and are included in this total. This represents 18.3% of all violent crime, and 3.8% of all crime reported in the state of Alaska. The number of reported rapes increased 10.7%, and the rate of rape per 100,000 persons increased 11.1% from 2017 to 2018. Of the persons arrested for rape, 23% were juveniles, up from 21% of arrestees in 2017. Additionally, 97% of the arrestees were male, down slightly from 99% of arrestees in 2018. National rape rates for 2018 have not yet been released by the FBI, but in 2017 the Alaska rape rate was nearly 250% higher than the national rate.

Year	Offenses	Alaska Rate	National Rate ¹	Index Change	Rate Change
2014	764	104.3	37.0	-16.9%	-17.1%
2015	895	121.8	39.3	17.1%	16.8%
2016	1049	142.0	40.9	17.2%	16.6%
2017	1073	145.7	41.7	2.3%	2.6%
2018	1188	161.9	n/a	10.7%	11.1%

The rape rate increased 11.1% from 2017 to 2018





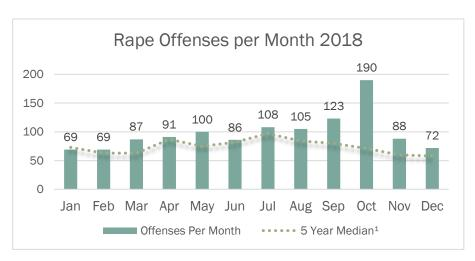
¹ FBI: UCR <u>Crime in the United State by Volume and Rate per 100,000 Inhabitants, 1998-2017.</u> National Rates for 2018 were not available at the time of publication.

² Five-year median calculated from Crime in Alaska Uniform Crime Reports 2013-2017

Rape Offenses

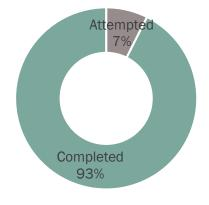
Offenses by Month

Since 2014, October has, on average, the highest number of rape offenses of any month, averaging 92 rapes per month. In 2018, October recorded the highest number of rape offenses, with 190 reported rapes.



Attempted Offenses

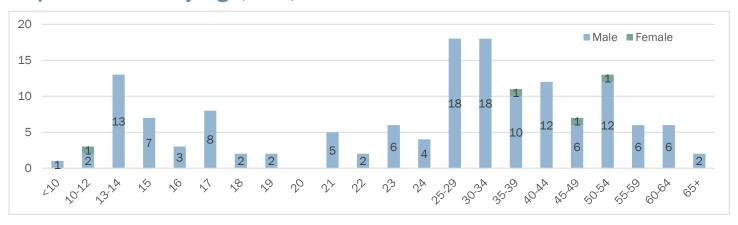
Year	Attempted Offenses	Completed Offenses	Percent of Offenses Completed
2014	59	705	92.3%
2015	53	842	94.1%
2016	89	960	91.5%
2017	76	997	92.9%
2018	88	1100	92.6%

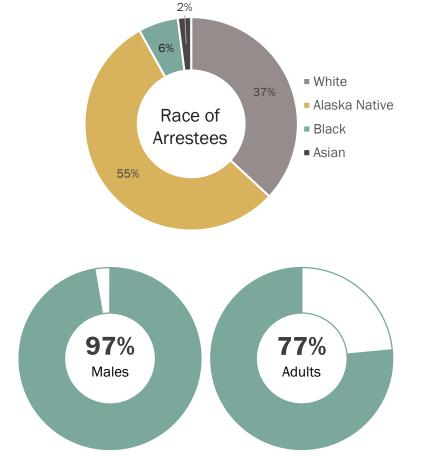


¹ Five-year median calculated from <u>Crime in Alaska Uniform Crime Reports</u> 2013-2017

Arrests for Rape

Rape Arrestees by Age, Sex, and Race¹





Age	Male	Female
<10	1	
10-12	2	1
13-14	13	
15	7	
16	3	
17	8	
18	2	
19	2	
20		
21	5	
22	2	
23	6	
24	4	
25-29	18	
30-34	18	
35-39	10	1
40-44	12	
45-49	6	1
50-54	12	1
55-59	6	
60-64	6	
65+	2	

¹ A note on arrests: The reporting agencies provide a record of the total number of persons arrested, cited, or summoned (served) for criminal acts in all Part I and Part II crimes. In addition, the agencies furnish basic data concerning the personal characteristics—age, sex, race, and ethnicity—of persons arrested in a particular month. The UCR program collects data on the number of persons arrested, not the number of charges lodged. For example, a person may be arrested on several charges at one time; in this situation, the agency only scores one arrest under the most severe offense category as determined by the agency.

21

Robbery

Definition

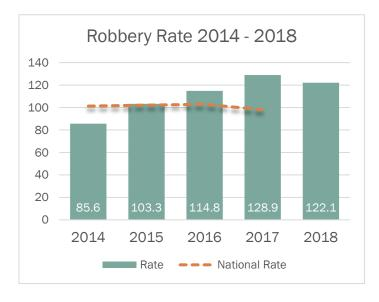
The National Uniform Crime Reporting (UCR) Program defines robbery as the taking or attempting to take anything of value from the care, custody, or control of a person or persons by force or threat of force or violence and/or by putting the victim in fear. Robbery is a type of theft committed in the presence of the victim. The victim is directly confronted by the offender and is threatened with force or is put in fear that force will be used. Robbery involves a theft or larceny but is aggravated by the element of force or threat of force. While the FBI generally classifies robbery as property crime, due to the violent nature of this offense it is included in the violent crime calculations.

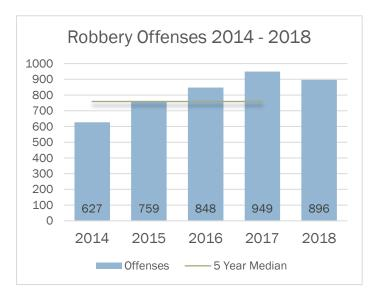
Summary

A total of 896 robberies were reported in 2018. Attempted robberies are included in this total. This represents 13.8% of all violent crime, and 2.9% of all crime reported in the state of Alaska. The number of reported robberies decreased 5.6%, and the rate of robberies per 100,000 persons decreased 5.3% from 2017 to 2018. Of the reported robberies, the majority (48%) involved use of hands, fists, or feet as weapon, followed by 27% involving a firearm. Arrest data shows that 80% of the persons arrested for robbery were male, and 94% were adults. The total property loss associated with robbery in 2018 was \$573,726, down from \$850,125 in 2017.

Year	Offenses	Alaska Rate	National Rate ¹	Index Change	Rate Change
2014	627	85.6	101.3	1.1%	0.9%
2015	759	103.3	102.2	21.1%	20.6%
2016	848	114.8	102.9	11.7%	11.2%
2017	949	128.9	98.0	11.9%	12.3%
2018	896	122.1	n/a	-5.6%	-5.3%

The robbery rate decreased 5.3% from 2017 to 2018





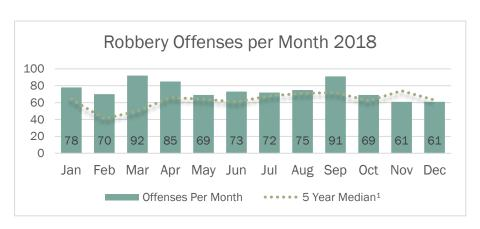
¹ FBI: UCR <u>Crime in the United State by Volume and Rate per 100,000 Inhabitants, 1998-2017.</u> National Rates for 2018 were not available at the time of publication.

² Five-year median calculated from Crime in Alaska Uniform Crime Reports 2013-2017

Robbery Offenses

Offenses by Month

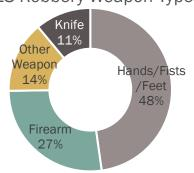
Since 2014, September has, on average, the highest number of robbery offenses of any month, averaging 78 robberies per month. In 2018, March recorded the highest number of robberies, with 92 reported robberies.



Robbery Weapon Types

Year	Firearm	Knife	Other Weapon	Hands, Fists, Feet
2014	144	54	58	371
2015	201	89	92	377
2016	242	81	116	409
2017	294	88	134	433
2018	242	99	127	428

2018 Robbery Weapon Types



Robbery Locations & Property Loss

Year	Highway, Street	Misc.	Commercial Building	Residence	Gas Station/ Convenience Store	Bank
2014	293	97	88	86	24	9
2015	344	141	100	140	25	9
2016	368	141	140	123	62	14
2017	403	167	162	153	58	6
2018	315	184	177	138	67	15

Robbery Locations in 2018	Property Loss
Highway, Street, Alley	\$ 300,109
Residence	\$ 119,674
Miscellaneous ²	\$ 98,696
Commercial Building	\$ 35,984
Bank	\$ 12,884
Gas Station/ Convenience Store	\$ 6,379

Total robbery property loss in 2018:

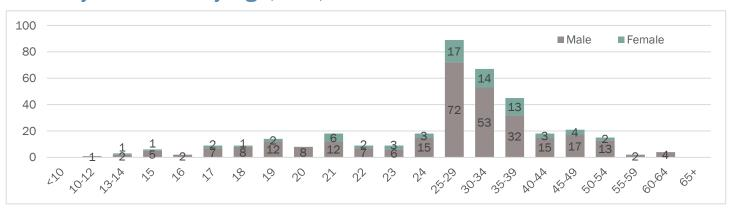
\$573,726

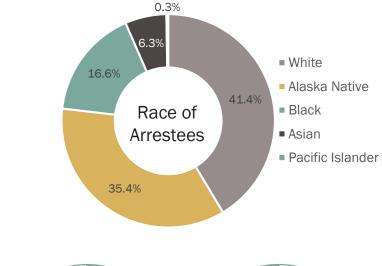
¹ Five-year median calculated from Crime in Alaska Uniform Crime Reports 2013-2017

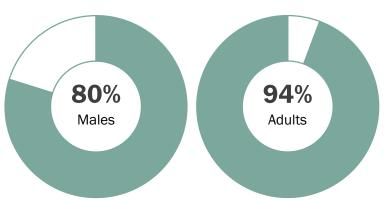
² The robbery miscellaneous category, encompassing those not classified in the other 6 categories, includes robberies occurring on or at waterways, houses of worship, union halls, school buildings, government buildings, subways, trains, airplanes, doctors' and lawyers' offices, wooded areas, etc.

Arrests for Robbery

Robbery Arrestees by Age, Sex, and Race¹







Age	Male	Female
<10		
10-12	1	
13-14	2	1
15	5	1
16	2	
17	7	2
18	8	1
19	12	2
20	8	
21	12	6
22	7	2
23	6	3
24	15	3
25-29	72	17
30-34	53	14
35-39	32	13
40-44	15	3
45-49	17	4
50-54	13	2
55-59	2	
60-64	4	
65+		

¹ A note on arrests: The reporting agencies provide a record of the total number of persons arrested, cited, or summoned (served) for criminal acts in all Part I and Part II crimes. In addition, the agencies furnish basic data concerning the personal characteristics—age, sex, race, and ethnicity—of persons arrested in a particular month. The UCR program collects data on the number of persons arrested, not the number of charges lodged. For example, a person may be arrested on several charges at one time; in this situation, the agency only scores one arrest under the most severe offense category as determined by the agency.

24

Aggravated Assault

Definition

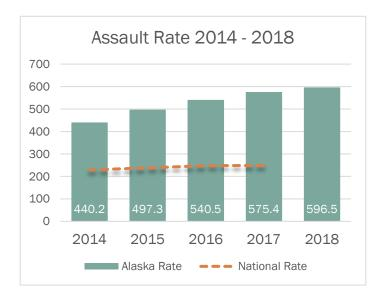
The National Uniform Crime Reporting (UCR) Program defines aggravated assault as an unlawful attack by one person upon another to inflict severe or aggravated bodily injury. The UCR Program further specifies this type of assault is usually accompanied by the use of a weapon or by other means likely to produce death or great bodily harm. Attempted aggravated assault that involves the display of, or threat to use, a gun, knife, or other dangerous weapon is included in this crime category because serious personal injury could likely result if the assault were completed. Attempts to murder are also included in this offense category.

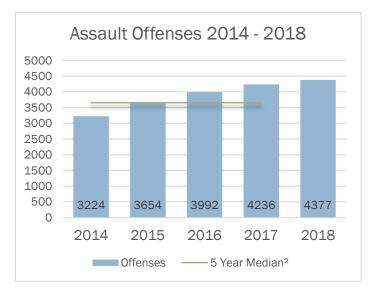
Summary

A total of 4377 aggravated assaults were reported in 2018. This represents 67.3% of all violent crime, and 14.2% of all crime reported in the state of Alaska. The number of reported assaults increased 3.3%, and the rate of assaults per 100,000 persons increased 3.7% from 2017 to 2018. Of the reported assaults, the majority (32%) involved use of "other dangerous weapons" followed by 29% involving "hands, fists, or feet". National assault rates for 2018 have not yet been released by the FBI, but in 2017 the Alaska assault rate was 79% higher than the national rate. Arrest data shows that 78% of the persons arrested for assault were male, and 93% were adults.

Year	Offenses	Alaska Rate	National Rate ¹	Index Change	Rate Change
2014	3224	440.2	229.2	4.1%	3.9%
2015	3654	497.3	238.1	13.3%	13.0%
2016	3992	540.5	248.3	9.3%	8.7%
2017	4236	575.4	248.9	6.1%	6.5%
2018	4377	596.5	n/a	3.3%	3.7%

The assault rate increased 3.7% from 2017 to 2018





¹ FBI: UCR Crime in the United State by Volume and Rate per 100,000 Inhabitants, 1998-2017. National Rates for 2018 not available at time of publication.

² Five-year median calculated from Crime in Alaska Uniform Crime Reports 2013-2017

Assault Offenses

Offenses by Month

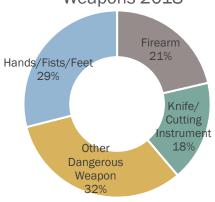
Since 2014, July has, on average, the highest number of assault offenses of any month, averaging 373 assaults per month. In 2018, September recorded the highest number of assaults, with 433 reported assaults.

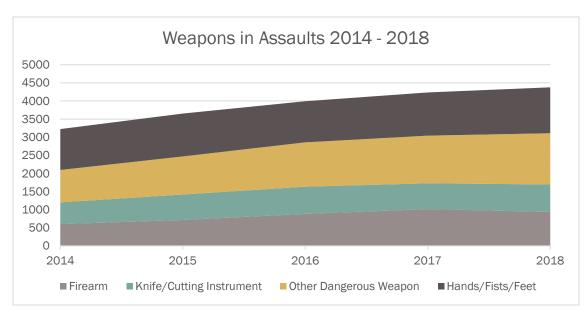


Assault Weapon Types

Year	Firearm	Knife	Other Weapon	Hands, Fists, Feet
2014	599	601	895	1129
2015	716	703	1049	1186
2016	883	750	1224	1135
2017	1015	712	1314	1195
2018	935	763	1411	1268

Weapons 2018

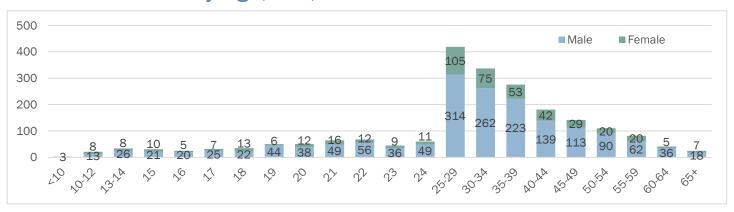


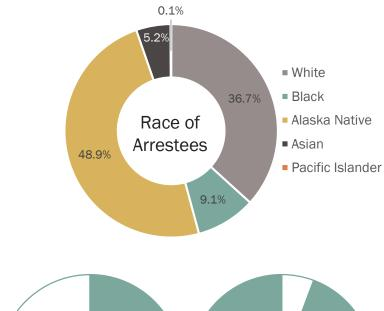


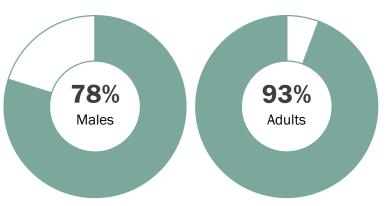
¹ Five-year median calculated from <u>Crime in Alaska Uniform Crime Reports</u> 2013-2017

Arrests for Assault

Assault Arrestees by Age, Sex, and Race¹







Age	Male	Female
<10	3	
10-12	13	8
13-14	26	8
15	21	10
16	20	5
17	25	7
18	22	13
19	44	6
20	38	12
21	49	16
22	56	12
23	36	9
24	49	11
25-29	314	105
30-34	262	75
35-39	223	53
40-44	139	42
45-49	113	29
50-54	90	20
55-59	62	20
60-64	36	5
65+	18	7

¹ A note on arrests: The reporting agencies provide a record of the total number of persons arrested, cited, or summoned (served) for criminal acts in all Part I and Part II crimes. In addition, the agencies furnish basic data concerning the personal characteristics—age, sex, race, and ethnicity—of persons arrested in a particular month. The UCR program collects data on the number of persons arrested, not the number of charges lodged. For example, a person may be arrested on several charges at one time; in this situation, the agency only scores one arrest under the most severe offense category as determined by the agency.

27

Burglary

Definition

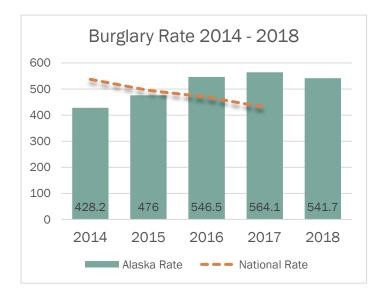
The Uniform Crime Reporting (UCR) Program defines burglary as the unlawful entry of a structure to commit a felony or theft. To classify an offense as a burglary, the use of force to gain entry need not have occurred. The UCR Program has three sub classifications for burglary: forcible entry, unlawful entry where no force is used, and attempted forcible entry. The UCR definition of "structure" includes, for example, an apartment, barn, house trailer or houseboat (when used as a permanent dwelling), office, stable, vessel (e.g., ship), or a warehouse. Tents, tent trailers, motor homes, house trailers, or other mobile units being used for recreational purposes are not considered structures.

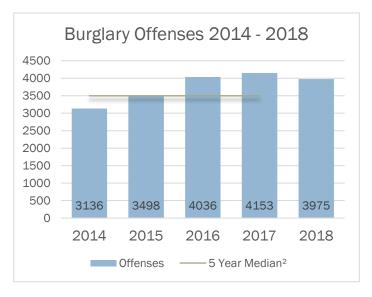
Summary

A total of 3,975 burglaries were reported in 2018. This represents 16.3% of all property crime, and 12.9% of all crime reported in the state of Alaska. The number of reported burglaries decreased 4.3%, and the rate of burglaries per 100,000 persons decreased 4.0% from 2017 to 2018. Of the reported burglaries, 60% were of residential structures, and 40% were of non-residential structures. In residential burglaries when the time of the offense was known, the majority (55%) occurred during the day. Arrest data shows that 82% of the persons arrested for burglary were male, and 84% were adults. The total property loss associated with burglary in 2018 was over \$10.5 million.

Year	Offenses	Alaska Rate	National Rate ¹	Index Change	Rate Change
2014	3136	428.2	537.2	8.1%	7.9%
2015	3498	476.0	494.7	11.5%	11.2%
2016	4036	546.5	468.9	15.4%	14.8%
2017	4153	564.1	430.4	2.9%	3.2%
2018	3975	541.7	n/a	-4.3%	-4.0%

The burglary rate decreased 4.0% from 2017 to 2018





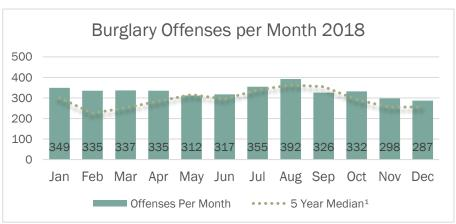
¹ FBI: UCR <u>Crime in the United State by Volume and Rate per 100,000 Inhabitants, 1998-2017.</u> National Rates for 2018 were not available at the time of publication.

² Five-year median calculated from <u>Crime in Alaska Uniform Crime Reports</u> 2013-2017

Burglary Offenses

Offenses by Month

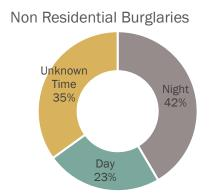
Since 2014, July has, on average, the highest number of burglary offenses of any month, averaging 359 burglaries per month. In 2018, August recorded the highest number of burglaries, with 392 reported burglaries.

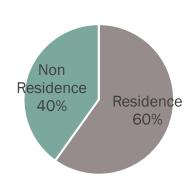


Burglary Locations

Non-Residential Burglaries 2018				
Night	663	\$ 942,918		
Day	375	\$ 458,704		
Unknown Time	558	\$ 2,105,743		

Residential Burglaries 2018					
Night	541	\$ 948,814			
Day	650	\$ 1,557,553			
Unknown Time	1188	\$ 4,559,265			

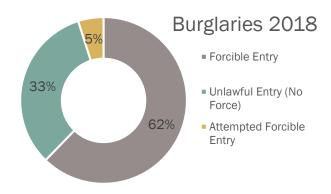






Burglary Entry Types

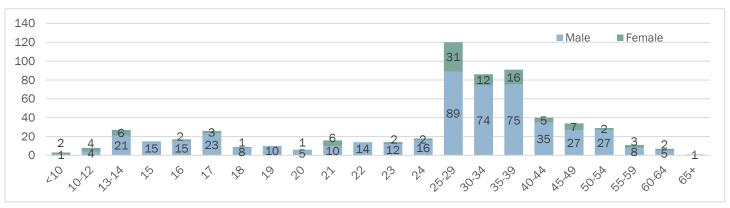
Year	Forcible Entry	Unlawful Entry (No Force)	Attempted Unlawful Entry
2014	1890	1066	180
2015	2107	1162	229
2016	2330	1434	272
2017	2704	1215	234
2018	2475	1304	196

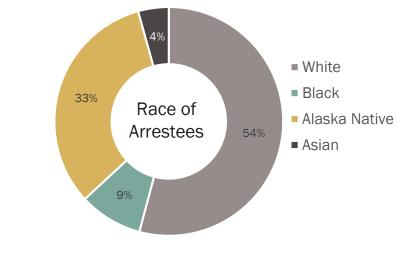


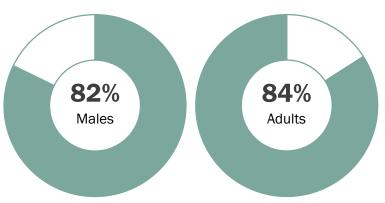
¹ Five-year median calculated from <u>Crime in Alaska Uniform Crime Reports</u> 2013-2017

Arrests for Burglary

Burglary Arrestees by Age, Sex, and Race¹







Age	Male	Female
<10	1	2
10-12	4	4
13-14	21	6
15	15	
16	15	2
17	23	3
18	8	1
19	10	
20	5	1
21	10	6
22	14	
23	12	2
24	16	2
25-29	89	31
30-34	74	12
35-39	75	16
40-44	35	5
45-49	27	7
50-54	27	2
55-59	8	3
60-64	5	2
65+	1	

¹ A note on arrests: The reporting agencies provide a record of the total number of persons arrested, cited, or summoned (served) for criminal acts in all Part I and Part II crimes. In addition, the agencies furnish basic data concerning the personal characteristics—age, sex, race, and ethnicity—of persons arrested in a particular month. The UCR program collects data on the number of persons arrested, not the number of charges lodged. For example, a person may be arrested on several charges at one time; in this situation, the agency only scores one arrest under the most severe offense category as determined by the agency.

30

Larceny

Definition

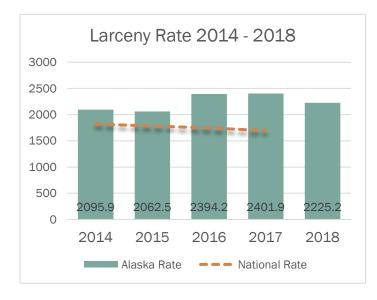
The Uniform Crime Reporting (UCR) Program defines larceny-theft as the unlawful taking, carrying, leading, or riding away of property from the possession or constructive possession of another. All thefts are included in this category with one exception: motor vehicle theft. Because of the high volume of motor vehicle thefts, this crime has its own offense category. Contributing agencies do not classify larceny offenses of embezzlement, fraud, counterfeiting, obtaining money by false pretenses, larceny by check, larceny by bailee, or check fraud. Each of these crimes falls within one of the Part II offense categories.

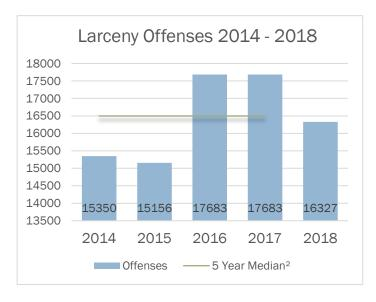
Summary

A total of 16,327 larcenies were reported in 2018. This represents 66.9% of all property crime, and 52.8% of all crime reported in the state of Alaska. The number of reported larcenies decreased 7.7%, and the rate of larcenies per 100,000 persons decreased 7.4% from 2017 to 2018. The most common larceny type was thefts from motor vehicles (28% of all larcenies), followed by shoplifting offenses (24% of all larcenies). Arrest data shows that 63% of the persons arrested for larceny were male, and 91% were adults. The total property loss associated with larceny in 2018 was nearly \$16.4 million, up from \$15.3 million in 2017.

Ye	ar	Offenses	Alaska Rate	National Rate ¹	Index Change	Rate Change
20	14	15,350	2,095.9	1,821.5	-7.0%	-7.2%
20	15	15,156	2,062.5	1,783.6	-1.3%	-1.6%
20	16	17,683	2,394.2	1,745.4	16.7%	16.1%
20	17	17,683	2,401.9	1,694.4	0.0%	0.3%
20	18	16,327	2,225.2	n/a	-7.7%	-7.4%

The larceny rate decreased 7.4% from 2017 to 2018





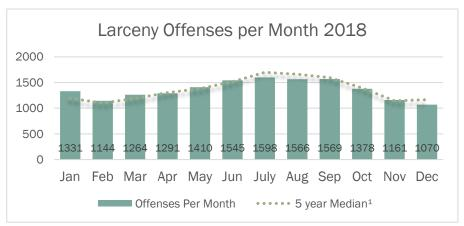
¹ FBI: UCR <u>Crime in the United State by Volume and Rate per 100,000 Inhabitants, 1998-2017.</u> National Rates for 2018 were not available at the time of publication.

² Five-year median calculated from Crime in Alaska Uniform Crime Reports 2013-2017.

Larceny Offenses

Offenses by Month

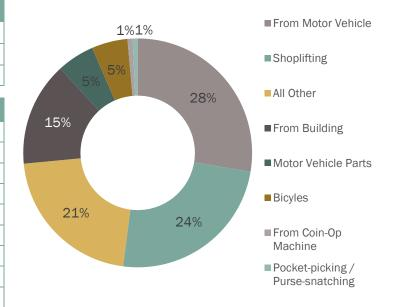
Since 2014, July has, on average, the highest number of larceny offenses of any month, averaging 1,666 larcenies per month. In 2018, July again recorded the highest number of larcenies, with 1598 reported larcenies.

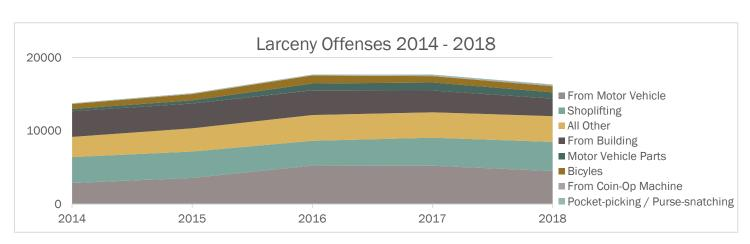


Larceny Types & Property Loss

Larceny Offenses 2018 by Value					
\$200 & Ov	er	7393	\$ 15,943,599		
\$50 - \$199		3306	\$ 339,018		
Under \$50		5628	\$ 114,407		

Larceny Offenses 2018 by Type						
From Motor Vehicle	4512	\$ 4,322,784				
Shoplifting	3984	\$ 3,384,902				
All Other	3503	\$ 4,882,807				
From Building	2399	\$ 2,730,549				
Motor Vehicle Parts	865	\$ 519,671				
Bicycles	830	\$ 492,052				
From Coin-Op Machine	120	\$ 16,594				
Pocket-picking	83	\$ 29,573				
Purse-snatching	31	\$ 47,665				

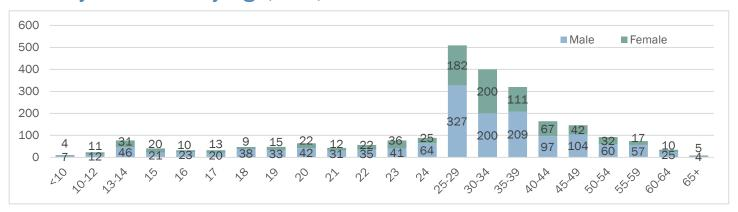


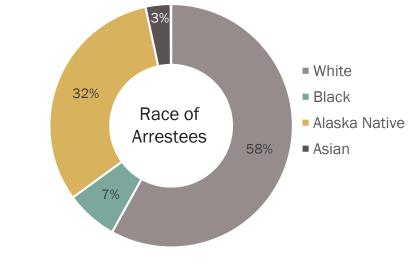


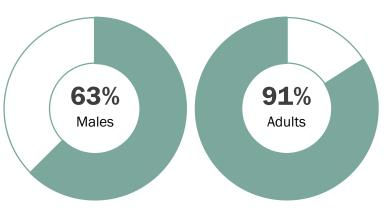
¹ Five-year median calculated from <u>Crime in Alaska Uniform Crime Reports</u> 2013-2017

Arrests for Larceny

Larceny Arrestees by Age, Sex, and Race¹







Age	Male	Female
<10	7	4
10-12	12	11
13-14	46	31
15	21	20
16	23	10
17	20	13
18	38	9
19	33	15
20	42	22
21	31	12
22	35	22
23	41	36
24	64	25
25-29	327	182
30-34	200	200
35-39	209	111
40-44	97	67
45-49	104	42
50-54	60	32
55-59	57	17
60-64	25	10
65+	4	5

¹ A note on arrests: The reporting agencies provide a record of the total number of persons arrested, cited, or summoned (served) for criminal acts in all Part I and Part II crimes. In addition, the agencies furnish basic data concerning the personal characteristics—age, sex, race, and ethnicity—of persons arrested in a particular month. The UCR program collects data on the number of persons arrested, not the number of charges lodged. For example, a person may be arrested on several charges at one time; in this situation, the agency only scores one arrest under the most severe offense category as determined by the agency.

33

Motor Vehicle Theft

Definition

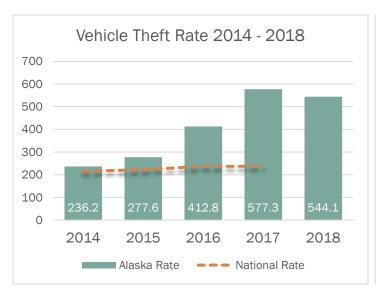
The Uniform Crime Reporting (UCR) Program defines motor vehicle theft as the theft or attempted theft of a motor vehicle; a motor vehicle is a self-propelled vehicle which runs on land surfaces and not on rails. Examples of motor vehicles include sport utility vehicles, automobiles, trucks, buses, motorcycles, motor scooters, all-terrain vehicles, and snowmobiles. Motor vehicle theft does not include farm equipment, bulldozers, airplanes, construction equipment or water craft such as motorboats, sailboats, houseboats, or jet skis. The taking of a motor vehicle for temporary use by persons having lawful access is excluded from this definition.

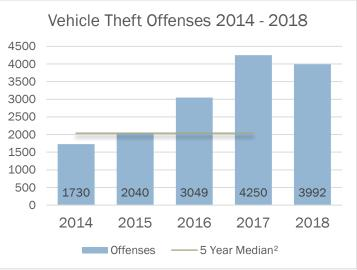
Summary

A total of 3,992 motor vehicle thefts were reported in 2018. This represents 16.3% of all property crime, and 12.9% of all crime reported in the state of Alaska. The number of reported vehicle thefts decreased 6.1%, and the rate of vehicle thefts per 100,000 persons decreased 5.8% from 2017 to 2018. Arrest data shows that 72% of the persons arrested for vehicle theft were male, and 86% were adults. The total property loss associated with motor vehicle theft in 2018 was \$27.0 million, down from \$34.1 million in 2017. National vehicle theft rates for 2018 have not yet been released by the FBI, but in 2017 the Alaska rate was over 83% higher than the national rate.

Year	Offenses	Alaska Rate	National Rate ¹	Index Change	Rate Change
2014	1730	236.2	215.4	2.6%	2.4%
2015	2040	277.6	222.2	17.9%	17.5%
2016	3049	412.8	237.3	49.5%	48.7%
2017	4250	577.3	237.4	39.4%	39.8%
2018	3992	544.1	n/a	-6.1%	-5.8%

The vehicle theft rate decreased 5.8% from 2017 to 2018





¹ FBI: UCR <u>Crime in the United State by Volume and Rate per 100,000 Inhabitants, 1998-2017.</u> National Rates for 2018 were not available at the time of publication.

² Five-year median calculated from Crime in Alaska Uniform Crime Reports 2013-2017.

Motor Vehicle Theft Offenses

Offenses by Month

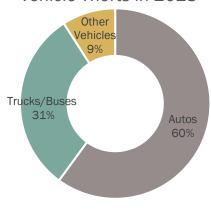
Since 2014, July has, on average, the highest number of vehicle theft offenses of any month, averaging 283 vehicle thefts per month. In 2018, January recorded the highest number of motor vehicle thefts in five years, with 495 reported thefts.



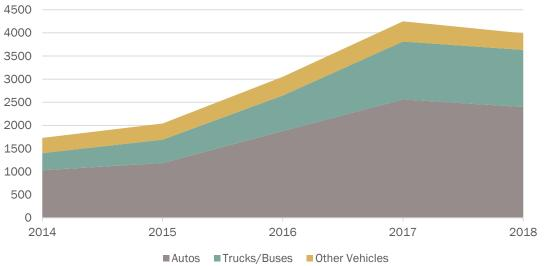
Motor Vehicle Theft Offenses by Vehicle Type

Year	Autos	Trucks/Buses	Other Vehicles
2014	1030	370	330
2015	1184	505	351
2016	1876	769	404
2017	2560	1253	437
2018	2397	1233	362





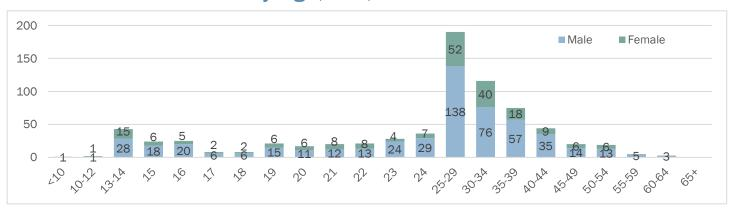
Vehicle Thefts by Type 2014 - 2018

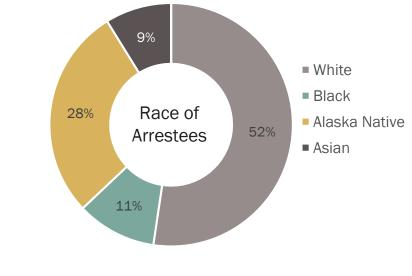


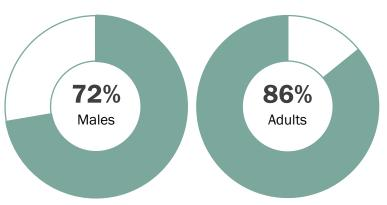
¹ Five-year median calculated from Crime in Alaska Uniform Crime Reports 2013-2017

Arrests for Motor Vehicle Theft

Vehicle Theft Arrestees by Age, Sex, and Race¹







Age	Male	Female
<10	1	
10-12	1	1
13-14	28	15
15	18	6
16	20	5
17	6	2
18	6	2
19	15	6
20	11	6
21	12	8
22	13	8
23	24	4
24	29	7
25-29	138	52
30-34	76	40
35-39	57	18
40-44	35	9
45-49	14	6
50-54	13	6
55-59	5	
60-64	3	
65+		

¹ A note on arrests: The reporting agencies provide a record of the total number of persons arrested, cited, or summoned (served) for criminal acts in all Part I and Part II crimes. In addition, the agencies furnish basic data concerning the personal characteristics—age, sex, race, and ethnicity—of persons arrested in a particular month. The UCR program collects data on the number of persons arrested, not the number of charges lodged. For example, a person may be arrested on several charges at one time; in this situation, the agency only scores one arrest under the most severe offense category as determined by the agency.

36

Arson

Definition

Any willful or malicious burning or attempt to burn, with or without intent to defraud, a dwelling house, public building, motor vehicle or aircraft, personal property of another, etc. Contributing agencies report as arson only fires determined through investigation to have been willfully or maliciously set. Attempts to burn are included in this offense, but fires of suspicious or unknown origins are not. Agencies classify one offense for each distinct arson operation originating within the reporting jurisdiction. If arson is perpetrated in one locale and spreads to another, the jurisdiction in which the fire originated reports it.

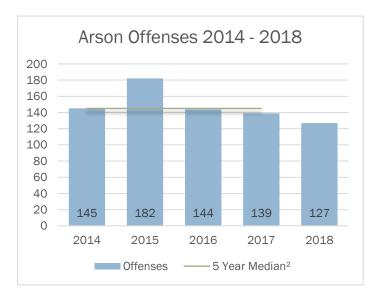
Summary

A total of 127 arsons were reported in 2018. This represents 0.5% of all property crime, and 0.4% of all crime reported in the state of Alaska. The number of reported arsons decreased 8.6% to the lowest number of arsons in five years, and the rate of arsons per 100,000 persons decreased 8.3% from 2017 to 2018. The majority (58%) of arsons were of structures. Arrest data shows that 67% of the persons arrested for arson were male, and 49% were adults; arson is the only offense in 2018 in which more juveniles were arrested than adults. The total property loss associated with arson in 2018 was \$3.6 million.

Year	Offenses	Alaska Rate	National Rate ¹	Index Change	Rate Change
2014	145	19.8	14.2	-13.2%	-13.4%
2015	182	24.8	14.3	25.5%	25.1%
2016	144	19.5	14.2	-20.9%	-21.3%
2017	139	18.9	13.2	-3.5%	-3.2%
2018	127	17.3	n/a	-8.6%	-8.3%

The arson rate decreased 8.3% from 2017 to 2018





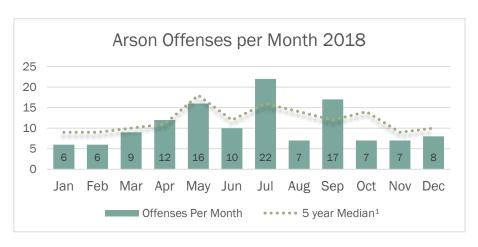
¹ FBI: Crime in the United States, Arson Rate by Population Group, 2017. National Rates for 2018 were not available at the time of publication.

² Five-year median calculated from <u>Crime in Alaska Uniform Crime Reports</u> 2013-2017.

Arson Offenses

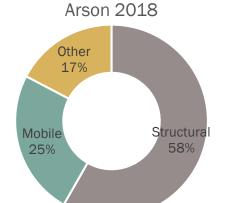
Offenses by Month

Since 2014, May and July have, on average, the highest number of arson offenses of any month, averaging 16 arsons per month. In 2018, July recorded the highest number of arsons for the year, with 22 reported arson offenses.

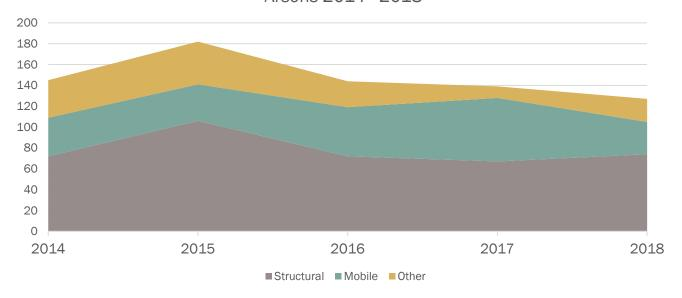


Arson by Property Type

Year	Structural Property	Mobile Property	Other Property Type
2014	72	37	36
2015	106	35	41
2016	72	47	25
2017	67	61	11
2018	74	31	22



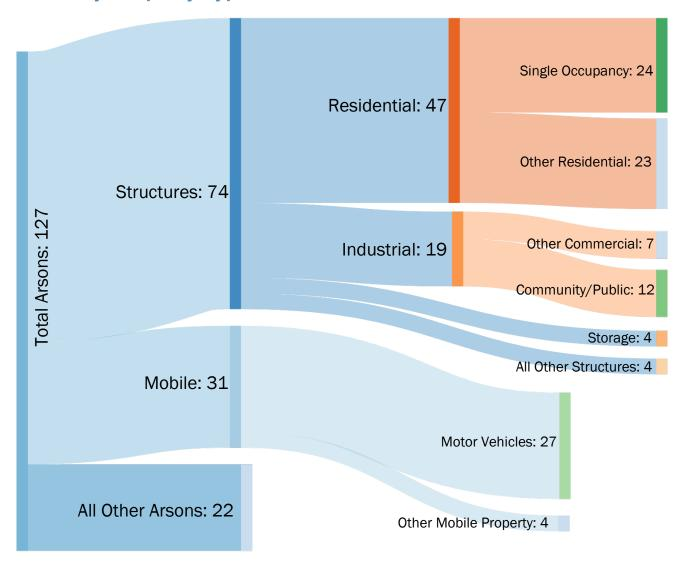
Arsons 2014 - 2018



¹ Five-year median calculated from <u>Crime in Alaska Uniform Crime Reports</u> 2013-2017

Crime in Alaska 2018

Arson by Property Type

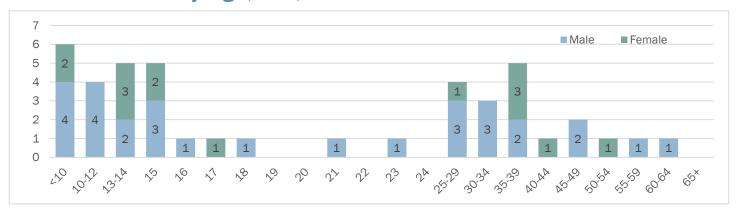


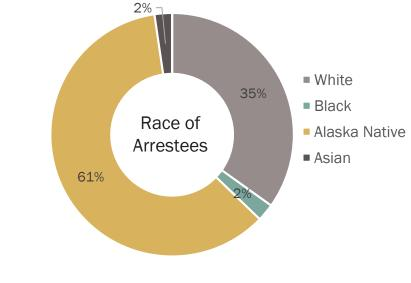
Arsons of Structures	Offenses	Property Loss
Single Occupancy	24	\$ 121,596
Other Residential	23	\$ 890,753
Storage	4	\$ 145,104
Other Commercial	7	\$ 1,758,103
Community/Public	12	\$ 142,650
All Other Structure	4	\$ 4,950

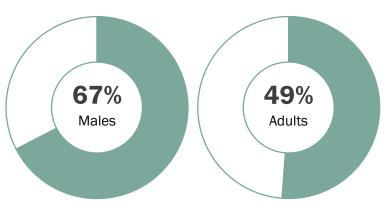
Arsons of Mobile Property	Offenses	Property Loss
Motor Vehicles	27	\$ 139,973
Other Mobile Property	4	\$ 10,051
All Other Arsons	22	\$ 430,074

Arrests for Arson

Arson Arrestees by Age, Sex, and Race¹







Age	Male	Female
<10	4	2
10-12	4	
13-14	2	3
15	3	2
16	1	
17		1
18	1	
19		
20		
21	1	
22		
23	1	
24		
25-29	3	1
30-34	3	
35-39	2	3
40-44		1
45-49	2	
50-54		1
55-59	1	
60-64	1	
65+		

¹ A note on arrests: The reporting agencies provide a record of the total number of persons arrested, cited, or summoned (served) for criminal acts in all Part I and Part II crimes. In addition, the agencies furnish basic data concerning the personal characteristics—age, sex, race, and ethnicity—of persons arrested in a particular month. The UCR program collects data on the number of persons arrested, not the number of charges lodged. For example, a person may be arrested on several charges at one time; in this situation, the agency only scores one arrest under the most severe offense category as determined by the agency.

40

RETURN A - MONTHLY RETURN OF OFFENSES KNOWN TO POLICE

(1)	(2)	(3)	(4)	(5)	(6)
Classification of Offense	Offenses Reported	Unfounded Offenses	Actual Offenses	Offenses Cleared	Juveniles Only
CRIMINAL HOMICIDE					
MURDER/NONNEG MANSLAUGHTER	56	9	47	36	2
MANSLAUGHTER BY NEGLIGENCE	8		8	6	
TOTAL	64	9	55	42	2
RAPE					
RAPE	1154	54	1100	252	51
ATTEMPTS TO COMMIT RAPE	96	8	88	23	7
TOTAL	1250	62	1188	275	58
ROBBERY					
FIREARM	246	4	242	57	3
KNIFE/CUTTING INSTRUMENT	100	1	99	61	
OTHER DANGEROUS WEAPON	127		127	58	2
STRONG-ARM (HANDS, FISTS)	436	8	428	199	9
TOTAL	909	13	896	375	14
ASSAULT					
FIREARM	941	6	935	536	36
KNIFE OR CUTTING INSTRUMENT	779	16	763	559	39
OTHER DANGEROUS WEAPON	1429	18	1411	917	65
HANDS, FIST, FEET, AGGRAVATED	1276	8	1268	860	35
OTHER ASSAULTS - SIMPLE	9997	282	9715	6056	496
TOTAL	14422	330	14092	8928	671
BURGLARY					
FORCIBLE ENTRY	2488	13	2475	371	32
UNLAWFUL ENTRY - NO FORCE	1329	25	1304	274	12
ATTEMPTED FORCIBLE ENTRY	203	7	196	26	1
TOTAL	4020	45	3975	671	45
LARCENY-THEFT					
THEFT (EX MOTOR VEHICLE)	16604	277	16327	2666	164
TOTAL	16604	277	16327	2666	164
MOTOR VEHICLE THEFT					
AUTOS	2479	82	2397	480	32
TRUCKS AND BUSES	1252	19	1233	204	11
OTHER VEHICLES	368	6	362	55	18
TOTAL	4099	107	3992	739	61
GRAND TOTAL	41368	843	40525	13696	1015

PROPERTY STOLEN BY CLASSIFICATION

CLASSIFICATION OF OFFENSES	NUMBER ACTUAL OFFENSES	VALUE OF PROPERTY STOLEN
MURDER/NONNEG MANSLAUGHTER	47	\$ 400
RAPE	1188	\$ 20,682
ROBBERY		
HIGHWAY (STREET, ALLEYS, ETC.)	315	\$ 300,109
COMMERCIAL HOUSE	177	\$ 35,984
GAS OR SERVICE STATION	36	\$ 3,328
CONVENIENCE STORE	31	\$ 3,051
RESIDENCE	138	\$ 119,674
BANK	15	\$ 12,884
MISCELLANEOUS	184	\$ 98,696
TOTAL ROBBERY	896	\$ 573,726
BURGLARY		
RESIDENCE (DWELLING)		
NIGHT (6PM-6AM)	541	\$ 948,814
DAY (6AM-6PM)	650	\$ 1,557,553
UNKNOWN	1188	\$ 4,559,265
NON-RESIDENCE (STORE ETC.)		
NIGHT (6PM-6AM)	663	\$ 942,918
DAY (6AM-6PM)	375	\$ 458,704
UNKNOWN	558	\$ 2,105,743
TOTAL BURGLARY	3975	\$ 10,572,997
LARCENY-THEFT		
\$200 AND OVER	7393	\$ 15,943,599
\$50 TO \$200	3306	\$ 339,018
UNDER \$50	5628	\$ 114,407
TOTAL	16327	\$ 16,397,024
6X. NATURE OF LARCENIES UNDER ITEM 6		
POCKET-PICKING	83	\$ 29,573
PURSE-SNATCHING	31	\$ 18,092
SHOPLIFTING	3984	\$ 3,384,902
FROM MOTOR VEHICLE	4512	\$ 4,322,784
MOTOR VEHICLE PARTS & ACCESSORIES	865	\$ 519,671
BICYCLES	830	\$ 492,052
FROM BUILDING(EX C&H)	2399	\$ 2,730,549
FROM COIN-OP MACHINES	120	\$ 16,594
ALL OTHER	3503	\$ 4,882,807
TOTAL LARCENY	16327	\$ 16,397,024
MOTOR VEHICLE THEFT	3992	\$ 27,041,152
STOLEN & RECOVERED LOCALLY	3554	\$ 974,943
STOLEN LOCALLY & RECOVERED OTHER	260	\$ 172,773
TOTAL STOLEN OTHER & RECOVERED LOCAL	3814	\$ 1,147,716
STOLEN IN OTHER JURIS & RECOVERED LOCALLY	175	\$ 2,550
TOTAL MOTOR VEHICLE THEFT	3992	\$ 27,041,152
GRAND TOTAL	26426	\$ 54,605,981

PROPERTY BY TYPE AND VALUE

Type of Property	Monetary Value of Property	Stolen in Your Jurisdiction
(1)	STOLEN (2)	RECOVERED (3)
CURRENCY, NOTES, ETC.	\$ 2,178,725	\$ 93,992
JEWELRY & PRECIOUS METALS	\$ 2,397,037	\$ 95,753
CLOTHING AND FURS	\$ 1,544,976	\$ 125,600
LOCALLY STOLEN MOTOR VEHICLE	\$ 28,338,855	\$ 25,562,578
OFFICE EQUIPMENT	\$ 1,302,693	\$ 97,576
TV, RADIOS, CAMERAS, ETC.	\$ 974,626	\$ 90,221
FIREARMS	\$ 1,112,018	\$ 204,759
HOUSEHOLD GOODS	\$ 921,954	\$ 28,605
CONSUMABLE GOODS	\$ 3,249,104	\$ 567,018
LIVESTOCK	\$ 3,915	\$ 450
MISCELLANEOUS	\$ 12,582,078	\$ 2,727,219
GRAND TOTAL	\$ 54,605,981	\$ 29,593,771

AGENCY: STATEWIDE Annual-2018

LAW ENFORCEMENT OFFICERS KILLED OR ASSAULTED

		Type of Weapon		Type of Assignment									
	Total		Knife or other	Other	Hands, fists,	Two-	One-o veh	fficer icle	Detect special		Otl	ner	Officer
	assaults by weapon	Firearm	cutting instru- ment	danger -ous weapon	feet, etc.	officer vehicle	Alone	Asst	Alone	Ast	Alone	Asst	assaults cleared
Type of activity	Α	В	С	D	Е	F	G	Н	1	J	K	L	М
Responding to disturbance calls (family quarrels, person with firearm, etc.	284	18	10	19	237	5	72	201				6	281
2. Burglaries in progress or pursuing burglary suspects	5			3	2			5					5
3. Robberies in progress or pursuing robbery suspects	5			4	1			5					5
4. Attempting other arrests	164	10	5	17	132	6	26	131	1				160
5. Civil disorder (riot, mass disobedience, etc.)	1				1			1					1
6. Handling, transporting, custody of prisoners	92		2	2	88	1	8	81			1	1	91
7. Investigating suspicious persons or circumstances	46		1	15	30		13	32			1		45
8. Ambush – no warning	1				1	1							
9. Mentally deranged	26		1	1	24	2	3	20	1				25
10. Traffic pursuits and stops	76			49	27		17	57		2			72
11. All other	39	2	3	4	30	5	17	17					36
12. TOTAL (1-11)	739	30	22	114	573	20	156	550	2	2	2	7	721
13. Number with person injury	137		1	14	122								
14. Number without personal injury	602	30	21	100	451								

15. Time of assaults	12 AM	2 AM	4 AM	6 AM	8 AM	10 AM	NOON	2 PM	4 PM	6 PM	8 PM	10 PM	UNK
	96	89	49	31	27	37	49	73	79	53	78	78	

											18 Ye	ars of	age a	ind ov	er									
					<u> </u>					_	GE				•		•					RACE		
CLASSIFICATIONS OF OFFENSES	UCR	SE X	18	19	20	21	22	23	24	25 29	30 34	35 39	40 44	45 49	50 54	55 59	60 64	65 OV	тот	WHT	BLK	IND	ASN	PAC
MURDER/NONNEG MANSLAUGHTER	01A	М	2	2		2	2			4	5	7	3	1					28	15	5	14		
		F						2				3					1		6					
MANSLAUGHTER BY NEGLIGENCE	01B	М					1			1	1	1							4	2	1	1		
		F																						
RAPE	02	М	2	2		5	2	6	4	18	18	10	12	6	12	6	6	2	111	36	7	69	2	
		F										1		1	1				3					
ROBBERY	03	М	8	12	8	12	7	6	15	72	53	32	15	17	13	2	4		276	146	51	126	22	1
		F	1	2		6	2	3	3	17	14	13	3	4	2				70					
AGGRAVATED ASSAULT	04	М	22	44	38	49	56	36	49	314	262	223	139	113	90	62	36	18	1551	734	172	980	98	2
		F	13	6	12	16	12	9	11	105	75	53	42	29	20	20	5	7	435					
BURGLARY	05	М	8	10	5	10	14	12	16	89	74	75	35	27	27	8	5	1	416	288	41	151	26	
		F	1		1	6		2	2	31	12	16	5	7	2	3	2		90					
LARCENY	06	М	38	33	42	31	35	41	64	327	200	209	97	104	60	57	25	4	1367	1284	143	682	64	1
		F	9	15	22	12	22	36	25	182	200	111	67	42	32	17	10	5	807					
MOTOR VEHICLE THEFT	07	М	6	15	11	12	13	24	29	138	76	57	35	14	13	5	3		451	333	63	168	59	
		F	2	6	6	8	8	4	7	52	40	18	9	6	6				172					
OTHER ASSAULTS	08	М	35	63	87	92	87	117	113	615	545	473	272	216	185	136	68	34	3138	1648	288	2498	124	11
		F	36	45	61	51	48	46	68	293	245	189	112	91	62	53	24	7	1431					
ARSON	09	М	1			1		1		3	3	2		2		1	1		15	10	1	10		
		F								1		3	1		1				6					
FORGERY	10	М	1	2	1	1	3	3	3	19	16	15	5	13	5	1		1	89	84	21	34	10	
		F			2	2	2	1	5	12	13	11	7	1	3			1	60					
FRAUD	11	М	1	2		1	1	4	8	17	17	18	18	10	6	8	3	3	117	116	22	51	6	
		F	1	1	2	2	2	1	5	15	16	14	8	8	2	1			78					
EMBEZZLEMENT	12	М	4	4	1	1				4		5	2		1				22	26	8	7	7	
		F	1	1	1	2		2		7	1	8	2			1			26					
STOLEN PROPERTY	13	М		2	4	4	2	3	3	15	20	15	7	3	3				81	63	13	33	7	
		F	2		3		1	2	2	7	8	6	1	2	1				35					
VANDALISM	14	М	18	25	15	29	18	32	36	162	111	90	46	40	22	21	11	3	679	442	78	417	57	
		F	7	10	12	11	7	10	17	84	57	35	26	13	14	6	3	3	315					
WEAPONS	15	М	9	10	8	15	12	15	17	72	55	42	19	19	20	6	7	4	330	234	36	74	24	1
		F		2	1		2	3	3	9	9	8	1					1	39					
PROSTITUTION	16	М								1				1					2	1		1		
		F																						
PROSTITUTION	16a	М																						
		F																						

											18 Ye	ears of	age a	and ov	er									
										_	GE											RACE		
CLASSIFICATIONS OF OFFENSES	UCR	SE X	18	19	20	21	22	23	24	25 29	30 34	35 39	40 44	45 49	50 54	55 59	60 64	65 OV	тот	WHT	BLK	IND	ASN	PAC
ASSISTING OR PROMOTING PROSTITUTION	16b	М																						
		F																						
PURCHASING PROSTITUTION	16c	М								1				1					2	1		1		
		F																						
SEX OFFENSES	17	М	2	1		4	2	3	7	23	39	35	19	21	24	20	10	11	221	65	23	137	4	
		F									2		2	1	1	2			8					
DRUG/SALE/MAN	180	М	5	1	5		1	4	7	17	31	17	10	9	5	5	1		118	114	15	30	6	
		F	1	1	1	1	3	1	2	8	15	7	2	2		1	2		47					
NARCOTICS	180a	М			2			3	2	7	18	7	3	7		5	1		55	46	13	13	3	
		F	1		1		1			2	7	4	1			1	2		20					
MARIJUANA	180b	М	3	1	3			1		1	2	2							13	14		5	3	
		F						1		4	3		1						9					
SYNTHETIC NARC	180c	М	2						5	4	5	5		1	2				24	26	2	4		
		F		1			2			2	1	1		1					8					
OTHER/NON-NARC	180d	М					1			5	6	3	7	1	3				26	28		8		
		F				1			2		4	2		1					10					
DRUG/POSSESSION	185	М	29	30	11	8	11	11	21	94	116	52	40	27	32	20	9	5	516	451	45	162	38	2
		F	11	11	7	3	2	10	4	42	33	24	16	9	6	2		2	182					
NARCOTICS	185e	М		1	2	3	1	3	5	30	50	15	15	5	7	8		1	146	146	9	39	7	
		F	2		1		1	5	1	21	13	4	4	1	1	1			55					
MARIJUANA	185f	М	25	22	7		1	3	2	8	11	9	2	6	6	5	5	3	115	84	7	50	7	1
		F	6	8	4			1	1	1	3	3	1	1	2	1		2	34					
SYNTHETIC NARC	185g	М	3	1	1	2	5		6	15	14	8	12	5	10	1	1		84	82	7	25	2	1
		F	1	1		1	1	1		6	9	5	5	2	1				33					
OTHER/NON-NARC	185h	М	1	6	1	3	4	5	8	41	41	20	11	11	9	6	3	1	171	139	22	48	22	
		F	2	2	2	2		3	2	14	8	12	6	5	2				60					
GAMBLING	19	М																						
		F																						
BOOKMAKING	19a	М																						
		F																						
NUMBERS	19b	М																						
		F																						
OTHER GAMBLING	19c	М																						
		F																						
FAMILY/CHILD	20	M		1		1	1	3	1	9	14	13	7	4	4	1	2		61	42	6	114	9	
		F				2	2	1	6	31	24	14	11	8	6	2	2	1	110	_				
	1	<u> </u>	<u> </u>	<u> </u>		L	L ²	_ '	L	L	24	14	L''			L		_ '_	110					

													- J	and ov										
										Α	GE											RACE		
CLASSIFICATIONS OF OFFENSES	UCR	SE X	18	19	20	21	22	23	24	25 29	30 34	35 39	40 44	45 49	50 54	55 59	60 64	65 OV	тот	WHT	BLK	IND	ASN	PAC
DRIVING INFLUENCE	21	М	33	20	46	88	68	75	77	431	348	252	190	161	138	141	75	49	2192	1966	183	827	132	5
		F	17	18	13	21	33	36	38	185	155	112	93	65	54	55	13	13	921					
LIQUOR LAWS	22	М	15	24	20	5	9	5	12	37	43	45	33	36	28	39	17	8	376	140	9	366	6	6
		F	16	19	13	2	2	2		17	10	16	14	13	11	8	4	4	151					
DRUNKENNESS	23	М		1	4		1	2		5	5	8	6	1	2		1		36	14	2	30		
		F						1	1		3	1	1			2	1		10					
DISORDERLY CONDUCT	24	М	5	7	12	11	12	16	21	107	108	56	49	50	31	31	27	4	547	209	38	569	16	1
		F	7	10	6	9	11	9	6	56	61	43	27	17	8	11	4	1	286					
VAGRANCY	25	М	1							1	1	2	1	2	4	1	1	2	16	6	2	8	1	
		F												1					1					
ALL OTHER	26	М	88	126	172	186	155	239	241	141 8	143 8	113 3	720	563	499	462	302	198	7940	5713	770	3926	455	24
		F	21	39	73	63	69	93	125	682	648	433	233	183	141	73	38	34	2948					
SUSPICION	27	М																						
		F																						
HUMAN TRAFFICKING/COMMERCI																								
AL SEX ACTS	30	М																						
		F																						
HUMAN TRAFFICKING/INVOLUNTA RY SERVITUDE	31	М																						
		F																						
TOTAL BY SEX		М	333	437	490	568	513	658	744	401 3	359 9	288 7	178 0	146 0	122	103	614	347	20700	14182	2043	11485	1173	54
TOTAL DI OLA										183	164	113								14102	2043	11-103	11/3	54
		F	146	186	236	217	228	274	330	6	1	9	683	503	373	257	109	79	8237					
GRAND TOTAL			470	600	726	705	744	932	107 4	584 9	524 0	402 6	246 3	196 3	159 7	129 0	723	426	20027	14400	20.42	11485	1172	54
GRAND IOTAL			4/9	023	120	700	741	332		_ y	U	٥	<u> </u>	<u> </u>	′		123	420	2093/	14102	2043	11400	11/3	34

	under	under 18 Years of age												
		JCR SEX 10 10-12 13-14 15 16										RACE		
CLASSIFICATIONS OF OFFENSES	UCR	SEX	Under 10	10-12	13-14	15	16	17	тот	WHT	BLK	IND	ASN	PAC
MURDER/NONNEG MANSLAUGHTER	01A	М				1	1	2	4	1	2	1		
		F												
MANSLAUGHTER BY NEGLIGENCE	01B	М												
		F												
RAPE	02	М	1	2	13	7	3	8	34	19	2	13	1	
		F		1					1					
ROBBERY	03	М		1	2	5	2	7	17	6	10	4	1	
		F			1	1		2	4					
AGGRAVATED ASSAULT	04	М	3	13	26	21	20	25	108	49	21	62	13	
		F		8	8	10	5	7	38					
BURGLARY	05	М	1	4	21	15	15	23	79	38	13	45		
		F	2	4	6		2	3	17					
LARCENY	06	М	7	12	46	21	23	20	129	105	22	75	16	
		F	4	11	31	20	10	13	89					
MOTOR VEHICLE THEFT	07	М	1	1	28	18	20	6	74	47	14	37	5	
		F		1	15	6	5	2	29	''		0.	ŭ	
OTHER ASSAULTS	08	М	3	27	50	44	35	61	220	158	41	160	14	1
- TIEK/NOO/NOE/O		F		8	42	43	30	31	154	100	71	100	17	
ARSON	09	М	4	4	2	3	1	31	14	5		16	1	
ARGON	09	F	2	7	3	2	<u>'</u>	1	8			10	'	
FORGERY	10	М	2		2	2		1	5	4		1		
IONGENT		F			2	2		'	3	"		, '		
FRAUD	11	М				1	1	2	4	3	2		1	
INAUD	''	F				1	1	2	2	,	2		'	
EMBEZZLEMENT	12	М				1	'	1	1	5				1
ENBLEZEENENT	12	F						5	5					'
STOLEN PROPERTY	13	М				1	1	1	3	2	2			
STOLEN PROPERTY	13						'	'			2			
VANIDALISM	44	F	2	7	26	1	1.4	10	1	40	14	46	4	
VANDALISM	14	М	3	7	26	18	14	16	84	48	11	46	4	
WEADONS		F		1	6	6	6	6	25				,	
WEAPONS	15	M		4	1	6	1	5	17	8	3	6	1	
		F			1				1					
PROSTITUTION	16	M _												
		F												
PROSTITUTION	16a	М												
		F												

	unaci	10 1001	rs of age	-										
		AGE Under 10 10-12 13-14 15 16										RACE		
CLASSIFICATIONS OF OFFENSES	UCR	SEX	Under 10	10-12	13-14	15	16	17	тот	WHT	BLK	IND	ASN	PAC
ASSISTING OR PROMOTING PROSTITUTION	16b	М												
		F												
PURCHASING PROSTITUTION	16c	М												
		F												
SEX OFFENSES	17	М	2	1	9	8	6	7	33	13	1	19	1	
		F			1				1					
DRUG/SALE/MAN	180	М			3	1	4	2	10	11	1	1		
		F		2				1	3					
NARCOTICS	180a	М			1	1			2	2				
		F												
MARIJUANA	180b	M			1		3	2	6	7	1	1		
		F		2				1	3					
SYNTHETIC NARC	180c	M			1			·	1	1				
	1.000	F			·				·					
OTHER/NON-NARC	180d	М					1		1	1				
OTTENNON-NARC	1800	F					'		'					
DRILC/DOSSESSION	105				20	26	25	25	111	442	10	22	10	0
DRUG/POSSESSION	185	M		6	22	26	35	25	114	113	10	32	13	2
	<u> </u>	F		9	21	13	7	6	56					
NARCOTICS	185e	M		1	3		4		8	12		2		
		F			2	2	1	1	6					
MARIJUANA	185f	M		5	14	24	29	23	95	84	9	27	13	2
		F		7	16	8	4	5	40					
SYNTHETIC NARC	185g				1			1	2	2				
		F												
OTHER/NON-NARC	185h				4	2	2	1	9	15	1	3		
		F		2	3	3	2		10					
GAMBLING	19	M												
		F												
BOOKMAKING	19a	М												
	_	F												
NUMBERS	19b	М												
		F												
OTHER GAMBLING	19c	М												
		F												
FAMILY/CHILD	20	М					1	1	2	3				
		F			1				1					

		TO TOU	Ü		AC	3E						RACE		
CLASSIFICATIONS OF OFFENSES	UCR	SEX	Under 10	10-12	13-14	15	16	17	тот	WHT	BLK	IND	ASN	PAC
DRIVING INFLUENCE	21	М			1	2	6	19	28	24	2	9		
		F			1		1	5	7					
LIQUOR LAWS	22	М				5	11	9	25	30	2	27	6	
		F			4	9	13	14	40					
DRUNKENNESS	23	М										1		
		F			1				1					
DISORDERLY CONDUCT	24	М			2	5		1	8	5	2	3		
		F				1		1	2					
VAGRANCY	25	М												
		F												
ALL OTHER	26	М	1	5	23	27	30	50	136	100	28	43	13	
		F		1	8	13	5	21	48					
SUSPICION	27	М												
		F												
CURFEW	28	М				1	1	1	3	2		3		
		F			1		1		2					
RUN-AWAYS	29	М								1				
		F			1				1					
HUMAN TRAFFICKING/COMMERCIAL SEX ACTS	30	М												
		F												
HUMAN TRAFFICKING/INVOLUNTARY SERVITUDE	31	М												
		F												
TOTAL BY SEX		М	26	87	277	238	231	293	1152	800	189	604	90	4
		F	8	46	152	126	86	118	536					
GRAND TOTAL			34	133	429	364	317	411	1688	800	189	604	90	4

MONTHLY RETURN OF ARSON OFFENSES KNOWN TO LAW ENFORCEMENT

1	2	3	4	5	6	7	8
PROPERTY CLASSIFICATION	Offenses Reported or Known to Police (Include Unfounded and attempts)	Unfounded, i.e. False or Baseless Complaints	Number of Actual Offenses (Column 2 Minus Column 3) (Include Attempts)	Total Offenses Cleared by Arrest or Exceptional Means (Include Column 6)	Number of Clearances Involving Only Persons Under 18 Years of Age	Offenses Where Structures Uninhabited, Abandoned, or not Normally in Use	Estimated Value of Property Damage
STRUCTURAL							
A. Single Occupancy Residential: Houses, Townhouses, Duplexes, etc.	24		24	16	1	3	\$121,596
B. Other Residential: Apartments, Tenements, Flats, Hotels, Motels, Inns, Dormitories, Boarding Houses, etc.	23		23	9		1	\$890,753
C. Storage: Barns, Garages, Warehouses, etc.	4		4	1	1	1	\$145,104
D. Industrial/Manufacturing:							
E. Other Commercial: Stores, Restaurants, Offices, etc.	7		7	1		2	\$1,758,103
F. Community/Public: Churches, Jails, Schools, Colleges, Hosptials, etc.	12		12	9	6	3	\$142,650
G. All Other Structure: Out Buildings, Monuments, Buildings Under Constructions, etc.	4		4	2		2	\$4,950
TOTAL STRUCTURAL	74		74	38	8	12	\$3,063,156
MOBILE							
H. Motor Vehicles: Automoblies, Trucks, Buses, Motorcycles, etc. UCR Definition	28	1	27	1			\$139,973
I. Other Mobile Property: Trailers, Recreational Vehicles, Airplanes, Boats, etc.	5	1	4				\$10,051
TOTAL MOBILE	33	2	31	1			\$150,024
OTHER							
J. TOTAL OTHER Crops, Timber, Fences, Signs, etc.	22		22	4	3		\$430,074
TOTAL OTHER	22		22	4	3		\$430,074
GRAND TOTAL	129	2	127	43	11	12	\$3,643,254

AGENCY: STATEWIDE ANNUAL-2018

HUMAN TRAFFICKING OFFENSES

(1)	(2)	(3)	(4)	(5)	(6)
Human Trafficking Classification	Offenses Reported	Unfounded Offenses	Actual Offenses	Offenses Cleared	Juveniles Only
Commercial Sex Acts	2		2		
Involuntary Servitude	4		4		
GRAND TOTAL	6		6		

RETURN A - MONTHLY RETURN OF OFFENSES KNOWN TO POLICE

(1)	(2)	(3)	(4)	(5)	(6)
Classification of Offense	Offenses Reported	Unfounded Offenses	Actual Offenses	Offenses Cleared	Juveniles Only
CRIMINAL HOMICIDE					
MURDER/NONNEG MANSLAUGHTER	7		7	3	
MANSLAUGHTER BY NEGLIGENCE	1		1		
TOTAL	8		8	3	
RAPE					
RAPE	69	4	65	14	2
ATTEMPTS TO COMMIT RAPE	5	1	4	3	1
TOTAL	74	5	69	17	3
ROBBERY					
FIREARM	23		23	8	1
KNIFE/CUTTING INSTRUMENT	7		7	5	
OTHER DANGEROUS WEAPON	12		12	2	
STRONG-ARM (HANDS, FISTS)	37	1	36	17	1
TOTAL	79	1	78	32	2
ASSAULT					
FIREARM	87		87	28	1
KNIFE OR CUTTING INSTRUMENT	71	1	70	50	4
OTHER DANGEROUS WEAPON	102		102	80	4
HANDS, FIST, FEET, AGGRAVATED	108		108	74	3
OTHER ASSAULTS - SIMPLE	851	14	837	514	45
TOTAL	1219	15	1204	746	57
BURGLARY					
FORCIBLE ENTRY	203	1	202	32	1
UNLAWFUL ENTRY - NO FORCE	137	3	134	39	1
ATTEMPTED FORCIBLE ENTRY	13		13	1	
TOTAL	353	4	349	72	2
LARCENY-THEFT					
THEFT (EX MOTOR VEHICLE)	1349	18	1331	226	18
TOTAL	1349	18	1331	226	18
MOTOR VEHICLE THEFT					
AUTOS	343	5	338	61	
TRUCKS AND BUSES	137	1	136	21	2
OTHER VEHICLES	21		21	2	
TOTAL	501	6	495	84	2
GRAND TOTAL	3583	49	3534	1180	84

PROPERTY STOLEN BY CLASSIFICATION

CLASSIFICATION OF OFFENSES	NUMBER ACTUAL OFFENSES	VALUE OF PROPERTY STOLEN
MURDER/NONNEG MANSLAUGHTER	7	
RAPE	69	
ROBBERY		
HIGHWAY (STREET, ALLEYS, ETC.)	25	\$ 20,682
COMMERCIAL HOUSE	16	\$ 4,379
GAS OR SERVICE STATION	3	\$ 120
CONVENIENCE STORE	5	\$ 330
RESIDENCE	12	\$ 9,838
BANK	1	\$ 2,941
MISCELLANEOUS	16	\$ 2,245
TOTAL ROBBERY	78	\$ 40,535
BURGLARY		
RESIDENCE (DWELLING)		
NIGHT (6PM-6AM)	49	\$ 91,544
DAY (6AM-6PM)	61	\$ 245,786
UNKNOWN	107	\$ 386,929
NON-RESIDENCE (STORE ETC.)		
NIGHT (6PM-6AM)	62	\$ 79,524
DAY (6AM-6PM)	34	\$ 10,030
UNKNOWN	36	\$ 83,240
TOTAL BURGLARY	349	\$ 897,053
LARCENY-THEFT		
\$200 AND OVER	567	\$ 963,685
\$50 TO \$200	276	\$ 28,521
UNDER \$50	488	\$ 6,356
TOTAL	1331	\$ 998,562
6X. NATURE OF LARCENIES UNDER ITEM 6		
POCKET-PICKING	11	\$ 3,395
PURSE-SNATCHING	2	\$6
SHOPLIFTING	351	\$ 97,052
FROM MOTOR VEHICLE	317	\$ 203,782
MOTOR VEHICLE PARTS & ACCESSORIES	83	
BICYCLES	14	\$ 5,990
FROM BUILDING(EX C&H)	222	\$ 235,609
FROM COIN-OP MACHINES	33	\$ 148
ALL OTHER	298	\$ 442,270
TOTAL LARCENY	1331	\$ 998,562
MOTOR VEHICLE THEFT	495	\$ 2,992,935
STOLEN & RECOVERED LOCALLY	460	\$ 40,410
STOLEN LOCALLY & RECOVERED OTHER	28	\$ 40,773
TOTAL STOLEN OTHER & RECOVERED LOCAL	488	\$ 81,183
STOLEN IN OTHER JURIS & RECOVERED LOCALLY	27	ψ 31,100
TOTAL MOTOR VEHICLE THEFT	495	\$ 2,992,935
GRAND TOTAL	2329	

PROPERTY BY TYPE AND VALUE

Type of Property	Monetary Value of Property	Stolen in Your Jurisdiction
(1)	STOLEN (2)	RECOVERED (3)
CURRENCY, NOTES, ETC.	\$ 333,370	\$ 6,691
JEWELRY & PRECIOUS METALS	\$ 149,368	\$ 10,676
CLOTHING AND FURS	\$ 120,187	\$ 6,486
LOCALLY STOLEN MOTOR VEHICLE	\$ 3,154,191	\$ 2,881,516
OFFICE EQUIPMENT	\$ 120,365	\$ 20,087
TV, RADIOS, CAMERAS, ETC.	\$ 56,129	\$ 6,556
FIREARMS	\$ 86,521	\$ 10,055
HOUSEHOLD GOODS	\$ 75,519	\$ 4,246
CONSUMABLE GOODS	\$ 40,550	\$ 6,423
LIVESTOCK	\$ 25	
MISCELLANEOUS	\$ 792,860	\$ 68,819
GRAND TOTAL	\$ 4,929,085	\$ 3,021,555

AGENCY: STATEWIDE Jan-2018

LAW ENFORCEMENT OFFICERS KILLED OR ASSAULTED

		Type of Weapon						Туре	of Assig	ınment			
	Total		Knife or other	Other	Hands, fists,	Two-	One-c	fficer icle	Detect special	tive or assign.	Ot	her	Officer
	assaults by weapon	Firearm	cutting instru- ment	danger -ous weapon	feet, etc.	officer vehicle	Alone	Asst	Alone	Ast	Alone	Asst	assaults cleared
Type of activity	А	В	С	D	Е	F	G	Η	-	J	K	L	М
Responding to disturbance calls (family quarrels, person with firearm, etc.	14	4			10		5	8				1	14
2. Burglaries in progress or pursuing burglary suspects													
3. Robberies in progress or pursuing robbery suspects	1				1			1					1
4. Attempting other arrests	13			2	11	1	2	9	1				10
5. Civil disorder (riot, mass disobedience, etc.)													
6. Handling, transporting, custody of prisoners	10			1	9		1	8				1	10
7. Investigating suspicious persons or circumstances													
8. Ambush – no warning													
9. Mentally deranged	4				4			4					4
10. Traffic pursuits and stops	4			2	2			4					3
11. All other	4				4		2	2					4
12. TOTAL (1-11)	50	4		5	41	1	10	36	1			2	46
13. Number with person injury	6			2	4								
14. Number without personal injury	44	4		3	37	1							

15. Time of assaults	12 AM	2 AM	4 AM	6 AM	8 AM	10 AM	NOON	2 PM	4 PM	6 PM	8 PM	10 PM	UNK
	10	6	2	1	5	2	1	4	4	1	6	8	

CLASSIFICATIONS OF OFFENSES UCR St 18 19 20 21 22 23 24 25 30 35 40 45 45		65 OV TOT 4	WHT	BLK	RACE		
OFFENSES UCR X 18 19 20 21 22 23 24 29 34 39 44 49 MANSLAUGHTER BY NEGLIGENCE 01B M I <t< th=""><th>54 59 64</th><th>OV TOT</th><th></th><th>BLK</th><th></th><th></th><th></th></t<>	54 59 64	OV TOT		BLK			
MANSLAUGHTER BY NEGLIGENCE A 1	1	4	1		IND	ASN	PAC
MANSLAUGHTER BY NEGLIGENCE O1B M	1				3		
NEGLIGENCE O18 F RAPE O2 M F O3 M 1 O4 F O4 F O5 F O5 M 1 O5 F O5 M 1 O5	1						
RAPE 02 M	1						
ROBBERY O F O F O N O F O O O O O O O O O O O	1						
ROBBERY 03 M		8	7		2		
F S S S S S S S S S		1					
AGGRAVATED ASSAULT O4 F O5 M O6 M O6 F O7 O7 O8 M O7 O8 M O7 O8 O8 O8 O8 O8 O8 O8 O8 O8	1	24	13	1	14	3	
BURGLARY 05 M 1 F 1 3 1 9 3 4 2 2 BURGLARY 05 M 1 F 1 1 1 1 1 2 7 8 6 7 1 LARCENY 06 M 4 1 1 2 2 7 8 6 7 1 1 LARCENY 06 M 4 1 2 2 3 3 7 28 23 15 5 6 F 1 1 2 2 3 3 7 28 23 15 5 6 F 1 1 2 2 3 3 7 28 23 15 5 6 F 1 1 1 2 2 5 1 3 19 16 10 2 2 MOTOR VEHICLE THEFT 07 M 2 1 2 1 2 5 3 14 13 9 3 1 10 11 11 11 11 11 11 11		7					
BURGLARY 05 M	5 3 2	2 132	56	12	90	5	
F 1	6 1	31					
LARCENY 06	6	40	29	5	17	5	
F 1 1 2 2 5 1 3 19 16 10 2 2 MOTOR VEHICLE THEFT 07 M 2 1 2 5 3 14 13 9 3 1 F 4 5 5 4 6 6 4 29 17 10 8 3 ARSON 09 M 7 1 1 1 1 1 1 1 1 1 1 1 1 1 1 1 1 1 1		16					
MOTOR VEHICLE THEFT 07 M 2 1 2 5 3 14 13 9 3 1 F 4 5 5 4 6 6 4 29 17 10 8 3 ARSON 09 M F 4 5 5 4 6 6 4 29 17 10 8 3 FORGERY 10 M T T T T T T T T T T T T	4 3	106	109	8	52	7	
F 1 2 6 4 1 1 1 1 1 1 1 1 1	4 2	70					
OTHER ASSAULTS 08	1	54	41	6	19	4	
F 4 5 5 4 6 6 4 29 17 10 8 3 ARSON 09 M		16					
ARSON 09 M	5 14 13 5	1 277	134	28	218	9	
FORGERY 10 M 1 1 1 1 3	4 5 2	112					
FORGERY 10 M 1 1 1 1 3 2 FRAUD 11 M 1 1 1 1 2 2 FRAUD 11 M 1 1 1 1 2 2 F 1 1 1 1 2 3 1 EMBEZZLEMENT 12 M 1 1 1 1 1 1 1 F 1 1 1 1 1 1 1 STOLEN PROPERTY 13 M 1 1 1 1 2 3			_				
FRAUD 11 M 1 1 1 2 FRAUD 11 M 1 1 1 1 2 2 FRAUD 11 M 1 1 1 1 2 2 FRAUD 11 M 1 1 1 1 2 3 1 EMBEZZLEMENT 12 M 1 1 1 1 1 1 1 F 1 1 1 1 1 1 STOLEN PROPERTY 13 M 1 1 1 2 3							
FRAUD 11 M 1	1	7	7	2	3		
F 1 1 2 2 3 1 EMBEZZLEMENT 12 M 1 1 1 1 1 1 F 1 1 1 1 1 1 STOLEN PROPERTY 13 M 1 1 1 2 3	1	5					
EMBEZZLEMENT 12 M 1 1 1 1 1 F 1 1 1 1 1 1 STOLEN PROPERTY 13 M 1 1 2 3	1	9	14	1	2	2	
F 1 1 1 1 1 STOLEN PROPERTY 13 M 1 1 2 3		10					
STOLEN PROPERTY 13 M 1 1 2 3		4	4	1	2		
		3					
F 1 1 1	1	8	7	1	2		
		2					
VANDALISM 14 M 2 2 2 2 2 5 15 7 10 3 2	2 3 1	58	37	10	29	6	
F 1 1 3 2 1 1 6 4 2 2	1	24					
WEAPONS 15 M 3 2 1 2 1 7 8 2 1	1 1	29	20	2	8	2	
F 1 1 1		3					
PROOSTITUTION AND COMMERCIALIZED VICE 16 M							
F I I I I I I I I I I I I I I I I I I I							
PROSTITUTION 16a M M							
F							

	18 Years of age and over																							
											GE											RACE		
CLASSIFICATIONS OF OFFENSES	UCR	SE X	18	19	20	21	22	23	24	25 29	30 34	35 39	40 44	45 49	50 54	55 59	60 64	65 OV	тот	WHT	BLK	IND	ASN	PAC
ASSISTING OR PROMOTING PROSTITUTION	16b	М																						
		F																						
PURCHASING PROSTITUTION	16c	М																						
		F																						
SEX OFFENSES	17	М	1				1		2	3		4	3	3		1	2	1	21	5	5	12		
		F													1				1					
DRUG/SALE/MAN	180	М							2	2	1		1				1		7	9		3		
		F							1	1	3								5					
NARCOTICS	180a	М								1	1						1		3	3				
		F																						
MARIJUANA	180b	М																						
		F																						
SYNTHETIC NARC	180c	М							2										2	2		1		
		F								1									1					
OTHER/NON-NARC	180d	М								1			1						2	4		2		
		F							1		3								4					
DRUG/POSSESSION	185	М		1						10	8	7	4	5	2	1			38	32	3	9	3	
		F						1		1	1	1	1	1	2	1			9					
NARCOTICS	185e	М								3	5	1	1	1					11	10	1	2	1	
		F						1			1					1			3					
MARIJUANA	185f	М		1						1	1	1	1	2		1			8	6		3		
		F													1				1					
SYNTHETIC NARC	185g	М									1	2			1				4	4		1		
		F													1				1					
OTHER/NON-NARC	185h	М								6	1	3	2	2	1				15	12	2	3	2	
		F								1		1	1	1					4					
GAMBLING	19	М																						
		F																						
BOOKMAKING	19a	М																						
		F																						
NUMBERS	19b	М																						
		F																						
OTHER GAMBLING	19c	М																						
		F																						
FAMILY/CHILD	20	М								2	1				1				4	3		6		
	1	ı	I	1	1	I	I	I	I	I														

	10 Found of ago and over																							
										Δ	GE											RACE		
CLASSIFICATIONS OF OFFENSES	UCR	SE X	18	19	20	21	22	23	24	25 29	30 34	35 39	40 44	45 49	50 54	55 59	60 64	65 OV	тот	WHT	BLK	IND	ASN	PAC
DRIVING INFLUENCE	21	М	1		4	3	7	4	5	39	25	20	20	15	9	14	6	4	176	163	17	64	15	
		F		2	1	4	3	4	8	13	15	15	8	3	2	2	1	2	83					
LIQUOR LAWS	22	М	1		2	1	1		1	3	4	5	4	4	2	5	2		35	18		29	2	
		F		1						3	1	2	1		3	1		2	14					
DRUNKENNESS	23	М																				1		
		F											1						1					
DISORDERLY CONDUCT	24	М					1	2	2	8	8	2	1	8	2	2	3		39	14	2	49		
		F	1	3						5	13	2	1			1			26					
VAGRANCY	25	М																						
		F																						
ALL OTHER	26	М	7	6	13	15	12	24	17	118	130	80	37	35	30	30	8	6	568	397	59	292	24	5
		F		1	5	8	5	6	12	59	44	18	21	13	10	3	2	2	209					
SUSPICION	27	М																						
		F																						
HUMAN TRAFFICKING/COMMERCI																								
AL SEX ACTS	30	М																						
		F																						
HUMAN TRAFFICKING/INVOLUNTA RY SERVITUDE	31	М																						
		F																						
TOTAL BY SEX		М	24	27	38	40	42	64	65	345	332	231	128	108	84	75	31	14	1648	1120	163	926	87	5
		F	8	14	15	29	23	22	33	162	130	78	51	27	34	16	5	6	653					
												-						-						
GRAND TOTAL			32	41	53	69	65	86	98	507	462	309	179	135	118	91	36	20	2301	1120	163	926	87	5

			rs of age											
					AC	3E						RACE		
CLASSIFICATIONS OF OFFENSES	UCR	SEX	Under 10	10-12	13-14	15	16	17	тот	WHT	BLK	IND	ASN	PAC
MURDER/NONNEG MANSLAUGHTER	01A	М												
		F												
MANSLAUGHTER BY NEGLIGENCE	01B	М												
		F												
RAPE	02	М		1					1	1				
		F												
ROBBERY	03	М				2		2	4	1	3			
		F												
AGGRAVATED ASSAULT	04	М		1	2		2	3	8	4	2	4	1	
		F		1	1	1			3					
BURGLARY	05	М			1			1	2	3		1		
		F		1	1				2					
LARCENY	06	М			6	2	2	2	12	11		11	1	
		F		1	4	5		1	11					
MOTOR VEHICLE THEFT	07	М			1		1		2		1	1	1	
		F				1			1					
OTHER ASSAULTS	08	М			4	4	3	10	21	12	5	12	3	1
		F			4	2	3	3	12					
ARSON	09	М												
		F												
FORGERY	10	М												
		F												
FRAUD	11	М												
		F												
EMBEZZLEMENT	12	М								2				
		F						2	2					
STOLEN PROPERTY	13	М												
		F												
VANDALISM	14	М			1			1	2		2		1	
		F			1				1					
WEAPONS	15	М		3					3	2		1		
		F												
PROSTITUTION	16	М												
		F												
PROSTITUTION	16a	М												
		F												

	under	18 Year	s of age)										
					AC	GE .						RACE		
CLASSIFICATIONS OF OFFENSES	UCR	SEX	Under 10	10-12	13-14	15	16	17	тот	WHT	BLK	IND	ASN	PAC
ASSISTING OR PROMOTING PROSTITUTION	16b	М												
		F												
PURCHASING PROSTITUTION	16c	М												
		F												
SEX OFFENSES	17	М				2		1	3	1		2		
		F												
DRUG/SALE/MAN	180	М						1	1	1				
		F												
NARCOTICS	180a	М												
		F												
MARIJUANA	180b	М						1	1	1				
		F												
SYNTHETIC NARC	180c	М												
		F												
OTHER/NON-NARC	180d	М												
		F												
DRUG/POSSESSION	185	М			2	2	3		7	5	2	1	1	
Shoot Godesien	100	F			1	1			2	ľ		·	·	
NARCOTICS	185e	М			1	'			1	1				
TWINGS TIES	1000	F			'					'				
MARIJUANA	185f	М			1	2	3		6	4	2	1	1	
MANISOANA	1031	F			1	1	3		2	7				
SYNTHETIC NARC	185g				'	'								
OTATION WATER	1009	F												
OTHER/NON-NARC	185h	М												
OTTENANTALIO	10011	F												
GAMBLING	19	М												
GAIMBLING	19	F												
POOLANTANO	10													
BOOKMAKING	19a	M												
NUMBERG	101	F												
NUMBERS	19b	M												
OTHER CAMPUNIC	<u> </u>	F												
OTHER GAMBLING	19c	M												
		F												
FAMILY/CHILD	20	М												
		F												

			3 or age		AC	BE .						RACE		
CLASSIFICATIONS OF OFFENSES	UCR	SEX	Under 10	10-12	13-14	15	16	17	тот	WHT	BLK	IND	ASN	PAC
DRIVING INFLUENCE	21	М								1				
		F						1	1					
LIQUOR LAWS	22	М				1	1	1	3	4		3	1	
		F			1		3	1	5					
DRUNKENNESS	23	М												
		F												
DISORDERLY CONDUCT	24	М									1			
		F				1			1					
VAGRANCY	25	М												
		F												
ALL OTHER	26	М				2		2	4	5	2	1		
		F			1	1	1	1	4					
SUSPICION	27	М												
		F												
CURFEW	28	М				1			1			1		
		F												
RUN-AWAYS	29	М												
		F												
HUMAN TRAFFICKING/COMMERCIAL SEX ACTS	30	М												
		F												
HUMAN TRAFFICKING/INVOLUNTARY SERVITUDE	31	М												
		F												
TOTAL BY SEX		М		5	17	16	12	24	74	53	18	38	9	1
		F		3	14	12	7	9	45					
GRAND TOTAL				8	31	28	19	33	119	53	18	38	9	1

MONTHLY RETURN OF ARSON OFFENSES KNOWN TO LAW ENFORCEMENT

1	2	3	4	5	6	7	8
PROPERTY CLASSIFICATION	Offenses Reported or Known to Police (Include Unfounded and attempts)	Unfounded, i.e. False or Baseless Complaints	Number of Actual Offenses (Column 2 Minus Column 3) (Include Attempts)	Total Offenses Cleared by Arrest or Exceptional Means (Include Column 6)	Number of Clearances Involving Only Persons Under 18 Years of Age	Offenses Where Structures Uninhabited, Abandoned, or not Normally in Use	Estimated Value of Property Damage
STRUCTURAL							
A. Single Occupancy Residential: Houses, Townhouses, Duplexes, etc.	1		1	1			
B. Other Residential: Apartments, Tenements, Flats, Hotels, Motels, Inns, Dormitories, Boarding Houses, etc.							
C. Storage: Barns, Garages, Warehouses, etc.							
D. Industrial/Manufacturing:							
E. Other Commercial: Stores, Restaurants, Offices, etc.	2		2			1	\$503,000
F. Community/Public: Churches, Jails, Schools, Colleges, Hosptials, etc.							
G. All Other Structure: Out Buildings, Monuments, Buildings Under Constructions, etc.	1		1	1			\$4,900
TOTAL STRUCTURAL	4		4	2		1	\$507,900
MOBILE							
H. Motor Vehicles: Automoblies, Trucks, Buses, Motorcycles, etc. UCR Definition	1		1				
I. Other Mobile Property: Trailers, Recreational Vehicles, Airplanes, Boats, etc.	1		1				\$10,051
TOTAL MOBILE	2		2				\$10,051
OTHER							
J. TOTAL OTHER Crops, Timber, Fences, Signs, etc.							
TOTAL OTHER							
GRAND TOTAL	6		6	2		1	\$517,951

RETURN A - MONTHLY RETURN OF OFFENSES KNOWN TO POLICE

(1)	(2)	(3)	(4)	(5)	(6)
Classification of Offense	Offenses Reported	Unfounded Offenses	Actual Offenses	Offenses Cleared	Juveniles Only
CRIMINAL HOMICIDE					
MURDER/NONNEG MANSLAUGHTER	1		1	2	
MANSLAUGHTER BY NEGLIGENCE					
TOTAL	1		1	2	
RAPE					
RAPE	66	4	62	15	5
ATTEMPTS TO COMMIT RAPE	8	1	7	2	
TOTAL	74	5	69	17	5
ROBBERY					
FIREARM	24	1	23	8	
KNIFE/CUTTING INSTRUMENT	9		9	7	
OTHER DANGEROUS WEAPON	8		8	2	
STRONG-ARM (HANDS, FISTS)	30		30	19	2
TOTAL	71	1	70	36	2
ASSAULT					
FIREARM	44		44	54	19
KNIFE OR CUTTING INSTRUMENT	57	1	56	48	1
OTHER DANGEROUS WEAPON	89		89	50	1
HANDS, FIST, FEET, AGGRAVATED	84		84	66	2
OTHER ASSAULTS - SIMPLE	692	13	679	412	43
TOTAL	966	14	952	630	66
BURGLARY					
FORCIBLE ENTRY	221		221	39	4
UNLAWFUL ENTRY - NO FORCE	96	1	95	27	
ATTEMPTED FORCIBLE ENTRY	20	1	19	4	
TOTAL	337	2	335	70	4
LARCENY-THEFT					
THEFT (EX MOTOR VEHICLE)	1175	31	1144	236	20
TOTAL	1175	31	1144	236	20
MOTOR VEHICLE THEFT					
AUTOS	244	7	237	55	9
TRUCKS AND BUSES	169	2	167	21	1
OTHER VEHICLES	17	1	16	3	3
TOTAL	430	10	420	79	13
GRAND TOTAL	3054	63	2991	1070	110

PROPERTY STOLEN BY CLASSIFICATION

CLASSIFICATION OF OFFENSES	NUMBER ACTUAL OFFENSES	VALUE OF PROPERTY STOLEN
MURDER/NONNEG MANSLAUGHTER	1	
RAPE	69	\$ 100
ROBBERY		
HIGHWAY (STREET, ALLEYS, ETC.)	18	\$ 14,662
COMMERCIAL HOUSE	16	\$ 2,475
GAS OR SERVICE STATION	4	\$ 102
CONVENIENCE STORE	2	\$ 421
RESIDENCE	15	\$ 15,849
BANK	1	
MISCELLANEOUS	14	\$ 22,502
TOTAL ROBBERY	70	\$ 56,011
BURGLARY		
RESIDENCE (DWELLING)		
NIGHT (6PM-6AM)	47	\$ 139,015
DAY (6AM-6PM)	51	\$ 124,119
UNKNOWN	65	\$ 387,745
NON-RESIDENCE (STORE ETC.)		
NIGHT (6PM-6AM)	85	\$ 159,465
DAY (6AM-6PM)	39	\$ 35,540
UNKNOWN	48	\$ 89,934
TOTAL BURGLARY	335	\$ 935,818
LARCENY-THEFT		
\$200 AND OVER	508	\$ 627,598
\$50 TO \$200	230	\$ 25,201
UNDER \$50	406	\$ 5,314
TOTAL	1144	\$ 658,113
6X. NATURE OF LARCENIES UNDER ITEM 6		
POCKET-PICKING	5	\$ 2,022
PURSE-SNATCHING	3	\$ 1,250
SHOPLIFTING	323	\$ 60,644
FROM MOTOR VEHICLE	287	\$ 195,787
MOTOR VEHICLE PARTS & ACCESSORIES	47	\$ 21,946
BICYCLES	13	\$ 7,212
FROM BUILDING(EX C&H)	186	\$ 171,606
FROM COIN-OP MACHINES	16	\$ 215
ALL OTHER	264	\$ 197,431
TOTAL LARCENY	1144	\$ 658,113
MOTOR VEHICLE THEFT	420	\$ 3,354,884
STOLEN & RECOVERED LOCALLY	391	\$ 52,125
STOLEN LOCALLY & RECOVERED OTHER	21	\$ 30,000
TOTAL STOLEN OTHER & RECOVERED LOCAL	412	\$ 82,125
STOLEN IN OTHER JURIS & RECOVERED LOCALLY	14	
TOTAL MOTOR VEHICLE THEFT	420	\$ 3,354,884
GRAND TOTAL	2039	\$ 5,004,926

AGENCY: STATEWIDE Feb-2018

PROPERTY BY TYPE AND VALUE

Type of Property	Monetary Value of Property	Stolen in Your Jurisdiction
(1)	STOLEN (2)	RECOVERED (3)
CURRENCY, NOTES, ETC.	\$ 110,419	\$ 1,758
JEWELRY & PRECIOUS METALS	\$ 226,831	\$ 3,528
CLOTHING AND FURS	\$ 115,263	\$ 8,843
LOCALLY STOLEN MOTOR VEHICLE	\$ 3,543,478	\$ 3,135,658
OFFICE EQUIPMENT	\$ 87,023	\$ 6,627
TV, RADIOS, CAMERAS, ETC.	\$ 85,573	\$ 2,536
FIREARMS	\$ 75,306	\$ 16,126
HOUSEHOLD GOODS	\$ 42,996	\$ 3,099
CONSUMABLE GOODS	\$ 31,895	\$ 3,231
LIVESTOCK	\$ 300	
MISCELLANEOUS	\$ 685,842	\$ 133,285
GRAND TOTAL	\$ 5,004,926	\$ 3,314,691

AGENCY: STATEWIDE Feb-2018

LAW ENFORCEMENT OFFICERS KILLED OR ASSAULTED

		Ту	pe of V	Veapon	ı	Type of Assignment									
	Total		Knife or other	Other	Hands, fists,	Two-	One-o	fficer icle	Detect special	tive or assign.	Other		Officer		
	assaults by weapon	Firearm	cutting instru- ment	danger -ous weapon	feet, etc.	officer vehicle	Alone	Asst	Alone	Ast	Alone	Asst	assaults cleared		
Type of activity	А	В	С	D	Е	F	G	Н	_	J	K	L	M		
Responding to disturbance calls (family quarrels, person with firearm, etc.	19			2	17		7	12					19		
2. Burglaries in progress or pursuing burglary suspects															
3. Robberies in progress or pursuing robbery suspects															
4. Attempting other arrests	10	2		4	4		2	8					10		
5. Civil disorder (riot, mass disobedience, etc.)															
6. Handling, transporting, custody of prisoners	5				5			5					5		
7. Investigating suspicious persons or circumstances	3		1	1	1		1	2					2		
8. Ambush – no warning	1				1	1									
9. Mentally deranged	1				1			1					1		
10. Traffic pursuits and stops	5			4	1			5					5		
11. All other	1				1			1					1		
12. TOTAL (1-11)	45	2	1	11	31	1	10	34					43		
13. Number with person injury	4		1		3										
14. Number without personal injury	41	2		11	28										

15. Time of assaults	12 AM	2 AM	4 AM	6 AM	8 AM	10 AM	NOON	2 PM	4 PM	6 PM	8 PM	10 PM	UNK
	5	5	5	4		5	4	4	7	5		1	

	18 Years of age and over																							
OLA COLFICATIONS OF		6		AGE													RACE	ASN PAC 2 8 5 5 9						
CLASSIFICATIONS OF OFFENSES	UCR	SE X	18	19	20	21	22	23	24	25 29	30 34	35 39	40 44	45 49	50 54	55 59	60 64	65 OV	тот	WHT	BLK	IND	ASN	PAC
MURDER/NONNEG MANSLAUGHTER	01A	М																						
		F																						
MANSLAUGHTER BY NEGLIGENCE	01B	М																						
		F																						
RAPE	02	М						1	1		2	1	1		1				7	2		5		
		F																						
ROBBERY	03	М	1		4	1	1	2	1	7	7	3	2	1	1		1		32	18	5	11	2	
		F				2				2									4					
AGGRAVATED ASSAULT 04	04	М	3	1	4	4	3	5	4	14	18	16	10	11	6	2	3	1	105	56	15	56	8	
		F	2			1			1	5	8	3	4	1	1	1	1	2	30					
BURGLARY	05	М		1		3	1		3	9	10	6	2	6	5				46	29	7	14	5	
		F				2				3	1	2		1					9					
LARCENY	06	М	2	2	2		4	3	2	26	14	13	6	7	6	4	2		93	87	10	41	5	
		F	1		5		1	5	3	16	12	3	3		1				50					
MOTOR VEHICLE THEFT	07	М		3		2	2	1	5	14	4	5	4	1	3	2			46	29	7	20	9	
		F		1	1		3			4	7	2			1				19					
OTHER ASSAULTS	08	М	2		5	6	7	11	7	56	35	32	16	22	20	7	8	1	235	117	23	177	9	1
		F	2		7	3	3	4	4	23	14	12	5	8	3	1	2	1	92					
ARSON	09	М								1									1			1		
		F																						
FORGERY	10	М	1				1			1		1		1	1				6	8		2	2	
		F							2	2	1							1	6					
FRAUD	11	М						1	1	3	1	2		1	1				10	6	2	7	1	
		F							1	3	2								6					
EMBEZZLEMENT	12	М	1	1															2	1	3	1	1	
		F				1				2	1								4					
STOLEN PROPERTY	13	М							1		2	1	1						5	5		3		
		F						1			1	1							3					
VANDALISM	14	М			3	1	1	5	2	9	10	7	3	2	2	3	3		51	33	5	31	2	
		F				1	1		1	7	1	5	2	1		1			20					
WEAPONS	15	М	3	1		1		2	2	5	5	2		1	2				24	20	3	3		1
		F		1			1						1						3					
PROSTITUTION	16	М																						
		F																						
PROSTITUTION	16a	М																						
		F																						
	L	L	<u> </u>	<u> </u>	<u> </u>	L		<u> </u>	Ь	Ь	<u> </u>	<u> </u>			<u> </u>	<u> </u>								

CLASSIFICATIONS OF OFFENSES 18 19 20 21 22 23 24 25 30 35 40 45 50 55 60 60 60 707 WHT	2 1	IND 13	ASN	PAC
OFFENSES UCR X 18 19 20 21 22 23 24 29 34 39 44 49 54 59 64 OV TOT WHT ASSISTING OR PROSITIUTION 16b M	2	13	ASN	PAC
PROMOTING PROSTITUTION 16b M IIIIIIIIIIIIIIIIIIIIIIIIIIIIIIIIIIII	1			
Purchasing Prostitution 16c M	1			
PROSTITUTION 16c	1			
SEX OFFENSES 17 M N N N N N N N N N N N N	1			
F N N N N N N N N N	1			
DRUG/SALE/MAN 180 M 1 1 1 1 4 2 1 0 10 8 NARCOTICS 180a M 1 1 1 1 2 1 0 0 1 0 1 0<		2		
NARCOTICS 180a M M M M M M M M M		2		
NARCOTICS 180a M	1			
MARIJUANA 180b M M M M M M M M M	1			
MARIJUANA 1806 M		1		
F				
SYNTHETIC NARC 180c M M Image: synthetic name of the property of th				
OTHER/NON-NARC 180d M M Image: square				
OTHER/NON-NARC 180d M Image: Model Image: Minimal Control of the				
DRUG/POSSESSION 185 M 3 1 2 2 1 7 11 2 4 2 2 1 38 26				
DRUG/POSSESSION 185 M 3 1 2 2 1 7 11 2 4 2 2 1 38 26		1		
F 2 2 2 1 7	6	9	4	
NARCOTICS 185e M 1 3 4 2 1 1 7	1	4		
F 1 1 1				
MARIJUANA 185f M 3 1 2 1 1 1 1 8 7			1	
F				
SYNTHETIC NARC 185g M 1 3 1 1 1 7 5	3	3		
F 1 1 1 1 1 4				
OTHER/NON-NARC 185h M 1 1 1 3 3 1 1 2 1 12 7	2	2	3	
F 1 1 1 2 2				
GAMBLING 19 M				
F				
BOOKMAKING 19a M M M M M M M M M M M M M M M M M M M				
F				
NUMBERS 19b M				
F I I I I I I I I I I I I I I I I I I I				
OTHER GAMBLING 19c M				
F I I I I I I I I I I I I I I I I I I I				
FAMILY/CHILD 20 M 0 0 0 0 1 1 1 1 1 1 1 4 4 4		5		
F 1 2 1 1 5				

													ago c		-									
										A	GE											RACE		
CLASSIFICATIONS OF OFFENSES	UCR	SE X	18	19	20	21	22	23	24	25 29	30 34	35 39	40 44	45 49	50 54	55 59	60 64	65 OV	тот	WHT	BLK	IND	ASN	PAC
DRIVING INFLUENCE	21	М	2	2	3	8	6	10	5	34	35	15	13	12	9	11	6	3	174	150	10	60	18	
		F					1	3	4	21	13	5	7	7	2	1			64					
LIQUOR LAWS	22	М	3		1					1	3			3		2		1	14	8		14		
		F	1	1	2	1							1		1			1	8					
DRUNKENNESS	23	М		1															1			1		
		F																						
DISORDERLY CONDUCT	24	М	1			2	1	4	1	7	6	2	6	3	3	2	1		39	24	3	36	2	
		F	2			1	2			4	7	2	4	1	2		1		26					
VAGRANCY	25	М																						
		F																						
ALL OTHER	26	М	12	8	11	15	14	19	24	118	104	72	63	33	31	33	12	7	576	375	56	311	34	
		F	2		5	8	5	11	5	50	46	26	15	10	9	5	2	1	200					
SUSPICION	27	М																						
		F																						
HUMAN TRAFFICKING/COMMERCI AL SEX ACTS	30	М																						
		F																						
HUMAN TRAFFICKING/INVOLUNTA RY SERVITUDE	31	M																						
		F																						
TOTAL BY SEX		М	34	21	36	43	41	66	62	316	275	186	134	111	95	69	37	13	1539	1012	158	823	102	2
		F	10	3	20	20	17	25	21	145	118	64	44	29	21	9	6	6	558					
GRAND TOTAL			44	24	56	63	58	91	83	461	393	250	178	140	116	78	43	19	2097	1012	158	823	102	2

	under	18 Year	s or age)										
					AC	GE .						RACE		
CLASSIFICATIONS OF OFFENSES	UCR	SEX	Under 10	10-12	13-14	15	16	17	тот	WHT	BLK	IND	ASN	PAC
MURDER/NONNEG MANSLAUGHTER	01A	М				1			1		1			
		F												
MANSLAUGHTER BY NEGLIGENCE	01B	М												
		F												
RAPE	02	М			6				6	2		4		
		F												
ROBBERY	03	М				1			1	1				
		F												
AGGRAVATED ASSAULT	04	М			2	5		1	8		3	5	1	
		F						1	1					
BURGLARY	05	М		1	3		3	3	10	2	1	7		
		F					_			_	·	·		
LARCENY	06	M			6	1	1	3	11	15	3	5	2	
		F		2	9	1	1	1	14	10	Ŭ	Ŭ	_	
MOTOR VEHICLE THEFT	07	M			3	2	·		5	1	1	4	1	
WOTOK VEHICLE THEFT	"	F			3	1	1		2	'	'	7	'	
OTHER ASSAULTS	08	M		6	5	1	'	7	19	12	2	22	1	
OTTEN ASSAULTS	00	F		1	5	4	3	5	18	12	2	22	'	
ARSON	09	M		'	5	4	3	5	10					
AKSON	09	F												
FORCERY	10				4									
FORGERY	10	M			1	1		1	3	2		1		
EDAND	14	F												
FRAUD	11	M												
EMPEZZI EMENT	10	F												
EMBEZZLEMENT	12	M												
	 	F												
STOLEN PROPERTY	13	M												
		F												
VANDALISM	14	M		1	2		1	1	5	5		1		
		F		1					1					
WEAPONS	15	M												
	-	F												
PROSTITUTION	16	М												
		F												
PROSTITUTION	16a	М												
		F												

ASSISTING OR PROMOTING PROSTITUTION PURCHASING PROSTITUTION SEX OFFENSES 1 DRUG/SALE/MAN 18 NARCOTICS 18	6b	M F F M F F M M F F M M M F F M M M M M	Under 10	10-12	13-14 1	15 13	16	17	TOT	WHT 1	BLK 1	IND 1	ASN	PAC
ASSISTING OR PROMOTING PROSTITUTION PURCHASING PROSTITUTION SEX OFFENSES 1 DRUG/SALE/MAN 18 NARCOTICS 18	6b	M F M F M F	Under 10	10-12			16						ASN	PAC
PURCHASING PROSTITUTION 10 SEX OFFENSES 1 DRUG/SALE/MAN 18 NARCOTICS 18	6c 117 1180	F M F M F			1	1		1	3	1	1	1		
SEX OFFENSES 1 DRUG/SALE/MAN 18 NARCOTICS 18	6c	M F M F			1	1		1	3	1	1	1		
SEX OFFENSES 1 DRUG/SALE/MAN 18 NARCOTICS 18	80 I B0a I	F M F			1	1		1	3	1	1	1		
DRUG/SALE/MAN 18 NARCOTICS 18	80 I B B B B B B B B B B B B B B B B B B	M F			1	1		1	3	1	1	1		
DRUG/SALE/MAN 18 NARCOTICS 18	80 1808	F M			1	1		1	3	1	1	1		
DRUG/SALE/MAN 18 NARCOTICS 18	80 1808	F M												
NARCOTICS 18	80a I	F												
	30a I													
		М												
MARIJUANA 18		F												
I.	30b 1	М												
		F												
SYNTHETIC NARC 18		М												
		F												
OTHER/NON-NARC 18		М												
		F												
DRUG/POSSESSION 18		м			3	5	3	1	12	13		2	1	
		F		2	1	1			4					
NARCOTICS 18		M		_										
		F												
MARIJUANA 18		м			3	5	3	1	12	13		2	1	
		F		2	1	1			4					
SYNTHETIC NARC 18		М		_										
		F												
OTHER/NON-NARC 18		М												
		F												
GAMBLING 1		М												
		F												
BOOKMAKING 19		M												
		F												
NUMBERS 19		M												
		F												
OTHER GAMBLING 19		M												
		F												
FAMILY/CHILD 2		М												
		F												

			3 or age		AC	3E						RACE		
CLASSIFICATIONS OF OFFENSES	UCR	SEX	Under 10	10-12	13-14	15	16	17	тот	WHT	BLK	IND	ASN	PAC
DRIVING INFLUENCE	21	М												
		F												
LIQUOR LAWS	22	М								2				
		F					2		2					
DRUNKENNESS	23	М												
		F												
DISORDERLY CONDUCT	24	М				2			2			2		
		F												
VAGRANCY	25	М												
		F												
ALL OTHER	26	М		3	4	1	2	1	11	4	5	1	4	
		F				2		1	3					
SUSPICION	27	М												
		F												
CURFEW	28	М												
		F												
RUN-AWAYS	29	М												
		F												
HUMAN TRAFFICKING/COMMERCIAL SEX ACTS	30	М												
		F												
HUMAN TRAFFICKING/INVOLUNTARY SERVITUDE	31	М												
		F												
TOTAL BY SEX		М		11	36	21	10	19	97	60	17	55	10	
		F		6	15	9	7	8	45					
GRAND TOTAL				17	51	30	17	27	142	60	17	55	10	

MONTHLY RETURN OF ARSON OFFENSES KNOWN TO LAW ENFORCEMENT

1	2	3	4	5	6	7	8
PROPERTY CLASSIFICATION	Offenses Reported or Known to Police (Include Unfounded and attempts)	Unfounded, i.e. False or Baseless Complaints	Number of Actual Offenses (Column 2 Minus Column 3) (Include Attempts)	Total Offenses Cleared by Arrest or Exceptional Means (Include Column 6)	Number of Clearances Involving Only Persons Under 18 Years of Age	Offenses Where Structures Uninhabited, Abandoned, or not Normally in Use	Estimated Value of Property Damage
STRUCTURAL							
A. Single Occupancy Residential: Houses, Townhouses, Duplexes, etc.	1		1				
B. Other Residential: Apartments, Tenements, Flats, Hotels, Motels, Inns, Dormitories, Boarding Houses, etc.	1		1				\$500
C. Storage: Barns, Garages, Warehouses, etc.							
D. Industrial/Manufacturing:							
E. Other Commercial: Stores, Restaurants, Offices, etc.							
F. Community/Public: Churches, Jails, Schools, Colleges, Hosptials, etc.	2		2	2			\$1,100
G. All Other Structure: Out Buildings, Monuments, Buildings Under Constructions, etc.							
TOTAL STRUCTURAL	4		4	2			\$1,600
MOBILE							
H. Motor Vehicles: Automoblies, Trucks, Buses, Motorcycles, etc. UCR Definition	1		1				
I. Other Mobile Property: Trailers, Recreational Vehicles, Airplanes, Boats, etc.							
TOTAL MOBILE	1		1				
OTHER							
J. TOTAL OTHER Crops, Timber, Fences, Signs, etc.	1		1				\$3,000
TOTAL OTHER	1		1				\$3,000
GRAND TOTAL	6		6	2			\$4,600

AGENCY: STATEWIDE FEB-2018

HUMAN TRAFFICKING OFFENSES

(1)	(2)	(3)	(4)	(5)	(6)
Human Trafficking Classification	Offenses Reported	Unfounded Offenses	Actual Offenses	Offenses Cleared	Juveniles Only
Commercial Sex Acts	1		1		
Involuntary Servitude	2		2		
GRAND TOTAL	3		3		

RETURN A - MONTHLY RETURN OF OFFENSES KNOWN TO POLICE

(1)	(2)	(3)	(4)	(5)	(6)
Classification of Offense	Offenses Reported	Unfounded Offenses	Actual Offenses	Offenses Cleared	Juveniles Only
CRIMINAL HOMICIDE					
MURDER/NONNEG MANSLAUGHTER	6	3	3	2	
MANSLAUGHTER BY NEGLIGENCE	1		1		
TOTAL	7	3	4	2	
RAPE					
RAPE	94	11	83	12	2
ATTEMPTS TO COMMIT RAPE	5	1	4	2	1
TOTAL	99	12	87	14	3
ROBBERY					
FIREARM	36		36	8	
KNIFE/CUTTING INSTRUMENT	7		7	3	
OTHER DANGEROUS WEAPON	11		11	5	
STRONG-ARM (HANDS, FISTS)	38		38	17	1
TOTAL	92		92	33	1
ASSAULT					
FIREARM	100		100	63	1
KNIFE OR CUTTING INSTRUMENT	66	2	64	45	3
OTHER DANGEROUS WEAPON	135	2	133	96	10
HANDS, FIST, FEET, AGGRAVATED	114	1	113	74	4
OTHER ASSAULTS - SIMPLE	799	39	760	442	41
TOTAL	1214	44	1170	720	59
BURGLARY					
FORCIBLE ENTRY	226	1	225	39	2
UNLAWFUL ENTRY - NO FORCE	96	3	93	21	1
ATTEMPTED FORCIBLE ENTRY	19		19	2	
TOTAL	341	4	337	62	3
LARCENY-THEFT					
THEFT (EX MOTOR VEHICLE)	1276	12	1264	244	18
TOTAL	1276	12	1264	244	18
MOTOR VEHICLE THEFT					
AUTOS	212	4	208	38	1
TRUCKS AND BUSES	148	1	147	21	
OTHER VEHICLES	25	2	23	2	
TOTAL	385	7	378	61	1
GRAND TOTAL	3414	82	3332	1136	85

PROPERTY STOLEN BY CLASSIFICATION

CLASSIFICATION OF OFFENSES	NUMBER ACTUAL OFFENSES	VALUE OF PROPERTY STOLEN
MURDER/NONNEG MANSLAUGHTER	3	
RAPE	87	\$ 4
ROBBERY		
HIGHWAY (STREET, ALLEYS, ETC.)	26	\$ 18,089
COMMERCIAL HOUSE	16	\$ 8,809
GAS OR SERVICE STATION	4	\$ 250
CONVENIENCE STORE	3	\$ 315
RESIDENCE	17	\$ 17,707
BANK	1	
MISCELLANEOUS	25	\$ 8,933
TOTAL ROBBERY	92	\$ 54,103
BURGLARY		
RESIDENCE (DWELLING)		
NIGHT (6PM-6AM)	40	\$ 63,295
DAY (6AM-6PM)	49	\$ 59,359
UNKNOWN	99	\$ 365,385
NON-RESIDENCE (STORE ETC.)		
NIGHT (6PM-6AM)	61	\$ 83,059
DAY (6AM-6PM)	28	\$ 36,756
UNKNOWN	60	\$ 163,560
TOTAL BURGLARY	337	\$ 771,414
LARCENY-THEFT		
\$200 AND OVER	590	\$ 920,188
\$50 TO \$200	241	\$ 23,251
UNDER \$50	433	\$ 5,098
TOTAL	1264	\$ 948,537
6X. NATURE OF LARCENIES UNDER ITEM 6		
POCKET-PICKING	8	\$ 2,556
PURSE-SNATCHING	1	\$ 1,238
SHOPLIFTING	341	\$ 78,442
FROM MOTOR VEHICLE	342	\$ 219,018
MOTOR VEHICLE PARTS & ACCESSORIES	79	\$ 26,774
BICYCLES	25	\$ 23,566
FROM BUILDING(EX C&H)	224	\$ 231,589
FROM COIN-OP MACHINES	14	\$ 72
ALL OTHER	230	\$ 365,282
TOTAL LARCENY	1264	\$ 948,537
MOTOR VEHICLE THEFT	378	\$ 2,676,734
STOLEN & RECOVERED LOCALLY	409	\$ 124,185
STOLEN LOCALLY & RECOVERED OTHER	25	
TOTAL STOLEN OTHER & RECOVERED LOCAL	434	\$ 124,185
STOLEN IN OTHER JURIS & RECOVERED LOCALLY	21	
TOTAL MOTOR VEHICLE THEFT	378	\$ 2,676,734
GRAND TOTAL	2161	\$ 4,450,792

PROPERTY BY TYPE AND VALUE

Type of Property	Monetary Value of Property	Stolen in Your Jurisdiction
(1)	STOLEN (2)	RECOVERED (3)
CURRENCY, NOTES, ETC.	\$ 314,840	\$ 5,219
JEWELRY & PRECIOUS METALS	\$ 148,417	\$ 16,983
CLOTHING AND FURS	\$ 115,275	\$ 8,775
LOCALLY STOLEN MOTOR VEHICLE	\$ 2,793,929	\$ 2,679,292
OFFICE EQUIPMENT	\$ 92,904	\$ 8,690
TV, RADIOS, CAMERAS, ETC.	\$ 77,751	\$ 7,428
FIREARMS	\$ 61,859	\$ 10,421
HOUSEHOLD GOODS	\$ 48,929	\$ 2,238
CONSUMABLE GOODS	\$ 44,733	\$ 510,947
LIVESTOCK	\$ 1,500	
MISCELLANEOUS	\$ 750,655	\$ 117,738
GRAND TOTAL	\$ 4,450,792	\$ 3,367,731

AGENCY: STATEWIDE Mar-2018

LAW ENFORCEMENT OFFICERS KILLED OR ASSAULTED

		Ту	pe of V	/eapon				Туре	of Assig	nment			
	Total		Knife or other	Other	Hands, fists,	Two-	One-o	fficer icle	Detect special		Otl	ner	Officer
	assaults by weapon	Firearm	cutting instru- ment	danger -ous weapon	feet, etc.	officer vehicle	Alone	Asst	Alone	Ast	Alone	Asst	assaults cleared
Type of activity	А	В	С	D	Е	F	G	Η	1	J	K	L	М
Responding to disturbance calls (family quarrels, person with firearm, etc.	27	5	1	2	19	2	7	18					27
2. Burglaries in progress or pursuing burglary suspects													
3. Robberies in progress or pursuing robbery suspects	4			4				4					4
4. Attempting other arrests	14		1	3	10		1	13					14
5. Civil disorder (riot, mass disobedience, etc.)													
6. Handling, transporting, custody of prisoners	9				9		1	8					9
7. Investigating suspicious persons or circumstances	1			1			1						1
8. Ambush – no warning													
9. Mentally deranged	2				2		1	1					2
10. Traffic pursuits and stops	8			5	3		3	5					7
11. All other	4				4	1	1	2					4
12. TOTAL (1-11)	69	5	2	15	47	3	15	51					68
13. Number with person injury	15				15								
14. Number without personal injury	54	5	2	15	32								

15. Time of assaults	12 AM	2 AM	4 AM	6 AM	8 AM	10 AM	NOON	2 PM	4 PM	6 PM	8 PM	10 PM	UNK
	5	8	1		4	2	11	8	13	5	7	5	

CLASSIFICATIONS OF OFFENSES UCR SE X 18 19 20 21 22 MURDER/NONNEG MANSLAUGHTER BY NEGLIGENCE 01A M I I I I MANSLAUGHTER BY NEGLIGENCE 01B M I I I I RAPE 02 M I I I I ROBBERY 03 M G I I I AGGRAVATED ASSAULT 04 M 2 4 T 4 BURGLARY 05 M I I 1 2 BURGLARY 06 M 4 3 2 3 2 LARCENY 06 M 4 3 2 3 2 MOTOR VEHICLE THEFT 07 M 2 I 1 2 F 3 7 3 3 5 ARSON 09 M 7 6 5 6	1 1 9 2 1: 7 1 2 3 3 3	25 29 1 4 9 32 3 3 2 9 1 1 1 1 1 2 30	1 2 23 6 4 16 6 2	2 2 2 2 19 9 16 2 24 2	1 1 9 5 2 8 9	1 1 2 12 3 3 8	1 1 5	1 1 1 7	1 3 1	65 OV	8 1 22 3 136 33 41 7	5 8 61	9 14	1 ND 2 4 8 87	ASN 6	PAC 1
OFFENSES UCR X 18 19 20 21 22 MURDER/NONNEG MANSLAUGHTER BY NEGLIGENCE 01B M I	1 1 S 2 1: 7 1 2 3 3 3	24 29 1 1 4 9 32 3 3 2 9 1 1 1 12 30 1 11 3 15	1 2 23 6 4 16 16 6	2 2 2 2 19 9 16 2 24 2	1 1 9 5 2	1 1 2 12 3 3 8	1 1 5	1 1 1 1	1 3 1	ov	8 1 22 3 136 33 41	5 8 61	9	4 8		
MANSLAUGHTER BY NEGLIGENCE 018 M I <th< th=""><th>1 9 2 1: 7 1 2 3 3</th><th>2 1 4 9 32 3 2 9 1 1 12 30 1 11 3 15</th><th>2 23 6 4 16 16 6</th><th>2 2 19 9 16 2 24 2</th><th>1 9 5 2</th><th>1 2 12 3 3 8</th><th>1 5</th><th>1</th><th>3</th><th>2</th><th>8 1 22 3 136 33 41</th><th>8</th><th>14</th><th>4 8</th><th>6</th><th>1</th></th<>	1 9 2 1: 7 1 2 3 3	2 1 4 9 32 3 2 9 1 1 12 30 1 11 3 15	2 23 6 4 16 16 6	2 2 19 9 16 2 24 2	1 9 5 2	1 2 12 3 3 8	1 5	1	3	2	8 1 22 3 136 33 41	8	14	4 8	6	1
MANSLAUGHTER BY NEGLIGENCE 01B M F O1B M F O1B M F O1B N O1B O1B	1 9 2 1: 7 1 2 3 3	9 32 3 3 2 9 1 1 1 12 30 1 11 3 15	2 23 6 4 16 16 6	2 2 19 9 16 2 24 2	1 9 5 2	1 2 12 3 3 8	1 5	1	3	2	1 22 3 136 33 41	8	14	8	6	1
NEGLIGENCE 01B M	1 9 2 1: 7 1 2 3 3	9 32 3 3 2 9 1 1 1 12 30 1 11 3 15	2 23 6 4 16 16 6	2 2 19 9 16 2 24 2	1 9 5 2	1 2 12 3 3 8	1 5	1	3	2	1 22 3 136 33 41	8	14	8	6	1
RAPE 02	1 9 2 1: 7 1 2 3 3	9 32 3 3 2 9 1 1 1 12 30 1 11 3 15	2 23 6 4 16 16 6	2 2 19 9 16 2 24 2	1 9 5 2	1 2 12 3 3 8	1 5	1	3	2	1 22 3 136 33 41	8	14	8	6	1
ROBBERY 03 M	1 9 2 1: 7 1 2 3 3	9 32 3 3 2 9 1 1 1 12 30 1 11 3 15	2 23 6 4 16 16 6	2 2 19 9 16 2 24 2	1 9 5 2	1 2 12 3 3 8	1 5	1	3	2	1 22 3 136 33 41	8	14	8	6	1
ROBBERY 03 M 6 1	1 9 2 1: 7 1 2 3 3	9 32 3 2 9 1 1 1 12 30 1 11 3 15	23 6 4 16 16	2 19 9 16 2 24 2	9 5 2	2 12 3 3	1 5	1	3	2	22 3 136 33 41	61	14		6	1
AGGRAVATED ASSAULT AGGRAVATED ASSAULT O4 F 1 1 1 2 BURGLARY O5 M A F 1 1 2 F ARCENY O6 M A A A B A A B B	1 9 2 1: 7 1 2 3 3	9 32 3 2 9 1 1 1 12 30 1 11 3 15	23 6 4 16 16	2 19 9 16 2 24 2	9 5 2	12 3 3 8	1 5	1	3	2	3 136 33 41	61	14		6	1
AGGRAVATED ASSAULT 04 M 2 4 7 4 F 1 1 3 1 2 BURGLARY 05 M	2 1: 7 1 2 3	3 2 9 1 1 12 30 1 11 3 15	6 4 16 16 6	19 9 16 2 24 2	5 2 8	3 3 8	1	1	1	2	136 33 41			87	6	1
BURGLARY	2 1: 7 1 2 3	3 2 9 1 1 12 30 1 11 3 15	6 4 16 16 6	9 16 2 24 2	5 2 8	3 3 8	1	1	1	2	33 41			87	6	1
BURGLARY 05 M F 1 2 F 1 2 F 1 3 2 3 2 F 3 1 3 MOTOR VEHICLE THEFT 07 M 2 1 1 2 F 1 2 1 1 OTHER ASSAULTS 08 M 7 6 5 6 3 F 3 7 3 3 5 ARSON 09 M F F F F F F F F F F F F	1 2 1: 7 1 2 3 3	2 9 1 1 12 30 1 11 3 15	16 16 6	16 2 24 2	2	3		1			41	32				
LARCENY	1 2 1: 7 1 2 3 3	1 1 1 1 1 1 1 1 1 1 1 1 1 1 1 1 1 1 1	16 16 6	2 24 2	8	3						32				
LARCENY 06	2 1: 7 1 2 3	12 30 1 11 3 15	16 6	24		8	4	7	7		7		3	12	1	
F 3 2 3 2 F 3 1 3 MOTOR VEHICLE THEFT 07 M 2 1 2 F 1 2 1 1 OTHER ASSAULTS 08 M 7 6 5 6 3 F 3 7 3 3 5 ARSON 09 M F	7 1 2 3	1 11 3 15	16 6	2			4	7	_							
MOTOR VEHICLE THEFT 07 M 2 1 2 1 1 2 1 1 0 1 1 0 1 1 1 1 1 1 1 1	2 3	3 15	6		9				7		132	120	19	47	8	
F 1 2 1 1 OTHER ASSAULTS 08 M 7 6 5 6 3 F 3 7 3 3 5 ARSON 09 M	3			2		2	4	1	1	1	62					
OTHER ASSAULTS 08		3 1	2	_	4	1	1		1		40	33	2	16	5	
F 3 7 3 3 5 ARSON 09 M				3	1	1					16					
ARSON 09 M F	15 8	8 47	40	30	12	10	18	13	5	5	230	114	9	195	5	1
FORGERY 10 M 1 F 1 FRAUD 11 M 1	1 1	1 16	17	13	8	7	4	3	2	1	94					
FORGERY 10 M 1 F 1 FRAUD 11 M 1						1					1			1		
FRAUD 11 M																
FRAUD 11 M	1		2	1	2	2	2				11	11	1	5	2	
' 	2	2 2	1	1	1						8					
	2	2 3	2		6	4		1			18	18	3	6		
		2	2	1	2	2					9					
EMBEZZLEMENT 12 M				1							1	3				
F		1		1							2					
STOLEN PROPERTY 13 M 1 1 1	1	3	3	1							10	8	1	5	3	
F 1 1		2	3								7					
VANDALISM 14 M 4 1 1 2 2	1 1	1 16	10	8	5	2	2	1	2		58	28	7	47	1	
F 1 2 2	2	2 7	3	1	4		2		1		25					
WEAPONS 15 M 1 1 2	1 1	1 7	3	5	2	3		1			27	15	5	5	3	
F	1										1					
PROSTITUTION 16 M																
F																
PROSTITUTION 16a M																
F																

											18 Ye	ears of	age a	and ov	er									
01.4001770.477.277		6-									GE	Lan				l						RACE		
CLASSIFICATIONS OF OFFENSES	UCR	SE X	18	19	20	21	22	23	24	25 29	30 34	35 39	40 44	45 49	50 54	55 59	60 64	65 OV	тот	WHT	BLK	IND	ASN	PAC
ASSISTING OR PROMOTING PROSTITUTION	16b	М																						
		F																						
PURCHASING PROSTITUTION	16c	М																						
rneemenen	100	F																						
SEX OFFENSES	17	M							2		5	2	2		2		2		15	2	1	11	1	
		F																						
DRUG/SALE/MAN	180	М			1		1		1	2	6	1			2	1			15	14	4	1		
		F								2	1			1					4					
NARCOTICS	180a	М			1				1		2					1			5	4	3			
		F								1	1								2					
MARIJUANA	180b	М								1									1	2				
		F								1									1					
SYNTHETIC NARC	180c	М								1	3				1				5	4	1			
		F																						
OTHER/NON-NARC	180d	М					1				1	1			1				4	4		1		
		F												1					1					
DRUG/POSSESSION	185	М	4		1	1	1	1	2	5	9	6	4	1	2	2	1	1	41	30	5	22	2	1
		F	1		1					5	3	3	2	3	1				19					
NARCOTICS	185e	М			1					2	4	2	2					1	12	11	2	5		
		F								2			2	1	1				6					
MARIJUANA	185f	М	4					1		1	1	2		1	1	1			12	7	1	8		
		F			1						1	2							4					
SYNTHETIC NARC	185g	М							1	1	2		1						5	4		4		1
		F	1							2				1					4					
OTHER/NON-NARC	185h					1	1		1	1	2	2	1		1	1	1		12	8	2	5	2	
0.44E) NO		F								1	2	1		1					5					
GAMBLING	19	M																						
DOOKWAKING		F																						
BOOKMAKING	19a	M																						
NUMBERS		F																						
HOMBEIG	19b	M																						
OTHER GAMBLING	1.0	F																						
OTTLER OF WIDEHAU	19c	M																						
FAMILY/CHILD	000	F																						
	20	M							_			1			1				2	3		5		
		F							1	1	1	2		1					6					01

												aro or	9											
										A	GE											RACE		
CLASSIFICATIONS OF OFFENSES	UCR	SE X	18	19	20	21	22	23	24	25 29	30 34	35 39	40 44	45 49	50 54	55 59	60 64	65 OV	тот	WHT	BLK	IND	ASN	PAC
DRIVING INFLUENCE	21	М	1	1	6	6	4	2	9	29	33	22	14	16	17	12	6	4	182	157	15	58	6	2
		F		1		1		3	1	11	9	9	7	2	2	4	3	3	56					
LIQUOR LAWS	22	М	1	5	4	1	1		3	9	10	9	2	6	3	5		1	60	19		54	1	
		F	2	3						2	2	1	2	1		1			14					
DRUNKENNESS	23	М			1							1	1						3	2		2		
		F									1								1					
DISORDERLY CONDUCT	24	М		2		1	1	4	2	12	10	7	3	3	4	2	2	2	55	15	4	63	2	1
		F		1	1	2	2	2		4	4	7	2	1		4			30					
VAGRANCY	25	М																						
		F																						
ALL OTHER	26	М	14	8	10	18	10	18	18	131	109	85	55	38	30	40	22	12	618	434	59	352	26	1
		F	2	4	9	2	7	16	5	57	56	36	17	20	11	6	1	5	254					
SUSPICION	27	М																						
		F																						
HUMAN TRAFFICKING/COMMERCI AL SEX ACTS	30	М																						
		F																						
HUMAN TRAFFICKING/INVOLUNTA RY SERVITUDE	31	M																						
		F																						
TOTAL BY SEX		М	40	37	34	51	34	49	76	357	294	245	133	113	95	91	52	27	1728	1132	161	1008	72	7
		F	14	20	23	11	20	30	17	128	127	93	60	45	25	20	9	10	652					
GRAND TOTAL			54	57	57	62	54	79	93	485	421	338	193	158	120	111	61	37	2380	1132	161	1008	72	7

	under	io real	s of age	-										
					AC	3E						RACE		
CLASSIFICATIONS OF OFFENSES	UCR	SEX	Under 10	10-12	13-14	15	16	17	тот	WHT	BLK	IND	ASN	PAC
MURDER/NONNEG MANSLAUGHTER	01A	М												
		F												
MANSLAUGHTER BY NEGLIGENCE	01B	М												
		F												
RAPE	02	М						1	1			1		
		F												
ROBBERY	03	М						2	2	1	1	1		
		F				1			1					
AGGRAVATED ASSAULT	04	М		1	2	1	3		7	4	1	7		
		F			3	2		1	6					
BURGLARY	05	М			1		1	3	5	3		3		
		F			1				1					
LARCENY	06	М	2	3	4	1		3	13	13	1	8	2	
		F		2	3	2	1	3	11					
MOTOR VEHICLE THEFT	07	М										1		
		F					1		1					
OTHER ASSAULTS	08	M	1	3	5	4	2	9	24	17	3	12	2	
		F			1	2	4	3	10					
ARSON	09	М												
		F												
FORGERY	10	М												
		F												
FRAUD	11	М												
		F												
EMBEZZLEMENT	12	М												
		F												
STOLEN PROPERTY	13	М												
		F												
VANDALISM	14	M			2			1	3	2	1	1		
-		F			1				1					
WEAPONS	15	М			,			1	1		1			
		F												
PROSTITUTION	16	М												
		F												
PROSTITUTION	16a	M												
	100	F												
	1		<u> </u>	<u> </u>			L	l						

	under	io rea	rs of age	e										
					AC	GE .						RACE		
CLASSIFICATIONS OF OFFENSES	UCR	SEX	Under 10	10-12	13-14	15	16	17	тот	WHT	BLK	IND	ASN	PAC
ASSISTING OR PROMOTING PROSTITUTION	16b	М												
		F												
PURCHASING PROSTITUTION	16c	М												
		F												
SEX OFFENSES	17	М												
		F												
DRUG/SALE/MAN	180	M			1		1		2	2	1			
		F						1	1					
NARCOTICS	180a	М			1				1	1				
		F												
MARIJUANA	180b	М									1			
		F						1	1					
SYNTHETIC NARC	180c	М												
		F												
OTHER/NON-NARC	180d	М					1		1	1				
		F												
DRUG/POSSESSION	185	М			1	2	4	1	8	9		3	2	
		F			3	2	1		6					
NARCOTICS	185e	М												
		F												
MARIJUANA	185f	М			1	1	4	1	7	8		3	2	
		F			3	2	1		6					
SYNTHETIC NARC	185g	М												
		F												
OTHER/NON-NARC	185h	М				1			1	1				
		F												
GAMBLING	19	М												
		F												
BOOKMAKING	19a	М												
		F												
NUMBERS	19b	М												
		F												
OTHER GAMBLING	19c	М												
		F												
FAMILY/CHILD	20	M												
		F												
							L	L						

			3 or age		AC	3E						RACE		
CLASSIFICATIONS OF OFFENSES	UCR	SEX	Under 10	10-12	13-14	15	16	17	тот	WHT	BLK	IND	ASN	PAC
DRIVING INFLUENCE	21	М				1			1		1			
		F												
LIQUOR LAWS	22	М				1		4	5	6			1	
		F				1		1	2					
DRUNKENNESS	23	М												
		F												
DISORDERLY CONDUCT	24	М				1			1	1				
		F												
VAGRANCY	25	М												
		F												
ALL OTHER	26	М				2	3	6	11	7	3	4	1	
		F					1	3	4					
SUSPICION	27	М												
		F												
CURFEW	28	М												
		F												
RUN-AWAYS	29	М												
		F												
HUMAN TRAFFICKING/COMMERCIAL SEX ACTS	30	М												
		F												
HUMAN TRAFFICKING/INVOLUNTARY SERVITUDE	31	М												
		F												
TOTAL BY SEX		М	3	7	16	13	14	31	84	65	13	41	8	
		F		2	12	10	8	12	44					
GRAND TOTAL			3	9	28	23	22	43	128	65	13	41	8	

MONTHLY RETURN OF ARSON OFFENSES KNOWN TO LAW ENFORCEMENT

1	2	3	4	5	6	7	8
PROPERTY CLASSIFICATION	Offenses Reported or Known to Police (Include Unfounded and attempts)	Unfounded, i.e. False or Baseless Complaints	Number of Actual Offenses (Column 2 Minus Column 3) (Include Attempts)	Total Offenses Cleared by Arrest or Exceptional Means (Include Column 6)	Number of Clearances Involving Only Persons Under 18 Years of Age	Offenses Where Structures Uninhabited, Abandoned, or not Normally in Use	Estimated Value of Property Damage
STRUCTURAL							
A. Single Occupancy Residential: Houses, Townhouses, Duplexes, etc.	2		2	2			
B. Other Residential: Apartments, Tenements, Flats, Hotels, Motels, Inns, Dormitories, Boarding Houses, etc.	4		4	2			\$325,001
C. Storage: Barns, Garages, Warehouses, etc.							
D. Industrial/Manufacturing:							
E. Other Commercial: Stores, Restaurants, Offices, etc.	1		1				\$750,000
F. Community/Public: Churches, Jails, Schools, Colleges, Hosptials, etc.							
G. All Other Structure: Out Buildings, Monuments, Buildings Under Constructions, etc.							
TOTAL STRUCTURAL	7		7	4			\$1,075,001
MOBILE							
H. Motor Vehicles: Automoblies, Trucks, Buses, Motorcycles, etc. UCR Definition							
I. Other Mobile Property: Trailers, Recreational Vehicles, Airplanes, Boats, etc.							
TOTAL MOBILE							
OTHER							
J. TOTAL OTHER Crops, Timber, Fences, Signs, etc.	2		2				\$16,001
TOTAL OTHER	2		2				\$16,001
GRAND TOTAL	9		9	4			\$1,091,002

RETURN A - MONTHLY RETURN OF OFFENSES KNOWN TO POLICE

(1)	(2)	(3)	(4)	(5)	(6)
Classification of Offense	Offenses Reported	Unfounded Offenses	Actual Offenses	Offenses Cleared	Juveniles Only
CRIMINAL HOMICIDE					
MURDER/NONNEG MANSLAUGHTER	4		4	2	1
MANSLAUGHTER BY NEGLIGENCE					
TOTAL	4	1	4	2	1
RAPE					
RAPE	87	2	85	28	7
ATTEMPTS TO COMMIT RAPE	7	1	6		
TOTAL	94	3	91	28	7
ROBBERY		†			
FIREARM	27		27	4	1
KNIFE/CUTTING INSTRUMENT	8	†	8	7	
OTHER DANGEROUS WEAPON	10		10	3	1
STRONG-ARM (HANDS, FISTS)	42	2	40	19	
TOTAL	87	2	85	33	
ASSAULT					
FIREARM	61	1	60	43	3
KNIFE OR CUTTING INSTRUMENT	58	2	56	44	5
OTHER DANGEROUS WEAPON	86	1	85	55	10
HANDS, FIST, FEET, AGGRAVATED	105	1	104	61	1
OTHER ASSAULTS - SIMPLE	776	32	744	424	38
TOTAL	1086	37	1049	627	57
BURGLARY					
FORCIBLE ENTRY	221	†	221	44	2
UNLAWFUL ENTRY - NO FORCE	96	1	95	24	4
ATTEMPTED FORCIBLE ENTRY	19		19	1	
TOTAL	336	1	335	69	6
LARCENY-THEFT		†			
THEFT (EX MOTOR VEHICLE)	1317	26	1291	197	12
TOTAL	1317	26	1291	197	12
MOTOR VEHICLE THEFT		 	,		
AUTOS	198	11	187	33	1
TRUCKS AND BUSES	158	4	154	18	+
OTHER VEHICLES	27	+	27	7	3
TOTAL	383	15	368	58	4
	300	10	550		<u> </u>

PROPERTY STOLEN BY CLASSIFICATION

CLASSIFICATION OF OFFENSES	NUMBER ACTUAL OFFENSES	VALUE OF PROPERTY STOLEN
MURDER/NONNEG MANSLAUGHTER	4	
RAPE	91	
ROBBERY		
HIGHWAY (STREET, ALLEYS, ETC.)	28	\$ 16,890
COMMERCIAL HOUSE	20	\$ 2,215
GAS OR SERVICE STATION	4	\$ 420
CONVENIENCE STORE	3	\$ 279
RESIDENCE	16	\$ 3,994
BANK	2	\$ 8,000
MISCELLANEOUS	12	\$ 21,612
TOTAL ROBBERY	85	\$ 53,410
BURGLARY		
RESIDENCE (DWELLING)		
NIGHT (6PM-6AM)	37	\$ 51,448
DAY (6AM-6PM)	39	\$ 36,794
UNKNOWN	86	\$ 263,654
NON-RESIDENCE (STORE ETC.)		
NIGHT (6PM-6AM)	81	\$ 96,894
DAY (6AM-6PM)	29	\$ 50,583
UNKNOWN	63	\$ 317,340
TOTAL BURGLARY	335	\$ 816,713
LARCENY-THEFT		
\$200 AND OVER	569	\$ 929,060
\$50 TO \$200	257	\$ 25,661
UNDER \$50	465	\$ 7,598
TOTAL	1291	\$ 962,319
6X. NATURE OF LARCENIES UNDER ITEM 6		
POCKET-PICKING	3	\$ 825
PURSE-SNATCHING	2	\$ 1
SHOPLIFTING	296	\$ 95,081
FROM MOTOR VEHICLE	404	\$ 355,482
MOTOR VEHICLE PARTS & ACCESSORIES	89	\$ 19,869
BICYCLES	44	\$ 26,384
FROM BUILDING(EX C&H)	199	\$ 244,465
FROM COIN-OP MACHINES	5	\$ 103
ALL OTHER	249	\$ 220,109
TOTAL LARCENY	1291	\$ 962,319
MOTOR VEHICLE THEFT	368	\$ 2,514,523
STOLEN & RECOVERED LOCALLY	333	\$ 82,445
STOLEN LOCALLY & RECOVERED OTHER	26	\$ 101,000
TOTAL STOLEN OTHER & RECOVERED LOCAL	359	\$ 183,445
STOLEN IN OTHER JURIS & RECOVERED LOCALLY	12	\$ 2,550
TOTAL MOTOR VEHICLE THEFT	368	\$ 2,514,523
GRAND TOTAL	2174	\$ 4,346,965

PROPERTY BY TYPE AND VALUE

Type of Property	Monetary Value of Property	Stolen in Your Jurisdiction
(1)	STOLEN (2)	RECOVERED (3)
CURRENCY, NOTES, ETC.	\$ 200,490	\$ 51,680
JEWELRY & PRECIOUS METALS	\$ 173,818	\$ 2,017
CLOTHING AND FURS	\$ 117,010	\$ 6,946
LOCALLY STOLEN MOTOR VEHICLE	\$ 2,533,680	\$ 2,518,697
OFFICE EQUIPMENT	\$ 138,472	\$ 8,366
TV, RADIOS, CAMERAS, ETC.	\$ 114,940	\$ 4,536
FIREARMS	\$ 83,006	\$ 14,023
HOUSEHOLD GOODS	\$ 86,184	\$ 2,050
CONSUMABLE GOODS	\$ 61,497	\$ 7,816
LIVESTOCK	\$ 100	\$ 100
MISCELLANEOUS	\$ 837,768	\$ 143,135
GRAND TOTAL	\$ 4,346,965	\$ 2,759,366

AGENCY: STATEWIDE Apr-2018

LAW ENFORCEMENT OFFICERS KILLED OR ASSAULTED

		Ту	pe of V	Veapon				Туре	of Assig	ınment			
	Total		Knife or other	Other	Hands, fists,	Two-	One-o	fficer icle	Detect special		Otl	ner	Officer
	assaults by weapon	Firearm	cutting instru- ment	danger -ous weapon	feet, etc.	officer vehicle	Alone	Asst	Alone	Ast	Alone	Asst	assaults cleared
Type of activity	А	В	С	D	Е	F	G	Η	1	J	K	L	М
Responding to disturbance calls (family quarrels, person with firearm, etc.	16		3	2	11		6	10					16
2. Burglaries in progress or pursuing burglary suspects	1			1				1					1
3. Robberies in progress or pursuing robbery suspects													
4. Attempting other arrests	12	1			11	1	1	10					12
5. Civil disorder (riot, mass disobedience, etc.)													
6. Handling, transporting, custody of prisoners	14				14		1	13					14
7. Investigating suspicious persons or circumstances	7			3	4		3	3			1		7
8. Ambush – no warning													
9. Mentally deranged	2				2		1	1					1
10. Traffic pursuits and stops	7			7			2	5					7
11. All other	4	1		1	2	1	3						4
12. TOTAL (1-11)	63	2	3	14	44	2	17	43			1		62
13. Number with person injury	15			2	13								
14. Number without personal injury	48	2	3	12	31								

15. Time of assaults	12 AM	2 AM	4 AM	6 AM	8 AM	10 AM	NOON	2 PM	4 PM	6 PM	8 PM	10 PM	UNK
	3	9	4	6	1	1	1	10	7	5	10	6	

Maria Mania Mania Mania Mania Maria Maria Maria Maria Maria Mania Mania Mania Mania Mania Mania Mania Maria Maria Mania Mania Maria Maria Mania Mania Maria Maria Maria Mania Mania Maria Mari												18 Ye	ears of	age a	and ov	er									
MANSERAMONER MANS	OLA COLFICATIONS OF				1	ı	ı	1	l	Γ		_	Lac	L 40	l 45		l cc		C F				RACE		
MANSLAUGHTER 61	OFFENSES	UCR		18	19	20	21	22	23	24										тот	WHT	BLK	IND	ASN	PAC
MANSLAGHTER BY NEGLIGENCE 10	MURDER/NONNEG MANSLAUGHTER	01A	М											1						1	1				
Neglicience Mathematical Mathem			F																						
RAPÉRANCHE RAPÉRANCH RAPÉRANCHE RAPÉRANCHE RAPÉRANCH RAPÉRANC	MANSLAUGHTER BY NEGLIGENCE	01B	М																						
ROBBERY ROBBER			F																						
ROBERY ROBERY ROBERY ROBERY REPUBLISHED ROBERY ROBE	RAPE	02	М								2			1			1			4	2		2		
Marchan Marc			F																						
ACGRAVATED ASSAULT 14	ROBBERY	03	М	1	1	1	2			1	5	5	4		1	2				23	17	1	11	2	
BURGLARY OF A B B B B B B B B B B B B B B B B B B			F				1				4		2		1					8					
BURGLARY 15	AGGRAVATED ASSAULT	04	М	1	6	6	2	2	2	3	15	20	7	11	3	4	6	2	2	92	47	18	54	5	
Family and transform			F			1			2	1	8	4	6	3	3	1	2		1	32					
LARCENY A	BURGLARY	05	М		1	1			1		8	8	6	3	2	2	1	1		34	23	3	15	2	
MOTOR VEHICLE THEFT OF A 1 2 3 4 1 1 1 1 1 1 1 1 1 1 1 1 1 1 1 1 1 1			F								1	1	1	2	2		1	1		9					
MOTOR VEHICLE THEFT 10	LARCENY	06	М	1	2	1	3		1	5	26	15	17	6	10	3	3			93	110	5	48	4	
OTHER ASSAULTS 88			F		2	3		1	1	2	13	23	13	9	1	5	1			74					
OTHER ASSAULTS 08	MOTOR VEHICLE THEFT	07	М	1	1	1	1		3	3	13	6	2	2			1			34	23	2	10	3	
ARSON O O O O O O O O O O O O			F								3	1								4					
ARSON O	OTHER ASSAULTS	08	М		5	3	4	11	11	7	45	38	25	18	15	17	12	8	1	220	115	19	176	11	1
FORGERY 10 M			F	3	3	5	5	2		8	23	10	18	9	9	3	3	1		102					
FORGERY 10 M N N N N N N N N N N N N	ARSON	09	М						1								1			2	2		1		
FRAUD 11 M			F										1							1					
FRAUD 11 M N N N N N N N N N N N N	FORGERY	10	М								2	2	3		3				1	11	7	4	4	1	
FIND FORM THE FORM TH			F										3		1	1				5					
EMBEZZLEMENT 12 M IN	FRAUD	11	М								2		1	3						6	9	1	4		
F N N N N N N N N N			F				1			1	1	2	1		1	1				8					
STOLEN PROPERTY 13 M R R R R R R R R R R R R	EMBEZZLEMENT	12	М											1						1	3		1		
VANDALISM			F								2			1						3					
VANDALISM 14 M 2 3 2 3 2 4 16 12 5 5 3 2 1 11 12 13 14 15 16 M 16 M 18 M	STOLEN PROPERTY	13	М			1			1		2	1	1	2						8	4		5	1	
WEAPONS 15 M			F							1		1								2					
WEAPONS 15 M	VANDALISM	14	М	2	3		2	3	2	4	16	12	5	5		2	1	1		58	46	6	31	4	
PROSTITUTION 16 M 10 M 11 11 11 11 11 11 12 13 14 15 16 16 17 17 17 18 18 18 18 18 18 18			F			2	1	2	3	2	6	6	2	2		1	2			29					
PROSTITUTION 16 M Image: Month of the content of the	WEAPONS	15	М		1	2		4	1	3	6	2	3	1		2		2		27	22	1	5	1	
PROSTITUTION 16a M 1 1 1 1 1 1 1 1 1 1 1 1 1 1 1 1 1 1			F								1	1								2					
F Image: Control of the co	PROSTITUTION	16	М																						
PROSTITUTION 16a M																									
	PROSTITUTION	16a																							
			F																						

											18 Ye	ears of	age a	ind ov	er									
											GE											RACE		
CLASSIFICATIONS OF OFFENSES	UCR	SE X	18	19	20	21	22	23	24	25 29	30 34	35 39	40 44	45 49	50 54	55 59	60 64	65 OV	тот	WHT	BLK	IND	ASN	PAC
ASSISTING OR PROMOTING PROSTITUTION	16b	M																						
		F																						
PURCHASING PROSTITUTION	16c	М																						
		F																						
SEX OFFENSES	17	М	1								3		2	2	2	3			13	5		9		
		F									1								1					
DRUG/SALE/MAN	180	М	1							3	1		1			1			7	8	1	1	1	
		F							1		1		1	1					4					
NARCOTICS	180a	М									1					1			2	2				
		F																						
MARIJUANA	180b	М	1																1	1			1	
		F											1						1					
SYNTHETIC NARC	180c	М								1									1	1	1			
		F												1					1					
OTHER/NON-NARC	180d	М								2			1						3	4		1		
		F							1		1								2					
DRUG/POSSESSION	185	М	5	5		1	1	3	2	9	10	4	5	1	3	4	4		57	47	6	18	5	1
		F	1	1	4		1	1	2	5	2			1				2	20					
NARCOTICS	185e	М				1			1	3	6		1			2			14	14	1	2	2	
		F			1				1	2	1								5					
MARIJUANA	185f	М	3	4				1			2	3			2	1	3		19	9	2	14		1
		F		1	1			1	1					1				2	7					
SYNTHETIC NARC	185g	М	2	1					1	5		1	4		1				15	15	1		2	
		F					1			1	1								3					
OTHER/NON-NARC	185h	M					1	2		1	2			1		1	1		9	9	2	2	1	
		F	1		2					2									5					
GAMBLING	19	М																						
		F																						
BOOKMAKING	19a	M																						
		F																						
NUMBERS	19b	M																						
OTHER CAME: "::		F																						
OTHER GAMBLING	19c	M																						
EAMIL VICHIL D		F																						
FAMILY/CHILD	20	М		1						1	1	2			1				6	6		10		
		F								2	2	3		1		1	1		10					

										Δ	GE			ila ov								RACE		
CLASSIFICATIONS OF OFFENSES	UCR	SE X	18	19	20	21	22	23	24	25 29	30 34	35 39	40 44	45 49	50 54	55 59	60 64	65 OV	тот	WHT	BLK	IND	ASN	PAC
DRIVING INFLUENCE				19																				
	21	М	4		6	6	3	3	4	36	25	21	14	15	12	12	10	6	177	165	15	59	12	1
LIQUOR LAWS		F	3	1	1	2	4	1		17	17	5	2	9	5	7	1		75					
LIQUOR LAWS	22	М	2	1	2		1	1	2	4	5	9	8	7	8	10	5	4	69	23		60	1	
		F	2		2					2		2	2	2	1	2			15					
DRUNKENNESS	23	М			1		1												2			2		
		F																						
DISORDERLY CONDUCT	24	М		1					2	13	4	3	6	5	1	3	2		40	18		37	3	
		F			2		1			8	2	2		3					18					
VAGRANCY	25	М																						
		F																						
ALL OTHER	26	М	7	13	17	13	9	28	15	91	99	71	47	38	45	27	13	5	538	410	56	259	24	1
		F	3	4	1	7	4	6	13	49	52	21	13	21	7	4	5	2	212					
SUSPICION	27		J	-		,	_	Ü	10	73	52		10	21	,	7	J		212					
	21	М																						
HUMAN		F																						
TRAFFICKING/COMMERCI AL SEX ACTS	30	М																						
		F																						
HUMAN TRAFFICKING/INVOLUNTA																								
RY SERVITUDE	31	М																						
		F																						
TOTAL BY SEX		М	26	41	42	34	35	58	51	299	257	184	137	102	104	86	48	19	1523	1113	138	822	80	4
		F	12	11	21	17	15	14	31	145	126	80	44	56	25	23	9	5	634					
GRAND TOTAL			38	52	63	51	50	72	82	444	383	264	181	158	129	109	57	24	2157	1113	138	822	80	4

	under	18 Year	s or age)										
					AC	BE .						RACE		
CLASSIFICATIONS OF OFFENSES	UCR	SEX	Under 10	10-12	13-14	15	16	17	тот	WHT	BLK	IND	ASN	PAC
MURDER/NONNEG MANSLAUGHTER	01A	М					1		1			1		
		F												
MANSLAUGHTER BY NEGLIGENCE	01B	М												
		F												
RAPE	02	М			1			2	3	1		2		
		F												
ROBBERY	03	М												
		F												
AGGRAVATED ASSAULT	04	М	1	2	5	1	2	2	13	7	1	5	2	
		F				1	1		2					
BURGLARY	05	М			4		4	2	10	4		6		
		F												
LARCENY	06	М			7	2	3		12	4	4	9	1	
		F		1	2	2		1	6					
MOTOR VEHICLE THEFT	07	М		1	1				2	2		4		
	"	F			4				4	_		·		
OTHER ASSAULTS	08	M		2	4	5	4	8	23	19	5	12		
S THE KNOWN BETT		F		1	4	1	2	5	13	10	Ŭ	12		
ARSON	09	M		'	7	1		3	1			1		
, wood		F				•						·		
FORGERY	10	M												
IONOLINI		F												
FRAUD	11	М								1				
TWO	''	F					1		1	'				
EMBEZZLEMENT	12	M					<u> </u>		'					
LINDEZZELIMENT	12	F												
STOLEN PROPERTY	13	M												
SIOLEN PROPERTY	13													
VANDALISM	4.4	F		4	1			4	F	1	4	0		
VAINDEISIN	14	M		1	1		2	1	5	1	1	3		
WEADONE	 	F		4		0			0			4		
WEAPONS	15	M		1		2			3	2		1		
PROGETITUTION		F												
PROSTITUTION	16	M												
		F												
PROSTITUTION	16a	M												
		F												

			3 Or age		AC	3E						RACE		
CLASSIFICATIONS OF OFFENSES	UCR	SEX	Under 10	10-12	13-14		16	17	тот	WHT	BLK	IND	ASN	PAC
ASSISTING OR PROMOTING PROSTITUTION	16b	М												
		F												
PURCHASING PROSTITUTION	16c	М												
		F												
SEX OFFENSES	17	М			4	1		1	6	7				
		F			1				1					
DRUG/SALE/MAN	180	М					2	1	3	2		1		
		F												
NARCOTICS	180a	М												
		F												
MARIJUANA	180b	М					2	1	3	2		1		
		F												
SYNTHETIC NARC	180c	М												
		F												
OTHER/NON-NARC	180d	М												
		F												
DRUG/POSSESSION	185	М			3	2	1	2	8	7		4	1	
		F		1	1	2			4					
NARCOTICS	185e	М												
		F												
MARIJUANA	185f	М			2	2	1	2	7	5		3	1	
		F			1	1			2					
SYNTHETIC NARC	185g	М												
		F												
OTHER/NON-NARC	185h	М			1				1	2		1		
		F		1		1			2					
GAMBLING	19	М												
		F												
BOOKMAKING	19a	М												
		F												
NUMBERS	19b	М												
		F												
OTHER GAMBLING	19c	М												
		F												
FAMILY/CHILD	20	М												
		F												

			3 or age		AC	3E						RACE		
CLASSIFICATIONS OF OFFENSES	UCR	SEX	Under 10	10-12	13-14	15	16	17	тот	WHT	BLK	IND	ASN	PAC
DRIVING INFLUENCE	21	М					1	2	3	4				
		F						1	1					
LIQUOR LAWS	22	М				1			1			3	1	
		F			1			2	3					
DRUNKENNESS	23	М												
		F												
DISORDERLY CONDUCT	24	М												
		F												
VAGRANCY	25	М												
		F												
ALL OTHER	26	М			3	4	2	3	12	10	3	3		
		F			1	3			4					
SUSPICION	27	М												
		F												
CURFEW	28	М												
		F												
RUN-AWAYS	29	М												
		F												
HUMAN TRAFFICKING/COMMERCIAL SEX ACTS	30	М												
		F												
HUMAN TRAFFICKING/INVOLUNTARY SERVITUDE	31	М												
		F												
TOTAL BY SEX		М	1	7	33	19	22	24	106	71	14	55	5	
		F		3	14	9	4	9	39					
GRAND TOTAL			1	10	47	28	26	33	145	71	14	55	5	

MONTHLY RETURN OF ARSON OFFENSES KNOWN TO LAW ENFORCEMENT

1	2	3	4	5	6	7	8
PROPERTY CLASSIFICATION	Offenses Reported or Known to Police (Include Unfounded and attempts)	Unfounded, i.e. False or Baseless Complaints	Number of Actual Offenses (Column 2 Minus Column 3) (Include Attempts)	Total Offenses Cleared by Arrest or Exceptional Means (Include Column 6)	Number of Clearances Involving Only Persons Under 18 Years of Age	Offenses Where Structures Uninhabited, Abandoned, or not Normally in Use	Estimated Value of Property Damage
STRUCTURAL							
A. Single Occupancy Residential: Houses, Townhouses, Duplexes, etc.	3		3	2			\$101
B. Other Residential: Apartments, Tenements, Flats, Hotels, Motels, Inns, Dormitories, Boarding Houses, etc.	2		2	1			\$25,250
C. Storage: Barns, Garages, Warehouses, etc.							
D. Industrial/Manufacturing:							
E. Other Commercial: Stores, Restaurants, Offices, etc.							
F. Community/Public: Churches, Jails, Schools, Colleges, Hosptials, etc.	1		1	1	1	1	\$500
G. All Other Structure: Out Buildings, Monuments, Buildings Under Constructions, etc.	1		1			1	
TOTAL STRUCTURAL	7		7	4	1	2	\$25,851
MOBILE							
H. Motor Vehicles: Automoblies, Trucks, Buses, Motorcycles, etc. UCR Definition	3		3	1			\$16,311
I. Other Mobile Property: Trailers, Recreational Vehicles, Airplanes, Boats, etc.	1		1				
TOTAL MOBILE	4		4	1			\$16,311
OTHER							
J. TOTAL OTHER Crops, Timber, Fences, Signs, etc.	1		1				
TOTAL OTHER	1		1				
GRAND TOTAL	12		12	5	1	2	\$42,162

RETURN A - MONTHLY RETURN OF OFFENSES KNOWN TO POLICE

(1)	(2)	(3)	(4)	(5)	(6)
Classification of Offense	Offenses Reported	Unfounded Offenses	Actual Offenses	Offenses Cleared	Juveniles Only
CRIMINAL HOMICIDE					
MURDER/NONNEG MANSLAUGHTER	3		3	2	
MANSLAUGHTER BY NEGLIGENCE					
TOTAL	3		3	2	
RAPE					
RAPE	90	6	84	16	2
ATTEMPTS TO COMMIT RAPE	16		16		
TOTAL	106	6	100	16	2
ROBBERY					
FIREARM	10	1	9	5	
KNIFE/CUTTING INSTRUMENT	12		12	6	
OTHER DANGEROUS WEAPON	10		10	8	1
STRONG-ARM (HANDS, FISTS)	39	1	38	14	
TOTAL	71	2	69	33	1
ASSAULT					
FIREARM	71		71	36	
KNIFE OR CUTTING INSTRUMENT	71	1	70	49	6
OTHER DANGEROUS WEAPON	134		134	77	6
HANDS, FIST, FEET, AGGRAVATED	103		103	72	2
OTHER ASSAULTS - SIMPLE	837	22	815	513	37
TOTAL	1216	23	1193	747	51
BURGLARY					
FORCIBLE ENTRY	202		202	30	3
UNLAWFUL ENTRY - NO FORCE	100	3	97	13	
ATTEMPTED FORCIBLE ENTRY	13		13	2	1
TOTAL	315	3	312	45	4
LARCENY-THEFT					
THEFT (EX MOTOR VEHICLE)	1430	20	1410	252	13
TOTAL	1430	20	1410	252	13
MOTOR VEHICLE THEFT					
AUTOS	175	6	169	29	2
TRUCKS AND BUSES	102	2	100	17	1
OTHER VEHICLES	41		41	7	3
TOTAL	318	8	310	53	6
GRAND TOTAL	3459	62	3397	1148	77

PROPERTY STOLEN BY CLASSIFICATION

CLASSIFICATION OF OFFENSES	NUMBER ACTUAL OFFENSES	VALUE OF PROPERTY STOLEN
MURDER/NONNEG MANSLAUGHTER	3	
RAPE	100	
ROBBERY		
HIGHWAY (STREET, ALLEYS, ETC.)	36	\$ 46,015
COMMERCIAL HOUSE	5	\$ 1,265
GAS OR SERVICE STATION	1	\$ 81
CONVENIENCE STORE	1	\$ 5
RESIDENCE	7	\$ 1,461
BANK	3	\$ 1,143
MISCELLANEOUS	16	\$ 4,450
TOTAL ROBBERY	69	\$ 54,420
BURGLARY		
RESIDENCE (DWELLING)		
NIGHT (6PM-6AM)	49	\$ 45,060
DAY (6AM-6PM)	56	\$ 149,309
UNKNOWN	106	\$ 417,645
NON-RESIDENCE (STORE ETC.)		
NIGHT (6PM-6AM)	47	\$ 59,330
DAY (6AM-6PM)	15	\$ 13,306
UNKNOWN	39	\$ 123,556
TOTAL BURGLARY	312	\$ 808,206
LARCENY-THEFT		
\$200 AND OVER	652	\$ 1,259,704
\$50 TO \$200	287	\$ 29,513
UNDER \$50	471	\$ 45,202
TOTAL	1410	\$ 1,334,419
6X. NATURE OF LARCENIES UNDER ITEM 6		
POCKET-PICKING	8	\$ 1,962
PURSE-SNATCHING	2	\$ 431
SHOPLIFTING	316	\$ 65,171
FROM MOTOR VEHICLE	401	\$ 360,742
MOTOR VEHICLE PARTS & ACCESSORIES	93	\$ 272,024
BICYCLES	90	\$ 41,826
FROM BUILDING(EX C&H)	179	\$ 172,696
FROM COIN-OP MACHINES	26	\$ 11,574
ALL OTHER	295	\$ 407,993
TOTAL LARCENY	1410	\$ 1,334,419
MOTOR VEHICLE THEFT	310	\$ 1,797,582
STOLEN & RECOVERED LOCALLY	255	\$ 18,247
STOLEN LOCALLY & RECOVERED OTHER	14	\$ 1,000
TOTAL STOLEN OTHER & RECOVERED LOCAL	269	\$ 19,247
STOLEN IN OTHER JURIS & RECOVERED LOCALLY	5	
TOTAL MOTOR VEHICLE THEFT	310	\$ 1,797,582
GRAND TOTAL	2203	\$ 3,994,627

AGENCY: STATEWIDE May-2018

PROPERTY BY TYPE AND VALUE

Type of Property	Monetary Value of Property	Stolen in Your Jurisdiction
(1)	STOLEN (2)	RECOVERED (3)
CURRENCY, NOTES, ETC.	\$ 104,572	\$ 3,891
JEWELRY & PRECIOUS METALS	\$ 321,713	\$ 13,045
CLOTHING AND FURS	\$ 124,758	\$ 5,291
LOCALLY STOLEN MOTOR VEHICLE	\$ 1,933,573	\$ 1,527,981
OFFICE EQUIPMENT	\$ 101,875	\$ 8,654
TV, RADIOS, CAMERAS, ETC.	\$ 124,686	\$ 7,970
FIREARMS	\$ 93,346	\$ 15,261
HOUSEHOLD GOODS	\$ 46,568	\$ 1,949
CONSUMABLE GOODS	\$ 40,558	\$ 4,108
LIVESTOCK		
MISCELLANEOUS	\$ 1,102,978	\$ 152,079
GRAND TOTAL	\$ 3,994,627	\$ 1,740,229

AGENCY: STATEWIDE May-2018

LAW ENFORCEMENT OFFICERS KILLED OR ASSAULTED

		Ту	pe of W	/eapon				Туре	of Assig	ınment			
	Total assaults by	Firearm	Knife or other cutting instru-	Other danger -ous	Hands, fists, feet, etc.	Two- officer	One-o veh	ifficer icle	Detect special		Oti	ner Asst	Officer assaults cleared
	weapon		ment	weapon									
Type of activity	A	В	С	D	Е	F	G	Н		J	K	L	М
Responding to disturbance calls (family quarrels, person with firearm, etc.	14		2		12		6	8					14
2. Burglaries in progress or pursuing burglary suspects													
3. Robberies in progress or pursuing robbery suspects													
4. Attempting other arrests	12			5	7		1	11					11
5. Civil disorder (riot, mass disobedience, etc.)													
6. Handling, transporting, custody of prisoners	10				10		1	8			1		9
7. Investigating suspicious persons or circumstances	3			1	2			3					3
8. Ambush – no warning													
9. Mentally deranged	3		1		2			3					3
10. Traffic pursuits and stops	6			4	2		1	5					6
11. All other	4			1	3			4					2
12. TOTAL (1-11)	52		3	11	38		9	42			1		48
13. Number with person injury	10			2	8								
14. Number without personal injury	42		3	9	30								

15. Time of assaults	12 AM	2 AM	4 AM	6 AM	8 AM	10 AM	NOON	2 PM	4 PM	6 PM	8 PM	10 PM	UNK
	6	4	10	1	1	4		4	5	6	5	6	

CLASSIFICATIONS OF OFFENSES MURDER/NONNEG MANSLAUGHTER MANSLAUGHTER BY NEGLIGENCE	UCR 01A	SE X	18	19	-					Α	GE											RACE		
OFFENSES MURDER/NONNEG MANSLAUGHTER MANSLAUGHTER BY		Х	18	19																				
MANSLAUGHTER MANSLAUGHTER BY	01A	М		_	20	21	22	23	24	25 29	30 34	35 39	40 44	45 49	50 54	55 59	60 64	65 OV	тот	WHT	BLK	IND	ASN	PAC
			1	1		1	1					1							5	2	2	2		
		F										1							1					
	01B	М																						
		F																						
RAPE	02	М				1		1		1	2	1	1		1	1	1		10	3	2	5		
		F																						
ROBBERY	03	М	2	1		1	1		1	8	2	2		1					19	9	4	12	6	
		F	1	2				1	1	1	1	3	1	1					12					
AGGRAVATED ASSAULT	04	М	5	6	3	3	4	2	4	30	24	21	9	5	9	5	3	2	135	57	11	91	12	
		F	3			1				7	9	6	3	1	1	4		1	36					
BURGLARY	05	М		1				2		4	4	7	4	1	2				25	16	5	7	2	
		F						1		1	1				1	1			5					
LARCENY	06	М	6	5	3	1	5	4	8	34	12	23	11	9	6	6	1		134	119	14	66	8	
		F	1	4	2		2	3	2	13	15	10	7	5	4	1	3	1	73					
MOTOR VEHICLE THEFT	07	М	1		1	1	2	1	2	12	4	4	2	2					32	23	3	11	5	
		F			1	1	1			3	2		1	1					10					
OTHER ASSAULTS	08	М	3	6	9	12	5	8	11	46	42	52	27	21	15	9	5	3	274	139	26	220	20	
		F	2	3	6	4	2	2	7	22	21	21	17	8	4	7	4	1	131					
ARSON	09	М																		2				
		F										2							2					
FORGERY	10	М								4	1	2	1	4	1				13	12	4	5	1	
		F					1			1	2	3	2						9					
FRAUD	11	М		1						1	3	1	1	2		1		1	11	13	1	2		
		F								2	1	1	1						5					
EMBEZZLEMENT	12	М								1					1				2	1	1		1	
		F		1															1					
STOLEN PROPERTY	13	М				2			1	3	2	1							9	4	3	3	1	
		F	1							1									2					
VANDALISM	14	М	3		3	1	1	4	2	11	17	7	1	4	1	3	1		59	32	9	32	10	
		F	2	2	1		1	1	3	6	2	2	1	2	1				24					
WEAPONS	15	М	1	2	1	1	1	2	4	10	3	3	2	1			1	1	33	20	5	9	3	
		F								2	2								4					
PROSTITUTION	16	М																						
		F																						
PROSTITUTION	16a	М																						
		F																						

		18 Years of age and over																						
			AGE															RACE						
CLASSIFICATIONS OF OFFENSES	UCR	SE X	18	19	20	21	22	23	24	25 29	30 34	35 39	40 44	45 49	50 54	55 59	60 64	65 OV	тот	WHT	BLK	IND	ASN	PAC
ASSISTING OR PROMOTING PROSTITUTION	16b	М																						
		F																						
PURCHASING PROSTITUTION	16c	М																						
		F																						
SEX OFFENSES	17	М		1				1		2	3	1	1	3	2	3	1		18	6	2	10		
		F																						
DRUG/SALE/MAN	180	М						1	2		1	1	2	1		1			9	10		2		
		F				1	1			1									3					
NARCOTICS	180a	М						1				1		1		1			4	4				
		F																						
MARIJUANA	180b	М																				1		
		F								1									1					
SYNTHETIC NARC	180c	М							2										2	2		1		
		F					1												1					
OTHER/NON-NARC	180d	М									1		2						3	4				
		F				1													1					
DRUG/POSSESSION	185	М			3	3	1	1	4	5	9	5	2	3	2	3		1	42	38	2	22	3	
		F	1	2	1			2		6	4	3	1	1	2				23					
NARCOTICS	185e	М								3	1	3	1	1	2	1			12	14		5		
		F	1					1		3	2								7					
MARIJUANA	185f	М			1				1	1	2			1		1		1	8	4		9		
		F		1	1						1		1		1				5					
SYNTHETIC NARC	185g	М			1	1	1		1	1	2	1		1					9	7	1	4		
		F		1							1	1							3					
OTHER/NON-NARC	185h	М			1	2		1	2		4	1	1			1			13	13	1	4	3	
		F						1		3		2		1	1				8					
GAMBLING	19	М																						
		F																						
BOOKMAKING	19a	М																						
		F																						
NUMBERS	19b	М																						
		F																						
OTHER GAMBLING	19c	М																						
	1																							
		F								L														
FAMILY/CHILD	20	F M					1			1			1	1			1		5	1		14	1	

		To Found of ago and over																							
			AGE															RACE							
CLASSIFICATIONS OF OFFENSES	UCR	SE X	18	19	20	21	22	23	24	25 29	30 34	35 39	40 44	45 49	50 54	55 59	60 64	65 OV	тот	WHT	BLK	IND	ASN	PAC	
DRIVING INFLUENCE	21	М	1	4	5	6	4	7	12	38	28	20	14	18	10	14	3	4	188	169	14	70	17		
		F	3	1	2	1	4	3	4	21	13	11	8	2	4	3	1	1	82						
LIQUOR LAWS	22	М	1	1	3	1		1	1	6	4	4	5	3	4	7	3		44	13		50	1		
		F	1		2					2	4	1	4	4	1	1			20						
DRUNKENNESS	23	М			1						3	7							11			13			
		F									2								2						
DISORDERLY CONDUCT	24	М	1	1	2		2	2	3	11	13	2	3	6		4	3		53	21	4	50	3		
		F		2			1	2		4	7	2	3	3	1				25						
VAGRANCY	25	М															1		1	1		1			
		F												1					1						
ALL OTHER	26	М	5	11	13	19	17	14	26	133	140	97	55	60	34	23	39	16	702	505	66	367	36		
		F	2	2	7	7	5	10	12	62	59	46	20	9	16	8	6	1	272						
SUSPICION	27	М																							
		F																							
HUMAN TRAFFICKING/COMMERCI AL SEX ACTS	30	М																							
		F																							
HUMAN TRAFFICKING/INVOLUNTA RY SERVITUDE	31	31	M																						
		F																							
TOTAL BY SEX		М	30	41	47	53	45	51	81	361	317	262	142	145	88	80	63	28	1834	1216	178	1064	130		
		F	17	19	22	15	18	25	31	157	147	112	73	38	35	25	14	6	754						
GRAND TOTAL			47	60	69	68	63	76	112	518	464	374	215	183	123	105	77	34	2588	1216	178	1064	130		

	under	10 Teal	s or age	-										
			Under		AGE							RACE		
CLASSIFICATIONS OF OFFENSES	UCR	SEX	10	10-12	13-14	15	16	17	тот	WHT	BLK	IND	ASN	PAC
MURDER/NONNEG MANSLAUGHTER	01A	М												
		F												
MANSLAUGHTER BY NEGLIGENCE	01B	М												
		F												
RAPE	02	М			2	1			3	3				
		F												
ROBBERY	03	М		1					1			1		
		F												
AGGRAVATED ASSAULT	04	М	1	3	4	2	2	2	14	5	1	7	3	
, , , , , , , , , , , , , , , , , , , ,		F	•	1	·	_		1	2	Ĭ		·	ŭ	
BUDGLADY	05			<u> </u>	2	3						0		
BURGLARY	05	M				3		1	6	2	2	2		
		F												
LARCENY	06	М		3	2	4	3	3	15	12	4	4	1	
		F			2		2	2	6					
MOTOR VEHICLE THEFT	07	М	1		3		1		5	6		1		
		F			1	1			2					
OTHER ASSAULTS	08	М		2	5	2	5	6	20	10	7	10	2	
		F		1	1	5	2		9					
ARSON	09	М										2		
		F	2						2					
FORGERY	10	М												
		F												
FRAUD	11	М								1				
		F				1			1					
EMBEZZLEMENT	12	M												
	'-	F												
CTOLEN PROPERTY	40													
STOLEN PROPERTY	13	M _												
		F												
VANDALISM	14	М	1	2	3	2	1	1	10	7	1	4		
		F				1	1		2					
WEAPONS	15	М												
		F												
PROSTITUTION	16	М												
		F												
PROSTITUTION	16a	М												
		F												

	under	18 Year	s of age	•										
					AC	3E						RACE		
CLASSIFICATIONS OF OFFENSES	UCR	SEX	Under 10	10-12	13-14	15	16	17	тот	WHT	BLK	IND	ASN	PAC
ASSISTING OR PROMOTING PROSTITUTION	16b	М												
		F												
PURCHASING PROSTITUTION	16c	М												
		F												
SEX OFFENSES	17	М			2	1	1	1	5	1		4		
		F												
DRUG/SALE/MAN	180	М												
		F												
NARCOTICS	180a	М												
		F												
MARIJUANA	180b	М												
		F												
SYNTHETIC NARC	180c	М												
		F												
OTHER/NON-NARC	180d	М												
		F												
DRUG/POSSESSION	185	М				2	1	1	4	5	2	1	1	
		F		1	3		1		5					
NARCOTICS	185e	M			J				ŭ					
		F												
MARIJUANA	185f	М				1	1	1	3	3	2	1	1	
		F		1	3				4					
SYNTHETIC NARC	185g													
		F												
OTHER/NON-NARC	185h					1			1	2				
		F					1		1					
GAMBLING	19	М												
		F												
BOOKMAKING	19a	M												
	.50	F												
NUMBERS	19b	М												
		F												
OTHER GAMBLING	19c	М												
	'30	F												
			i l											
FAMILY/CHILD	20	М												

			3 or age		AC	3E						RACE		
CLASSIFICATIONS OF OFFENSES	UCR	SEX	Under 10	10-12	13-14	15	16	17	тот	WHT	BLK	IND	ASN	PAC
DRIVING INFLUENCE	21	М						1	1	1				
		F												
LIQUOR LAWS	22	М					2	1	3	1		9		
		F			2	2	1	2	7					
DRUNKENNESS	23	М												
		F												
DISORDERLY CONDUCT	24	М						1	1	1	1			
		F						1	1					
VAGRANCY	25	М												
		F												
ALL OTHER	26	М	1		1	4	3	5	14	10	3	3	2	
		F		1	1	1		1	4					
SUSPICION	27	М												
		F												
CURFEW	28	М												
		F												
RUN-AWAYS	29	М												
		F												
HUMAN TRAFFICKING/COMMERCIAL SEX ACTS	30	М												
		F												
HUMAN TRAFFICKING/INVOLUNTARY SERVITUDE	31	М												
		F												
TOTAL BY SEX		М	4	11	24	21	19	23	102	65	21	48	9	
		F	2	4	10	11	7	7	41					
GRAND TOTAL			6	15	34	32	26	30	143	65	21	48	9	

MONTHLY RETURN OF ARSON OFFENSES KNOWN TO LAW ENFORCEMENT

1	2	3	4	5	6	7	8
PROPERTY CLASSIFICATION	Offenses Reported or Known to Police (Include Unfounded and attempts)	Unfounded, i.e. False or Baseless Complaints	Number of Actual Offenses (Column 2 Minus Column 3) (Include Attempts)	Total Offenses Cleared by Arrest or Exceptional Means (Include Column 6)	Number of Clearances Involving Only Persons Under 18 Years of Age	Offenses Where Structures Uninhabited, Abandoned, or not Normally in Use	Estimated Value of Property Damage
STRUCTURAL							
A. Single Occupancy Residential: Houses, Townhouses, Duplexes, etc.	2		2	2			\$25
B. Other Residential: Apartments, Tenements, Flats, Hotels, Motels, Inns, Dormitories, Boarding Houses, etc.	4		4	1			\$361,030
C. Storage: Barns, Garages, Warehouses, etc.	2		2	1	1		\$1,354
D. Industrial/Manufacturing:							
E. Other Commercial: Stores, Restaurants, Offices, etc.							
F. Community/Public: Churches, Jails, Schools, Colleges, Hosptials, etc.							
G. All Other Structure: Out Buildings, Monuments, Buildings Under Constructions, etc.	2		2	1		1	\$50
TOTAL STRUCTURAL	10		10	5	1	1	\$362,459
MOBILE							
H. Motor Vehicles: Automoblies, Trucks, Buses, Motorcycles, etc. UCR Definition	1		1				
I. Other Mobile Property: Trailers, Recreational Vehicles, Airplanes, Boats, etc.	1		1				
TOTAL MOBILE	2		2				
OTHER							
J. TOTAL OTHER Crops, Timber, Fences, Signs, etc.	4		4				
TOTAL OTHER	4		4				
GRAND TOTAL	16		16	5	1	1	\$362,459

RETURN A - MONTHLY RETURN OF OFFENSES KNOWN TO POLICE

(1)	(2)	(3)	(4)	(5)	(6)
Classification of Offense	Offenses Reported	Unfounded Offenses	Actual Offenses	Offenses Cleared	Juveniles Only
CRIMINAL HOMICIDE					
MURDER/NONNEG MANSLAUGHTER	5	2	3	6	
MANSLAUGHTER BY NEGLIGENCE					
TOTAL	5	2	3	6	
RAPE					
RAPE	84	5	79	17	4
ATTEMPTS TO COMMIT RAPE	9	2	7	3	1
TOTAL	93	7	86	20	5
ROBBERY					
FIREARM	8		8	1	
KNIFE/CUTTING INSTRUMENT	7		7	7	
OTHER DANGEROUS WEAPON	13		13	8	
STRONG-ARM (HANDS, FISTS)	47	2	45	21	
TOTAL	75	2	73	37	
ASSAULT					
FIREARM	83		83	37	2
KNIFE OR CUTTING INSTRUMENT	79		79	58	1
OTHER DANGEROUS WEAPON	95	2	93	62	4
HANDS, FIST, FEET, AGGRAVATED	115		115	89	6
OTHER ASSAULTS - SIMPLE	823	18	805	504	31
TOTAL	1195	20	1175	750	44
BURGLARY					
FORCIBLE ENTRY	210	2	208	29	6
UNLAWFUL ENTRY - NO FORCE	96	2	94	16	
ATTEMPTED FORCIBLE ENTRY	15		15	1	
TOTAL	321	4	317	46	6
LARCENY-THEFT					
THEFT (EX MOTOR VEHICLE)	1578	33	1545	237	12
TOTAL	1578	33	1545	237	12
MOTOR VEHICLE THEFT					
AUTOS	227	11	216	43	2
TRUCKS AND BUSES	70		70	15	
OTHER VEHICLES	38		38	8	1
TOTAL	335	11	324	66	3
GRAND TOTAL	3602	79	3523	1162	70

PROPERTY STOLEN BY CLASSIFICATION

CLASSIFICATION OF OFFENSES	NUMBER ACTUAL OFFENSES	VALUE OF PROPERTY STOLEN
MURDER/NONNEG MANSLAUGHTER	3	
RAPE	86	\$ 2,725
ROBBERY		
HIGHWAY (STREET, ALLEYS, ETC.)	26	\$ 5,281
COMMERCIAL HOUSE	13	\$ 1,372
GAS OR SERVICE STATION		
CONVENIENCE STORE	3	\$ 313
RESIDENCE	11	\$ 16,647
BANK	1	\$ 500
MISCELLANEOUS	19	\$ 21,688
TOTAL ROBBERY	73	\$ 45,801
BURGLARY		
RESIDENCE (DWELLING)		
NIGHT (6PM-6AM)	41	\$ 203,691
DAY (6AM-6PM)	54	\$ 156,761
UNKNOWN	90	\$ 311,869
NON-RESIDENCE (STORE ETC.)		
NIGHT (6PM-6AM)	52	\$ 41,679
DAY (6AM-6PM)	31	\$ 35,743
UNKNOWN	49	\$ 315,568
TOTAL BURGLARY	317	\$ 1,065,311
LARCENY-THEFT		
\$200 AND OVER	714	\$ 1,414,307
\$50 TO \$200	304	\$ 31,425
UNDER \$50	527	\$ 6,561
TOTAL	1545	\$ 1,452,293
6X. NATURE OF LARCENIES UNDER ITEM 6		
POCKET-PICKING	4	\$ 1,250
PURSE-SNATCHING	1	\$ 200
SHOPLIFTING	324	\$ 53,756
FROM MOTOR VEHICLE	440	\$ 389,794
MOTOR VEHICLE PARTS & ACCESSORIES	74	\$ 30,821
BICYCLES	132	\$ 79,083
FROM BUILDING(EX C&H)	191	\$ 171,947
FROM COIN-OP MACHINES	6	\$ 74
ALL OTHER	373	\$ 725,368
TOTAL LARCENY	1545	\$ 1,452,293
MOTOR VEHICLE THEFT	324	\$ 1,783,461
STOLEN & RECOVERED LOCALLY	303	\$ 217,300
STOLEN LOCALLY & RECOVERED OTHER	14	
TOTAL STOLEN OTHER & RECOVERED LOCAL	317	\$ 217,300
STOLEN IN OTHER JURIS & RECOVERED LOCALLY	8	
TOTAL MOTOR VEHICLE THEFT	324	\$ 1,783,461
GRAND TOTAL	2349	\$ 4,349,591

PROPERTY BY TYPE AND VALUE

Type of Property	Monetary Value of Property	Stolen in Your Jurisdiction
(1)	STOLEN (2)	RECOVERED (3)
CURRENCY, NOTES, ETC.	\$ 176,051	\$ 14,901
JEWELRY & PRECIOUS METALS	\$ 164,623	\$ 4,730
CLOTHING AND FURS	\$ 219,610	\$ 18,647
LOCALLY STOLEN MOTOR VEHICLE	\$ 1,929,228	\$ 1,857,401
OFFICE EQUIPMENT	\$ 144,439	\$ 6,826
TV, RADIOS, CAMERAS, ETC.	\$ 75,372	\$ 12,161
FIREARMS	\$ 80,039	\$ 9,010
HOUSEHOLD GOODS	\$ 55,860	\$ 3,380
CONSUMABLE GOODS	\$ 49,698	\$ 5,300
LIVESTOCK		
MISCELLANEOUS	\$ 1,454,671	\$ 162,624
GRAND TOTAL	\$ 4,349,591	\$ 2,094,980

LAW ENFORCEMENT OFFICERS KILLED OR ASSAULTED

		Ту	pe of V	/eapon				Туре	of Assig	ınment			
	Total		Knife or other	Other .	Hands, fists,	Two-	One-o		Detect special	tive or assign.	Oti	her	Officer
	assaults by weapon	Firearm	cutting instru- ment	danger -ous weapon	feet, etc.	officer vehicle	Alone	Asst	Alone	Ast	Alone	Asst	assaults cleared
Type of activity	А	В	С	Δ	ш	F	G	Ι	T	J	K	L	M
Responding to disturbance calls (family quarrels, person with firearm, etc.	23				23		5	18					23
2. Burglaries in progress or pursuing burglary suspects													
3. Robberies in progress or pursuing robbery suspects													
4. Attempting other arrests	10	2	2		6		2	8					10
5. Civil disorder (riot, mass disobedience, etc.)													
6. Handling, transporting, custody of prisoners	5				5	1		4					5
7. Investigating suspicious persons or circumstances	3			1	2		2	1					3
8. Ambush – no warning													
9. Mentally deranged	2			1	1		1		1				2
10. Traffic pursuits and stops	3			2	1		1	2					3
11. All other	3		2		1	2	1						2
12. TOTAL (1-11)	49	2	4	4	39	3	12	33	1				48
13. Number with person injury	10			1	9								
14. Number without personal injury	39	2	4	3	30								

15. Time of assaults	12 AM	2 AM	4 AM	6 AM	8 AM	10 AM	NOON	2 PM	4 PM	6 PM	8 PM	10 PM	UNK
	5	5	2	4	4	1	5	1	4	3	7	8	

											18 Ye	ears of	age a	and ov	er									
OLASSIFICATIONS OF		6		1	ı	ı	ı	l	Γ	_	GE	Lac	L 40	L 45		l cc		C F				RACE		
CLASSIFICATIONS OF OFFENSES	UCR	SE X	18	19	20	21	22	23	24	25 29	30 34	35 39	40 44	45 49	50 54	55 59	60 64	65 OV	тот	WHT	BLK	IND	ASN	PAC
MURDER/NONNEG MANSLAUGHTER	01A	М					1				1								2	1	1	1		
		F										1							1					
MANSLAUGHTER BY NEGLIGENCE	01B	М																						
		F																						
RAPE	02	М		1			1		1	2	1	1	1	1	1	2			12	2	1	9		
		F																						
ROBBERY	03	М				2			1	8	7	5	3	2	2	1	2		33	15	8	12		1
		F									1	1		1					3					
AGGRAVATED ASSAULT	04	М	2	4	2	1	2		1	31	19	25	11	15	11	5	6		135	71	16	88	4	
		F	2		2		2	1		13	8	5	4	1	2	3		1	44					
BURGLARY	05	М		1	1	1	1	4	1	7	6	3	1	1	2	1			30	19	3	12	1	
		F								1	2	1	1						5					
LARCENY	06	М		1	5	4	4	2	6	27	18	15	10	11	7	5	3		118	105	16	67	8	
		F	1	5	3	2	2	2	5	13	18	11	5	6	2	2	1		78					
MOTOR VEHICLE THEFT	07	М	1		1	1		1	3	12	8	7	1	2	1				38	31	4	16	9	
		F		1		1	1			12	4	1	1		1				22					
OTHER ASSAULTS	08	М	1	7	7	6	5	10	6	48	47	47	25	14	17	12	5	4	261	125	35	212	9	3
		F	1	2	5	3	6	3	8	26	22	16	9	12	2	5	3		123					
ARSON	09	М																						
		F																						
FORGERY	10	М					1				1			1		1			4	4	2	1		
		F									1	1			1				3					
FRAUD	11	М							1	1		1	2			1		1	7	8	2	3		
		F	1							3			1			1			6					
EMBEZZLEMENT	12	М	1	2															3	5			2	
		F	1		1							2							4					
STOLEN PROPERTY	13	М			1		1			1	4	1							8	5	4	3		
		F								1		2		1					4					
VANDALISM	14	М		2	1	3	1	3	3	11	7	4	2	5	3		2	1	48	32	7	26	2	
		F		1	1				1	7	4		2	1		1	1		19					
WEAPONS	15	М			2	1	2		2	3	6	4	2	1	2				25	22	3	6		
		F					1	1		2	1	1							6					
PROSTITUTION	16	M								_				1					1	1				
		F																						
PROSTITUTION	16a	М																						
	100	F																						
	<u> </u>	L F	I	<u> </u>		l	I			<u> </u>			I			L								

CLASSIFICATIONS OF STENSES 18													18 Ye	ears of	age a	and ov	er								
Setal Seta																							RACE		
PROMITIVING PROSITIVING PROSIT			UCR		18	19	20	21	22	23	24									тот	WHT	BLK	IND	ASN	PAC
PROSITIVITION 16. M	G		16b	М																					
PROSTITUTION 16				F																					
SEX OFFENSES 17 M R R R R R R R R R R R R			16c	М												1				1	1				
DRUG/SALE/MAN 180 M R R R R R R R R R R R R				F																					
DRUG/SALE/MAN 180 M	ISES		17	М						1	1	2	2	1	2	1	6	3	1	20	8	3	10		
NARCOTICS 180a M				F														1		1					
NARCOTICS 1808 M	E/MAN		180	М			1				1	3	1	2	2	2				12	17		7	1	
MARJULANA 1806				F								4	3	3				1	2	13					
MARIJUANA 1806 M	TICS		180a	М							1	1	1	1	1	1				6	8		4	1	
SYNTHETIC NARC 1806 M				F								1	2	1				1	2	7					
SYNTHETIC NARC 1806 M	IANA		180b	М			1													1	2		2		
OTHERNON-NARC 180d M				F								2	1							3					
OTHERNON-NARC 180d M I	ETIC NARC	;	180c	М								1		1						2	3				
DRUG/POSSESSION 185				F								1								1					
DRUG/POSSESSION 185 M 3 4 2 1 2 9 15 7 7 2 1 53 51 3 10 NARCOTICS 185e M Image: square	/NON-NARC	С	180d	М								1			1	1				3	4		1		
NARCOTICS 185e M				F										2						2					
NARCOTICS 1856 M	SESSION		185	М	3	4	2		1		2	9	15	7	7	2	1			53	51	3	10	3	
MARIJUANA				F		1					1	3	5	1	2		1			14					
MARIJUANA 185f M 3 4 1	TICS		185e	М			1				2	3	4	4	3	1				18	16	1	4	1	
SYNTHETIC NARC 1859 M 1				F								2	2							4					
SYNTHETIC NARC 185g M Image: stress of the content o	IANA		185f	М	3	4	1					1	1		1					11	9		1	1	
OTHER/NON-NARC				F																					
OTHER/NON-NARC 185h	ETIC NARC	;	185g	М					1			2	1	1	2					7	6		3		
F 1 1 1 2 1 1 1 8				F									1		1					2					
GAMBLING 19 M F Image: Control of the control of t	/NON-NARC	С	185h	М								3	9	2	1	1	1			17	20	2	2	1	
BOOKMAKING				F		1					1	1	2	1	1		1			8					
BOOKMAKING 19a M Image: Month of the content of the	ì		19	М																					
NUMBERS 19b M				F																					
NUMBERS 19b M F	IAKING		19a	М																					
F DOWN				F																					
OTHER CAMPILING	RS		19b	М																					
OTHER GAMBLING 10 M				F																					
19c M	GAMBLING	3	19c	М																					
F I I I I I I I I I I I I I I I I I I I				F																					
FAMILY/CHILD 20 M 0 1 1 1 2 2 1 1 7 2 1 9	ILD		20	М						1	1	2	2	1						7	2	1	9		
F 3 1 1 5				F								3	1	1						5					

											10 10	a15 01	ugo u	ina ov	0.									
										Α	GE											RACE		
CLASSIFICATIONS OF OFFENSES	UCR	SE X	18	19	20	21	22	23	24	25 29	30 34	35 39	40 44	45 49	50 54	55 59	60 64	65 OV	тот	WHT	BLK	IND	ASN	PAC
DRIVING INFLUENCE	21	М	1	2	4	9	4	6	5	42	24	23	19	9	16	14	6	3	187	164	15	91	10	1
		F	1	1	1	1	5	4	1	15	19	15	11	9	2	7	1	1	94					
LIQUOR LAWS	22	М								3	4	5	4	4	5	1	1	1	28	9	3	32		
		F	1	1	1		1			3	1	2	1	2			3		16					
DRUNKENNESS	23	М			1														1			1		
		F																						
DISORDERLY CONDUCT	24	М			3				2	6	13	10	3	4	2	1	2		46	20	4	44	1	
		F	1				1		1	5	4	3	4	2		1	1		23					
VAGRANCY	25	М									1	1				1			3	1	1	1		
		F																						
ALL OTHER	26	М	8	10	15	16	15	26	23	112	127	108	51	56	50	55	42	32	746	544	72	342	38	
		F	1	4	7	3	9	12	13	59	63	30	23	11	6	6	2	1	250					
SUSPICION	27	М																						
		F																						
HUMAN TRAFFICKING/COMMERCI																								
AL SEX ACTS	30	М																						
HUMAN		F																						
TRAFFICKING/INVOLUNTA RY SERVITUDE	31	М																						
		F																						
TOTAL BY SEX		М	17	34	46	44	39	54	60	330	314	271	146	132	126	103	70	42	1828	1262	204	1003	88	5
		F	10	16	21	10	28	23	30	170	157	97	64	46	17	28	14	3	734					
GRAND TOTAL			27	50	67	54	67	77	90	500	471	368	210	178	143	131	84	45	2562	1262	204	1003	88	5

	under	io real	s of age	,										
					AC	GE						RACE		
CLASSIFICATIONS OF OFFENSES	UCR	SEX	Under 10	10-12	13-14	15	16	17	тот	WHT	BLK	IND	ASN	PAC
MURDER/NONNEG MANSLAUGHTER	01A	М												
		F												
MANSLAUGHTER BY NEGLIGENCE	01B	М												
		F												
RAPE	02	М	1					1	2			2		
		F												
ROBBERY	03	М												
		F												
AGGRAVATED ASSAULT	04	М		2	2	1		4	9	4	3	4		
		F		2					2					
BURGLARY	05	М			2	2		1	5	1	1	4		
		F					1		1					
LARCENY	06	М	2	2	4	3	3		14	5		13		
		F			2	1	1		4					
MOTOR VEHICLE THEFT	07	М			4	1			5	3		2	1	
		F			1	·			1	ľ		_	·	
OTHER ASSAULTS	08	М		5	4		1	3	13	15	4	7		
- THEKNOONGETO		F			4	5	3	1	13	"	7	,		
ARSON	09	М	2	2	7	3	,	'	4	1		4		
, we say		F			1				1	'		7		
FORGERY	10	М			1				1	1				
IONOLINI	10	F			'				'	'				
FRAUD	11	М												
11005	''	F												
EMBEZZLEMENT	12	М						1	1	1				1
LINDLEZELINENT	12	F						1	1	'				
STOLEN PROPERTY	13	M												
OF SERVING ERT	10	F												
VANDALISM	14	M			5	3	2	1	11	7	1	6		
VILLOW	14	F			2	1		'	3	'		J		
WEAPONS	A.E.				2	I		4			1			
WEAT ONG	15	M						1	1					
PROCEITITION	40	F												
PROSTITUTION	16	M												
PROGETITUTION		F												
PROSTITUTION	16a	M												
		F												

	under	18 Year	s of age	=										
					AC	3E						RACE		
CLASSIFICATIONS OF OFFENSES	UCR	SEX	Under 10	10-12	13-14	15	16	17	тот	WHT	BLK	IND	ASN	PAC
ASSISTING OR PROMOTING PROSTITUTION	16b	М												
		F												
PURCHASING PROSTITUTION	16c	М												
		F												
SEX OFFENSES	17	М	2	1	2			1	6	2		4		
		F												
DRUG/SALE/MAN	180	М												
		F												
NARCOTICS	180a	М												
		F												
MARIJUANA	180b	М												
		F												
SYNTHETIC NARC	180c	М												
		F												
OTHER/NON-NARC	180d	М												
		F												
DRUG/POSSESSION	185	М			2		4		6	8		2		
		F			1	1	1	1	4					
NARCOTICS	185e	М			1		2		3	4		1		
		F					1	1	2					
MARIJUANA	185f	М					2		2	1		1		
		F												
SYNTHETIC NARC	185g	М												
		F												
OTHER/NON-NARC	185h	М			1				1	3				
		F			1	1			2					
GAMBLING	19	М												
		F												
BOOKMAKING	19a	М												
		F												
NUMBERS	19b	М												
		F												
OTHER GAMBLING	19c	М												
		F												
FAMILY/CHILD	20	М												
										ı				

	under				AC	3E						RACE		
CLASSIFICATIONS OF OFFENSES	UCR	SEX	Under 10	10-12	13-14	15	16	17	тот	WHT	BLK	IND	ASN	PAC
DRIVING INFLUENCE	21	М						2	2	2		1		
		F					1		1					
LIQUOR LAWS	22	М						1	1			1		
		F												
DRUNKENNESS	23	М												
		F												
DISORDERLY CONDUCT	24	М			2	1			3	2		1		
		F												
VAGRANCY	25	М												
		F												
ALL OTHER	26	М		1	3	2	3	6	15	14	1	4	1	
		F			1	1	1	2	5					
SUSPICION	27	М												
		F												
CURFEW	28	М												
		F												
RUN-AWAYS	29	М												
		F												
HUMAN TRAFFICKING/COMMERCIAL SEX ACTS	30	М												
		F												
HUMAN TRAFFICKING/INVOLUNTARY SERVITUDE	31	М												
		F												
TOTAL BY SEX		М	7	13	31	13	13	22	99	66	11	55	2	1
		F		2	12	9	8	5	36					
GRAND TOTAL			7	15	43	22	21	27	135	66	11	55	2	1

MONTHLY RETURN OF ARSON OFFENSES KNOWN TO LAW ENFORCEMENT

1	2	3	4	5	6	7	8
PROPERTY CLASSIFICATION	Offenses Reported or Known to Police (Include Unfounded and attempts)	Unfounded, i.e. False or Baseless Complaints	Number of Actual Offenses (Column 2 Minus Column 3) (Include Attempts)	Total Offenses Cleared by Arrest or Exceptional Means (Include Column 6)	Number of Clearances Involving Only Persons Under 18 Years of Age	Offenses Where Structures Uninhabited, Abandoned, or not Normally in Use	Estimated Value of Property Damage
STRUCTURAL							
A. Single Occupancy Residential: Houses, Townhouses, Duplexes, etc.	5		5	3	1	1	\$140
B. Other Residential: Apartments, Tenements, Flats, Hotels, Motels, Inns, Dormitories, Boarding Houses, etc.							
C. Storage: Barns, Garages, Warehouses, etc.							
D. Industrial/Manufacturing:							
E. Other Commercial: Stores, Restaurants, Offices, etc.							
F. Community/Public: Churches, Jails, Schools, Colleges, Hosptials, etc.	2		2	1	1		\$30,500
G. All Other Structure: Out Buildings, Monuments, Buildings Under Constructions, etc.							
TOTAL STRUCTURAL	7		7	4	2	1	\$30,640
MOBILE							
H. Motor Vehicles: Automoblies, Trucks, Buses, Motorcycles, etc. UCR Definition	2		2				\$30,000
I. Other Mobile Property: Trailers, Recreational Vehicles, Airplanes, Boats, etc.							
TOTAL MOBILE	2		2				\$30,000
OTHER							
J. TOTAL OTHER Crops, Timber, Fences, Signs, etc.	1		1				\$207,000
TOTAL OTHER	1		1				\$207,000
GRAND TOTAL	10		10	4	2	1	\$267,640

RETURN A - MONTHLY RETURN OF OFFENSES KNOWN TO POLICE

(1)	(2)	(3)	(4)	(5)	(6)
Classification of Offense	Offenses Reported	Unfounded Offenses	Actual Offenses	Offenses Cleared	Juveniles Only
CRIMINAL HOMICIDE					
MURDER/NONNEG MANSLAUGHTER	4	1	3	3	1
MANSLAUGHTER BY NEGLIGENCE	1		1		
TOTAL	5	1	4	3	1
RAPE					
RAPE	103	5	98	18	3
ATTEMPTS TO COMMIT RAPE	12	2	10	3	3
TOTAL	115	7	108	21	6
ROBBERY					
FIREARM	16		16	2	1
KNIFE/CUTTING INSTRUMENT	10		10	7	
OTHER DANGEROUS WEAPON	17		17	6	
STRONG-ARM (HANDS, FISTS)	29		29	15	1
TOTAL	72		72	30	2
ASSAULT					
FIREARM	93	2	91	48	1
KNIFE OR CUTTING INSTRUMENT	71	2	69	44	2
OTHER DANGEROUS WEAPON	155	3	152	110	2
HANDS, FIST, FEET, AGGRAVATED	95	2	93	53	3
OTHER ASSAULTS - SIMPLE	906	29	877	546	36
TOTAL	1320	38	1282	801	44
BURGLARY					
FORCIBLE ENTRY	223	2	221	32	5
UNLAWFUL ENTRY - NO FORCE	117	1	116	18	1
ATTEMPTED FORCIBLE ENTRY	18		18	2	
TOTAL	358	3	355	52	6
LARCENY-THEFT					
THEFT (EX MOTOR VEHICLE)	1629	31	1598	185	11
TOTAL	1629	31	1598	185	11
MOTOR VEHICLE THEFT					
AUTOS	200	9	191	37	4
TRUCKS AND BUSES	94	1	93	14	
OTHER VEHICLES	49	1	48	3	
TOTAL	343	11	332	54	4
GRAND TOTAL	3842	91	3751	1146	74

PROPERTY STOLEN BY CLASSIFICATION

CLASSIFICATION OF OFFENSES	NUMBER ACTUAL OFFENSES	VALUE OF PROPERTY STOLEN
MURDER/NONNEG MANSLAUGHTER	3	
RAPE	108	
ROBBERY		
HIGHWAY (STREET, ALLEYS, ETC.)	24	\$ 8,380
COMMERCIAL HOUSE	17	\$ 1,607
GAS OR SERVICE STATION	4	\$ 468
CONVENIENCE STORE	1	
RESIDENCE	10	\$ 14,830
BANK		
MISCELLANEOUS	16	\$ 2,220
TOTAL ROBBERY	72	\$ 27,505
BURGLARY		
RESIDENCE (DWELLING)		
NIGHT (6PM-6AM)	46	\$ 52,974
DAY (6AM-6PM)	68	\$ 215,910
UNKNOWN	122	\$ 528,699
NON-RESIDENCE (STORE ETC.)		
NIGHT (6PM-6AM)	37	\$ 82,055
DAY (6AM-6PM)	36	\$ 41,810
UNKNOWN	46	\$ 195,629
TOTAL BURGLARY	355	\$ 1,117,077
LARCENY-THEFT		
\$200 AND OVER	750	\$ 1,210,841
\$50 TO \$200	290	\$ 31,213
UNDER \$50	558	\$ 6,705
TOTAL	1598	\$ 1,248,759
6X. NATURE OF LARCENIES UNDER ITEM 6		
POCKET-PICKING	6	\$ 2,186
PURSE-SNATCHING	2	\$ 405
SHOPLIFTING	289	\$ 38,327
FROM MOTOR VEHICLE	480	\$ 337,512
MOTOR VEHICLE PARTS & ACCESSORIES	85	\$ 37,871
BICYCLES	145	\$ 87,865
FROM BUILDING(EX C&H)	203	\$ 178,919
FROM COIN-OP MACHINES	7	\$ 3,804
ALL OTHER	381	\$ 561,870
TOTAL LARCENY	1598	\$ 1,248,759
MOTOR VEHICLE THEFT	332	\$ 2,303,167
STOLEN & RECOVERED LOCALLY	277	\$ 152,499
STOLEN LOCALLY & RECOVERED OTHER	26	
TOTAL STOLEN OTHER & RECOVERED LOCAL	303	\$ 152,499
STOLEN IN OTHER JURIS & RECOVERED LOCALLY	17	
TOTAL MOTOR VEHICLE THEFT	332	\$ 2,303,167
GRAND TOTAL	2468	\$ 4,696,508

PROPERTY BY TYPE AND VALUE

Type of Property	Monetary Value of Property	Stolen in Your Jurisdiction
(1)	STOLEN (2)	RECOVERED (3)
CURRENCY, NOTES, ETC.	\$ 153,431	\$ 1,188
JEWELRY & PRECIOUS METALS	\$ 315,152	\$ 5,863
CLOTHING AND FURS	\$ 128,506	\$ 7,983
LOCALLY STOLEN MOTOR VEHICLE	\$ 2,358,301	\$ 2,243,868
OFFICE EQUIPMENT	\$ 111,321	\$ 6,188
TV, RADIOS, CAMERAS, ETC.	\$ 100,273	\$ 16,021
FIREARMS	\$ 140,513	\$ 23,751
HOUSEHOLD GOODS	\$ 73,490	\$ 561
CONSUMABLE GOODS	\$ 37,219	\$ 4,213
LIVESTOCK		
MISCELLANEOUS	\$ 1,278,302	\$ 362,624
GRAND TOTAL	\$ 4,696,508	\$ 2,672,260

LAW ENFORCEMENT OFFICERS KILLED OR ASSAULTED

		Ту	/pe of V	Veapon				Туре	of Assig	ınment			
	Total		Knife or other	Other	Hands, fists,	Two-	One-o	fficer icle	Detect special	tive or assign.	Oti	her	Officer
	assaults by weapon	Firearm	cutting instru- ment	danger -ous weapon	feet, etc.	officer vehicle	Alone	Asst	Alone	Ast	Alone	Asst	assaults cleared
Type of activity	А	В	С	D	Е	F	G	Η	_	J	K	L	М
Responding to disturbance calls (family quarrels, person with firearm, etc.	25			6	19		8	17					25
2. Burglaries in progress or pursuing burglary suspects													
3. Robberies in progress or pursuing robbery suspects													
4. Attempting other arrests	28	2		1	25	2	5	21					28
5. Civil disorder (riot, mass disobedience, etc.)													
6. Handling, transporting, custody of prisoners	6				6			6					6
7. Investigating suspicious persons or circumstances	3				3		2	1					3
8. Ambush – no warning													
9. Mentally deranged													
10. Traffic pursuits and stops	15			10	5		4	11					14
11. All other	1				1		1						1
12. TOTAL (1-11)	78	2		17	59	2	20	56					77
13. Number with person injury	8			3	5								
14. Number without personal injury	70	2		14	54								

15. Time of assaults	12 AM	2 AM	4 AM	6 AM	8 AM	10 AM	NOON	2 PM	4 PM	6 PM	8 PM	10 PM	UNK
	9	8	8	3	1	3	3	15	10	1	10	7	

MURDER/NONNEG MANSLAUGHTER MANSLAUGHTER BY NEGLIGENCE (UCR 01A	SE X	18	19							GE											RACE		
MURDER/NONNEG MANSLAUGHTER MANSLAUGHTER BY NEGLIGENCE (C)	01A	Х	18	19									100											
MANSLAUGHTER BY NEGLIGENCE		М		-	20	21	22	23	24	25 29	30 34	35 39	40 44	45 49	50 54	55 59	60 64	65 OV	тот	WHT	BLK	IND	ASN	PAC
NEGLIGENCE (3							3	4				
NEGLIGENCE (F										1							1					
RAPE	01B	М																						
RAPE		F																						
1	02	М						1	1	2	1		1		1		2		9	1		9		
		F													1				1					
ROBBERY	03	М		1					1	4	4	2	4						16	12	3	10		
		F				1		1	1	2	1		1	1	1				9					
AGGRAVATED ASSAULT	04	М	1	6	4	3	3	2	2	32	22	20	13	12	12	8	3	1	144	75	10	91	12	
		F		3			1	1	3	15	4	3	5	6	3				44					
BURGLARY	05	М						1		11	6	6		3			3		30	17	2	15	2	
		F								2	3		1						6					
LARCENY	06	М	3	4	8	4	3	3	3	23	19	15	3	3	3	6	1	2	103	95	15	57	2	1
		F	1		2			2	1	12	16	17	5	3	4	3	1		67					
MOTOR VEHICLE THEFT	07	М	1	1	1	1		1		11	4	2	5	1	1		1		30	28	5	14	4	
		F	2		1			1		6	5	3	2		1				21					
OTHER ASSAULTS	08	М	3	6	7	6	7	13	11	45	54	36	29	19	12	11	6	4	269	156	32	211	12	
		F	5	7	5	2	3	10	10	24	31	12	11	8	10	4			142					
ARSON	09	М																						
		F																						
FORGERY	10	М				1				1									2	3	2	2		
		F				1	1					2	1						5					
FRAUD	11	M								1	1	2	1	1			1		7	8	1	4	1	
		F							1			1	1	3	1				7					
EMBEZZLEMENT	12	M																		1	2			
		F										2				1			3					
STOLEN PROPERTY	13	М				1				2									3	3	1	2		
		F								2				1					3					
VANDALISM	14	M		3	1	2	2	3	4	21	8	11	4	3	2	1			65	41	8	48	9	
		F		1	1	2	1		1	13	8	7	1	1	2		1	2	41					
WEAPONS	15	M		2		2	1	2	1	4	4	4	4	2	2		1		29	20	4	7		
		F								1		1							2					
PROSTITUTION	16	М																						
		F																						
PROSTITUTION .	16a	М																						
	_ [F																						

											18 Ye	ears of	age a	and ov	er									
OLA COLFICATIONS OF		6		1	1	1	1	1	Γ		GE	Lac	L 40	L 45		Lee		0.5				RACE		
CLASSIFICATIONS OF OFFENSES	UCR	SE X	18	19	20	21	22	23	24	25 29	30 34	35 39	40 44	45 49	50 54	55 59	60 64	65 OV	тот	WHT	BLK	IND	ASN	PAC
ASSISTING OR PROMOTING	4.01																							
PROSTITUTION	16b	M																						
PURCHASING		F																						
PROSTITUTION	16c	M																						
05V 0555V050		F																						
SEX OFFENSES	17	М					1		1	3	5	3	1	1	4	1			20	4	1	15	1	
		F									1								1					
DRUG/SALE/MAN	180	M						1		1	2	1	1		1				7	8		1		
		F					1				1								2					
NARCOTICS	180a	М									1								1	2				
		F									1								1					
MARIJUANA	180b	М						1				1							2	2				
		F																						
SYNTHETIC NARC	180c	М													1				1	2				
		F					1												1					
OTHER/NON-NARC	180d	М								1	1		1						3	2		1		
		F																						
DRUG/POSSESSION	185	М	2	2	2		2		3	2	10	1	3	1	4		1	1	34	35	1	5		
		F	1							2	1	1	2						7					
NARCOTICS	185e	М		1					2		7		1		1				12	13	1	1		
		F								1	1		1						3					
MARIJUANA	185f	М	2	1	2						1						1	1	8	9		1		
		F	1							1									2					
SYNTHETIC NARC	185g	М					1		1	1	1		1	1					6	7				
		F										1							1					
OTHER/NON-NARC	185h	М					1			1	1	1	1		3				8	6		3		
		F											1						1					
GAMBLING	19	М																						
		F																						
BOOKMAKING	19a	М																						
		F																						
NUMBERS	19b	М																						
		F																						
OTHER GAMBLING	19c	M																						
		F																						
FAMILY/CHILD	20	М						1			2	3	1				1		8	4	1	13	2	
	20	F				1				3				1						_		13	_	
	1	<u> </u>	<u> </u>		<u> </u>	1			<u> </u>	L 3	3	1	2	1		<u> </u>	1		12				1.	

											-		ugo c											
										Δ	GE											RACE		
CLASSIFICATIONS OF OFFENSES	UCR	SE X	18	19	20	21	22	23	24	25 29	30 34	35 39	40 44	45 49	50 54	55 59	60 64	65 OV	тот	WHT	BLK	IND	ASN	PAC
DRIVING INFLUENCE	21	М	2	3	3	9	7	12	13	37	34	20	18	11	6	12	12	8	207	199	14	70	6	1
		F	2		3	3	2	4	5	12	14	7	14	1	7	9			83					
LIQUOR LAWS	22	М		5	1					1	3	4			1	1			16	9		15		2
		F		2			1			1		1	2		1	1		1	10					
DRUNKENNESS	23	М						1		3			2	1					7	6	2	1		
		F						1									1		2					
DISORDERLY CONDUCT	24	М		1	1	2	1	1	1	8	8	7	6	2	4	2	3	1	48	22	3	55		
		F	1	1		1	2	1	2	8	7	4	2		1	1		1	32					
VAGRANCY	25	М								1									1	1				
		F																						
ALL OTHER	26	М	8	18	20	19	13	15	30	141	173	147	83	69	75	66	61	49	987	766	71	383	75	12
		F	5	7	9	6	6	5	13	75	65	48	26	26	11	13	1	4	320					
SUSPICION	27	М																						
		F																						
HUMAN TRAFFICKING/COMMERCI AL SEX ACTS	30	M																						
		F																						
HUMAN TRAFFICKING/INVOLUNTA RY SERVITUDE	31	M																						
		F																						
TOTAL BY SEX		М	20	52	48	50	40	57	71	354	360	287	179	129	128	108	96	66	2045	1518	178	1028	126	16
		F	17	21	21	17	18	26	37	178	160	111	76	51	43	32	5	8	821					
GRAND TOTAL			37	73	69	67	58	83	108	532	520	398	255	180	171	140	101	74	2866	1518	178	1028	126	16

	under	18 Year	s or age	,										
					AC	GE .						RACE		
CLASSIFICATIONS OF OFFENSES	UCR	SEX	Under 10	10-12	13-14	15	16	17	тот	WHT	BLK	IND	ASN	PAC
MURDER/NONNEG MANSLAUGHTER	01A	М						2	2	1	1			
		F												
MANSLAUGHTER BY NEGLIGENCE	01B	М												
		F												
RAPE	02	М					1	1	2	1	1	1		
		F		1					1					
ROBBERY	03	М			1				1		1			
		F												
AGGRAVATED ASSAULT	04	М		1	4	1	1	2	9	3	1	5	2	
		F					1	1	2					
BURGLARY	05	М	1	2	3	3	2		11	2	4	10		
		F	2	3					5					
LARCENY	06	М	2	-	4	4	2		12	14	1	3	1	
		F			2	2		3	7					
MOTOR VEHICLE THEFT	07	М			3	1	2		6	4	1	6		
	01	F			3	1	1		5	'		Ŭ		
OTHER ASSAULTS	08	М		2	1	6	3	1	13	14	5	13		
STIEN NO NOETO	00	F		2	5	7	3	2	19	''		10		
ARSON	09	М	2	2	3	1	3	2	3	1		4	1	
ARGON	03	F	2		1	1		1	3	'		7	'	
FORGERY	10	М			ı	1		'	3					
PORGERT	10	F												
FRAUD	11	М												
INAU	''	F												
EMBEZZLEMENT	12	М												
LINELZZELINEIVI	12	F												
STOLEN PROPERTY	13	М						1	1	1				
STOLEN PROPERTY	13	F						'	1	'				
VANDALICM					4	0	4	4	45			44	4	
VANDALISM	14	M			4	3	4	4	15	9		14	1	
WEARONG		F				3	3	3	9					
WEAPONS	15	M					1	1	2	1		1		
		F												
PROSTITUTION	16	M												
		F												
PROSTITUTION	16a	М												
		F												

	under	io real	s of age	=										
					AC	3E						RACE		
CLASSIFICATIONS OF OFFENSES	UCR	SEX	Under 10	10-12	13-14	15	16	17	тот	WHT	BLK	IND	ASN	PAC
ASSISTING OR PROMOTING PROSTITUTION	16b	М												
		F												
PURCHASING PROSTITUTION	16c	М												
		F												
SEX OFFENSES	17	М												
		F												
DRUG/SALE/MAN	180	М												
	.55	F												
NARCOTICS	180a	M												
TW WOO THE	1000	F												
MARIJUANA	180b	М												
MANJUANA	1800	F												
CVALTUETIC NADO	1000													
SYNTHETIC NARC	180c	M F												
OTHER AION NADO	400-1													
OTHER/NON-NARC	180d	M												
		F						_	_					
DRUG/POSSESSION	185	М					1	2	3	2				1
		F												
NARCOTICS	185e	M					1		1	1				
		F												
MARIJUANA	185f	M						2	2	1				1
		F												
SYNTHETIC NARC	185g	М												
		F												
OTHER/NON-NARC	185h	М												
		F												
GAMBLING	19	М												
		F												
BOOKMAKING	19a	М												
		F												
NUMBERS	19b	М												
		F												
OTHER GAMBLING	19c	М												
		F												
FAMILY/CHILD	20	М												
		F												

	under				AC	BE .						RACE		
CLASSIFICATIONS OF OFFENSES	UCR	SEX	Under 10	10-12	13-14	15	16	17	тот	WHT	BLK	IND	ASN	PAC
DRIVING INFLUENCE	21	М					1	2	3	2		1		
		F												
LIQUOR LAWS	22	М										2		
		F				2			2					
DRUNKENNESS	23	М												
		F												
DISORDERLY CONDUCT	24	М												
		F												
VAGRANCY	25	М												
		F												
ALL OTHER	26	М			3	3	6	8	20	16	4	2		
		F				1		1	2					
SUSPICION	27	М												
		F												
CURFEW	28	М					1	1	2	2		2		
		F			1		1		2					
RUN-AWAYS	29	М												
		F												
HUMAN TRAFFICKING/COMMERCIAL SEX ACTS	30	М												
		F												
HUMAN TRAFFICKING/INVOLUNTARY SERVITUDE	31	М												
		F												
TOTAL BY SEX		М	5	5	23	22	25	25	105	73	19	64	5	1
		F	2	6	12	17	9	11	57					
GRAND TOTAL			7	11	35	39	34	36	162	73	19	64	5	1

MONTHLY RETURN OF ARSON OFFENSES KNOWN TO LAW ENFORCEMENT

1	2	3	4	5	6	7	8
PROPERTY CLASSIFICATION	Offenses Reported or Known to Police (Include Unfounded and attempts)	Unfounded, i.e. False or Baseless Complaints	Number of Actual Offenses (Column 2 Minus Column 3) (Include Attempts)	Total Offenses Cleared by Arrest or Exceptional Means (Include Column 6)	Number of Clearances Involving Only Persons Under 18 Years of Age	Offenses Where Structures Uninhabited, Abandoned, or not Normally in Use	Estimated Value of Property Damage
STRUCTURAL							
A. Single Occupancy Residential: Houses, Townhouses, Duplexes, etc.	4		4	2		1	\$119,130
B. Other Residential: Apartments, Tenements, Flats, Hotels, Motels, Inns, Dormitories, Boarding Houses, etc.	3		3				\$1,100
C. Storage: Barns, Garages, Warehouses, etc.	1		1			1	\$140,000
D. Industrial/Manufacturing:							
E. Other Commercial: Stores, Restaurants, Offices, etc.							
F. Community/Public: Churches, Jails, Schools, Colleges, Hosptials, etc.	1		1	1	1	1	\$100,000
G. All Other Structure: Out Buildings, Monuments, Buildings Under Constructions, etc.							
TOTAL STRUCTURAL	9		9	3	1	3	\$360,230
MOBILE							
H. Motor Vehicles: Automoblies, Trucks, Buses, Motorcycles, etc. UCR Definition	5	1	4				\$58,500
I. Other Mobile Property: Trailers, Recreational Vehicles, Airplanes, Boats, etc.	1		1				
TOTAL MOBILE	6	1	5				\$58,500
OTHER							
J. TOTAL OTHER Crops, Timber, Fences, Signs, etc.	8		8	2	2		\$3,472
TOTAL OTHER	8		8	2	2		\$3,472
GRAND TOTAL	23	1	22	5	3	3	\$422,202

RETURN A - MONTHLY RETURN OF OFFENSES KNOWN TO POLICE

(1)	(2)	(3)	(4)	(5)	(6)
Classification of Offense	Offenses Reported	Unfounded Offenses	Actual Offenses	Offenses Cleared	Juveniles Only
CRIMINAL HOMICIDE					
MURDER/NONNEG MANSLAUGHTER	5	2	3	1	
MANSLAUGHTER BY NEGLIGENCE				3	
TOTAL	5	2	3	4	
RAPE					
RAPE	103	7	96	16	6
ATTEMPTS TO COMMIT RAPE	9		9	3	
TOTAL	112	7	105	19	6
ROBBERY					
FIREARM	21		21	7	
KNIFE/CUTTING INSTRUMENT	8		8	3	
OTHER DANGEROUS WEAPON	7		7	6	1
STRONG-ARM (HANDS, FISTS)	40	1	39	18	4
TOTAL	76	1	75	34	5
ASSAULT					
FIREARM	79		79	37	
KNIFE OR CUTTING INSTRUMENT	70	1	69	45	7
OTHER DANGEROUS WEAPON	154	2	152	92	9
HANDS, FIST, FEET, AGGRAVATED	108	1	107	79	4
OTHER ASSAULTS - SIMPLE	865	31	834	520	40
TOTAL	1276	35	1241	773	60
BURGLARY					
FORCIBLE ENTRY	239	1	238	25	2
UNLAWFUL ENTRY - NO FORCE	140	2	138	25	1
ATTEMPTED FORCIBLE ENTRY	17	1	16	2	
TOTAL	396	4	392	52	3
LARCENY-THEFT					
THEFT (EX MOTOR VEHICLE)	1593	27	1566	222	15
TOTAL	1593	27	1566	222	15
MOTOR VEHICLE THEFT					
AUTOS	199	6	193	38	
TRUCKS AND BUSES	78	1	77	16	1
OTHER VEHICLES	37	1	37	6	3
TOTAL	314	7	307	60	4
GRAND TOTAL	3772	83	3689	1164	93

PROPERTY STOLEN BY CLASSIFICATION

CLASSIFICATION OF OFFENSES	NUMBER ACTUAL OFFENSES	VALUE OF PROPERTY STOLEN
MURDER/NONNEG MANSLAUGHTER	3	
RAPE	105	
ROBBERY		
HIGHWAY (STREET, ALLEYS, ETC.)	28	\$ 46,782
COMMERCIAL HOUSE	19	\$ 3,172
GAS OR SERVICE STATION	1	
CONVENIENCE STORE	2	\$ 230
RESIDENCE	12	\$ 6,282
BANK		
MISCELLANEOUS	13	\$ 3,432
TOTAL ROBBERY	75	\$ 59,898
BURGLARY		
RESIDENCE (DWELLING)		
NIGHT (6PM-6AM)	70	\$ 120,844
DAY (6AM-6PM)	51	\$ 57,621
UNKNOWN	139	\$ 508,998
NON-RESIDENCE (STORE ETC.)		
NIGHT (6PM-6AM)	66	\$ 141,201
DAY (6AM-6PM)	27	\$ 70,291
UNKNOWN	39	\$ 158,021
TOTAL BURGLARY	392	\$ 1,056,976
LARCENY-THEFT		
\$200 AND OVER	714	\$ 1,737,763
\$50 TO \$200	336	\$ 33,778
UNDER \$50	516	\$ 7,179
TOTAL	1566	\$ 1,778,720
6X. NATURE OF LARCENIES UNDER ITEM 6		
POCKET-PICKING	5	\$ 722
PURSE-SNATCHING	5	\$ 711
SHOPLIFTING	360	\$ 55,285
FROM MOTOR VEHICLE	446	\$ 763,188
MOTOR VEHICLE PARTS & ACCESSORIES	70	\$ 19,621
BICYCLES	135	\$ 76,461
FROM BUILDING(EX C&H)	207	\$ 242,180
FROM COIN-OP MACHINES	2	\$ 80
ALL OTHER	336	\$ 620,472
TOTAL LARCENY	1566	\$ 1,778,720
MOTOR VEHICLE THEFT	307	\$ 2,018,757
STOLEN & RECOVERED LOCALLY	266	\$ 81,250
STOLEN LOCALLY & RECOVERED OTHER	30	
TOTAL STOLEN OTHER & RECOVERED LOCAL	296	\$ 81,250
STOLEN IN OTHER JURIS & RECOVERED LOCALLY	12	
TOTAL MOTOR VEHICLE THEFT	307	\$ 2,018,757
GRAND TOTAL	2448	\$ 4,914,351

PROPERTY BY TYPE AND VALUE

Type of Property	Monetary Value of Property	Stolen in Your Jurisdiction
(1)	STOLEN (2)	RECOVERED (3)
CURRENCY, NOTES, ETC.	\$ 327,078	\$ 2,466
JEWELRY & PRECIOUS METALS	\$ 163,067	\$ 12,537
CLOTHING AND FURS	\$ 107,189	\$ 16,777
LOCALLY STOLEN MOTOR VEHICLE	\$ 2,200,332	\$ 2,003,044
OFFICE EQUIPMENT	\$ 108,483	\$ 4,779
TV, RADIOS, CAMERAS, ETC.	\$ 74,513	\$ 8,764
FIREARMS	\$ 73,682	\$ 35,832
HOUSEHOLD GOODS	\$ 60,182	\$ 2,443
CONSUMABLE GOODS	\$ 156,242	\$ 4,544
LIVESTOCK		
MISCELLANEOUS	\$ 1,643,583	\$ 402,141
GRAND TOTAL	\$ 4,914,351	\$ 2,493,327

AGENCY: STATEWIDE Aug-2018

LAW ENFORCEMENT OFFICERS KILLED OR ASSAULTED

		Ту	pe of V	Veapon				Type	of Assig	nment			
	Total		Knife or other	Other	Hands, fists,	Two-	One-o	fficer icle	Detect special		Otl	ner	Officer
	assaults by weapon	Firearm	cutting instru- ment	danger -ous weapon	feet, etc.	officer vehicle	Alone	Asst	Alone	Ast	Alone	Asst	assaults cleared
Type of activity	Α	В	С	D	Е	F	G	Η	1	J	K	L	М
Responding to disturbance calls (family quarrels, person with firearm, etc.	31		2	2	27	2	4	24				1	31
2. Burglaries in progress or pursuing burglary suspects													
3. Robberies in progress or pursuing robbery suspects													
4. Attempting other arrests	3				3		2	1					3
5. Civil disorder (riot, mass disobedience, etc.)	1				1			1					1
6. Handling, transporting, custody of prisoners	11				11		1	10					11
7. Investigating suspicious persons or circumstances	2			2				2					2
8. Ambush – no warning													
9. Mentally deranged	2				2			2					2
10. Traffic pursuits and stops	3			2	1		1	2					2
11. All other	3			1	2		1	2					3
12. TOTAL (1-11)	56		2	7	47	2	9	44				1	55
13. Number with person injury	8				8								
14. Number without personal injury	48		2	7	39								

15. Time of assaults	12 AM	2 AM	4 AM	6 AM	8 AM	10 AM	NOON	2 PM	4 PM	6 PM	8 PM	10 PM	UNK
	6	10	3	2	2	2	4	4	4	8	5	6	

											18 Ye	ears of	age a	and ov	er									
										_	GE											RACE		
CLASSIFICATIONS OF OFFENSES	UCR	SE X	18	19	20	21	22	23	24	25 29	30 34	35 39	40 44	45 49	50 54	55 59	60 64	65 OV	тот	WHT	BLK	IND	ASN	PAC
MURDER/NONNEG MANSLAUGHTER	01A	М												1					1	2	1			
		F						2											2					
MANSLAUGHTER BY NEGLIGENCE	01B	М																						
		F																						
RAPE	02	М				1				1	2			1	1		1		7	2		5		
		F																						
ROBBERY	03	М	2	2	1	1	2		1	8	3	3			2				25	10	5	15	1	
		F					1			3	2								6					
AGGRAVATED ASSAULT	04	М	2	1	1	7	6	4	4	29	27	16	5	7	6	9	3	2	129	54	13	81	18	
		F	1		1	2	1			9	6	5	3	5	2	1		1	37					
BURGLARY	05	М		3	2	1	6		1	8	6	3	1	1	3	1			36	27		13	1	
		F								4				1					5					
LARCENY	06	М	7	2	5	1	1	8	2	35	20	13	13	9	7	6	3	1	133	119	13	67	6	
		F		1	1	1	1	5	2	14	16	11	7	4	3	6			72					
MOTOR VEHICLE THEFT	07	М		1				1	2	13	5	7	2	2	1				34	31	7	10	3	
		F		2	1					8	3	2		1					17					
OTHER ASSAULTS	08	М	4	6	9	6	8	7	13	50	57	28	25	14	9	8	8	6	258	142	30	204	9	2
		F	2	5	7	8	5	5	4	28	24	14	6	6	5	7	3		129					
ARSON	09	М									2	1							3	1		3		
		F								1									1					
FORGERY	10	М								4	2	2	1						9	5	4	3		
		F								2		1							3					
FRAUD	11	М		1					1		3	2	3		1	1			12	7	3	7		
		F			2					1	1	1							5					
EMBEZZLEMENT	12	М	1									1							2	2			1	
		F											1						1					
STOLEN PROPERTY	13	М								1	1	1	3		2				8	8	3			
		F									1	1			1				3					
VANDALISM	14	М	2	4	2	6	3	3	2	11	10	10	3	5		2		1	64	42	5	37	6	
		F			2					5	6	8	1	1	3				26					
WEAPONS	15	М	1	1	1		1			8	7	6	1	1	2	1		1	31	16	2	10	4	
		F										1							1					
PROOSTITUTION AND COMMERCIALIZED VICE	16	М								1									1			1		
		F																						
PROSTITUTION	16a	М																						
		F																						
		<u>'</u>	<u> </u>	Щ_	L							L		L			L							

											18 16	ears of	age a	and ov	er									
											GE											RACE		
CLASSIFICATIONS OF OFFENSES	UCR	SE X	18	19	20	21	22	23	24	25 29	30 34	35 39	40 44	45 49	50 54	55 59	60 64	65 OV	тот	WHT	BLK	IND	ASN	PAC
ASSISTING OR PROMOTING PROSTITUTION	16b	M																						
		F																						
PURCHASING PROSTITUTION	16c	М								1									1			1		
		F																						
SEX OFFENSES	17	М				2				2	6	4			3	1	1	1	20	6	1	15		
		F												1		1			2					
DRUG/SALE/MAN	180	М								2	2			3	1				8	6	2	2	1	
		F									1	1	1						3					
NARCOTICS	180a	М								2	1			3					6	3	2	2	1	
		F										1	1						2					
MARIJUANA	180b	М																		1				
		F									1								1					
SYNTHETIC NARC	180c	М																						
		F																						
OTHER/NON-NARC	180d	М									1				1				2	2				
		F																						
DRUG/POSSESSION	185	М	1	3	1				3	7	5	3	3	3	7	2	1	2	41	44	2	10	4	
		F	2	1	1	1		1		3	2	4	1	3					19					
NARCOTICS	185e	М								2	4		1		1	1			9	12	1	2		
		F	1							3	1	1							6					
MARIJUANA	185f	М	1	2	1							1		1	1		1	1	9	9		2	1	
		F	1	1	1														3					
SYNTHETIC NARC	185g	М							2	1		1		1	5				10	13		1		
		F									1	1	1	1					4					
OTHER/NON-NARC	185h	М		1					1	4	1	1	2	1		1		1	13	10	1	5	3	
		F				1		1				2		2					6					
GAMBLING	19	М																						
		F																						
BOOKMAKING	19a	М																						
		F																						
NUMBERS	19b	М																						
		F																						
OTHER GAMBLING	19c	М																						
		F																						
FAMILY/CHILD	20	М									4			1					5	5		10	2	
		F								6	2		2	1	1				12					

| | | AGE | | | |
 |

 | |
 |
 | |
 | | | | | | | | |
 | | |
|-----|----------------------------|---|---|--|---
--

--
---|--
--
---|--|----------
--
---|---|--|---|----------|----------|------|-------|--|---|------
---|
| | | | | | |
 |

 | | Δ
 | GE
 | |
 | | | | | | | | | RACE
 | | |
| UCR | SE
X | 18 | 19 | 20 | 21 | 22
 | 23

 | 24 | 25
29
 | 30
34
 | 35
39 | 40
44
 | 45
49 | 50
54 | 55
59 | 60
64 | 65
OV | тот | WHT | BLK | IND
 | ASN | PAC |
| 21 | М | 2 | 2 | 3 | 9 | 7
 | 5

 | 6 | 35
 | 30
 | 20 | 21
 | 8 | 14 | 12 | 7 | 2 | 183 | 165 | 16 | 79
 | 7 | |
| | F | 1 | 3 | 2 | 1 |
 | 3

 | 5 | 16
 | 10
 | 9 | 9
 | 9 | 7 | 7 | 1 | 1 | 84 | | |
 | | |
| 22 | М | 1 | 2 | | | 2
 | 1

 | | 3
 | 2
 | 2 | 2
 | 3 | 1 | 6 | 2 | | 27 | 8 | 1 | 35
 | | |
| | F | 4 | 5 | 2 | |
 |

 | |
 | 2
 | 1 |
 | 1 | 2 | | | | 17 | | |
 | | |
| 23 | М | | | | |
 |

 | | 1
 |
 | | 1
 | | 1 | | 1 | | 4 | 5 | | 2
 | | |
| | F | | | | |
 |

 | |
 |
 | 1 |
 | | | 2 | | | 3 | | |
 | | |
| 24 | М | 1 | | 1 | 1 | 1
 | 1

 | 1 | 10
 | 10
 | 3 | 6
 | 5 | 5 | 4 | 1 | | 50 | 12 | 3 | 58
 | 1 | |
| | F | | 1 | | 3 |
 | 2

 | | 4
 | 5
 | 5 |
 | 3 | | 1 | | | 24 | | |
 | | |
| 25 | М | | | | |
 |

 | |
 |
 | |
 | | | | | | | | |
 | | |
| | F | | | | |
 |

 | |
 |
 | |
 | | | | | | | | |
 | | |
| 26 | М | 2 | 16 | 15 | 8 | 14
 | 15

 | 23 | 124
 | 124
 | 102 | 70
 | 47 | 53 | 45 | 21 | 22 | 701 | 526 | 64 | 340
 | 43 | 2 |
| | F | 2 | 2 | 6 | 3 | 9
 | 9

 | 15 | 63
 | 51
 | 46 | 28
 | 13 | 13 | 5 | 5 | 4 | 274 | | |
 | | |
| 27 | М | | | | |
 |

 | |
 |
 | |
 | | | | | | | | |
 | | |
| | F | | | | |
 |

 | |
 |
 | |
 | | | | | | | | |
 | | |
| 30 | M | | | | |
 |

 | |
 |
 | |
 | | | | | | | | |
 | | |
| | | | | | |
 |

 | |
 |
 | |
 | | | | | | | | |
 | | |
| 31 | | | | | |
 |

 | |
 |
 | |
 | | | | | | | | |
 | | |
| | | | | | |
 |

 | |
 |
 | |
 | | | | | | | | |
 | | |
| | | | | | |
 |

 | |
 |
 | |
 | | | | | | | | |
 | | |
| | M | 26 | 44 | 41 | 43 | 51
 | 45

 | 59 | 353
 | 328
 | 227 | 160
 | 111 | 110 | 98 | 49 | 38 | 1792 | 1245 | 175 | 1007
 | 107 | 4 |
| | | | | | |
 |

 | |
 |
 | |
 | | | | | | | 12-13 | 170 | 1007
 | 107 | 7 |
| | <u> </u> | 12 | 20 | 20 | 19 | - 17
 |

 | 20 | 107
 | 102
 | ''' | 55
 | 70 | 31 | 30 | 9 | - | 740 | | |
 | | |
| | | 38 | 64 | 66 | 62 | 68
 | 72

 | 85 | 520
 | 460
 | 338 | 219
 | 160 | 156 | 128 | 58 | 44 | 2538 | 1245 | 175 | 1007
 | 107 | 4 |
| | 21
22
23
24
25 | UCR X 21 M F M 22 M F M 24 M F M 25 M F M 26 M F M 30 M F F | UCR X 18 21 M 2 F 1 22 M 1 F 4 23 M 1 F | UCR X 18 19 21 M 2 2 F 1 3 22 M 1 2 F 4 5 23 M 1 - 24 M 1 - F D 1 - 25 M 2 16 F 2 2 - 27 M 2 1 F 0 - - 30 M - - 31 M - - F 0 - - M - - - M - - - M - - - M - - - M - - - M - - - M - - - M - - - M - - | UCR X 18 19 20 21 F 1 3 2 22 M 1 2 1 22 M 1 2 1 23 M - 1 1 24 M 1 1 1 25 M - 1 1 26 M 2 16 15 27 M 2 2 6 27 M - 1 1 30 M - 1 1 30 M - 1 1 30 M - 1 1 31 M - 1 1 32 | UCR X 18 19 20 21 21 M 2 2 3 9 22 M 1 2 1 1 22 M 1 2 1 1 23 M - <td< td=""><td>UCR X 18 19 20 21 22 21 R 1 3 2 1 7 22 M 1 2 - 1 2 23 M - <td< td=""><td>UCR X 18 19 20 21 22 23 21 M 2 2 3 9 7 5 22 M 1 2 1 2 1 22 M 1 2 1 2 1 23 M 1 2 1 1 1 1 24 M 1 1 1 1 1 1 1 1 1 1 1 1 1 1 1 1 1<</td><td>UCR X 18 19 20 21 22 23 24 21 M 2 2 3 9 7 5 6 F 1 3 2 1 2 1 3 5 22 M 1 2 4 2 1 <t< td=""><td>UCR XE 18 19 20 21 22 23 24 25 21 M 2 2 3 9 7 5 6 35 F 1 3 2 1 - 3 5 16 22 M 1 2 -</td><td> Name</td><td>UCK Name 18 19 20 21 22 23 24 25 30 35 21 M 22 2 3 9 7 5 6 36 30 20 22 M 1 3 2 1 2 1 3 5 16 10 9 22 M 1 3 2 1 2 1 3 2 1 9 23 M 1 5 2 1 4 5 2 1<!--</td--><td>UCR SE 19 20 21 22 23 24 25 30 35 44 21 M 22 3 24 25 30 20 21 21 M 2 2 3 9 7 5 6 35 30 20 21 22 M 1 2 1 0 3 5 16 10 9 9 22 M 1 2 0 1 0 3 5 16 10 9 9 23 M 1 2 0 1</td><td>UCR 38 19 20 21 22 23 24 25 30 35 40 45 48 49 20 21 22 23 24 25 30 35 40 45 44 45 44 45 48 44 48 44 48 44 48 44 48 44 48 44 48</td><td> Note Note </td><td> </td><td> </td><td> Name</td><td> Name</td><td> Note 10 Note 10 Note Note</td><td> Note Note </td><td> Note</td><td> Note Note </td></td></t<></td></td<></td></td<> | UCR X 18 19 20 21 22 21 R 1 3 2 1 7 22 M 1 2 - 1 2 23 M - <td< td=""><td>UCR X 18 19 20 21 22 23 21 M 2 2 3 9 7 5 22 M 1 2 1 2 1 22 M 1 2 1 2 1 23 M 1 2 1 1 1 1 24 M 1 1 1 1 1 1 1 1 1 1 1 1 1 1 1 1 1<</td><td>UCR X 18 19 20 21 22 23 24 21 M 2 2 3 9 7 5 6 F 1 3 2 1 2 1 3 5 22 M 1 2 4 2 1 <t< td=""><td>UCR XE 18 19 20 21 22 23 24 25 21 M 2 2 3 9 7 5 6 35 F 1 3 2 1 - 3 5 16 22 M 1 2 -</td><td> Name</td><td>UCK Name 18 19 20 21 22 23 24 25 30 35 21 M 22 2 3 9 7 5 6 36 30 20 22 M 1 3 2 1 2 1 3 5 16 10 9 22 M 1 3 2 1 2 1 3 2 1 9 23 M 1 5 2 1 4 5 2 1<!--</td--><td>UCR SE 19 20 21 22 23 24 25 30 35 44 21 M 22 3 24 25 30 20 21 21 M 2 2 3 9 7 5 6 35 30 20 21 22 M 1 2 1 0 3 5 16 10 9 9 22 M 1 2 0 1 0 3 5 16 10 9 9 23 M 1 2 0 1</td><td>UCR 38 19 20 21 22 23 24 25 30 35 40 45 48 49 20 21 22 23 24 25 30 35 40 45 44 45 44 45 48 44 48 44 48 44 48 44 48 44 48 44 48</td><td> Note Note </td><td> </td><td> </td><td> Name</td><td> Name</td><td> Note 10 Note 10 Note Note</td><td> Note Note </td><td> Note</td><td> Note Note </td></td></t<></td></td<> | UCR X 18 19 20 21 22 23 21 M 2 2 3 9 7 5 22 M 1 2 1 2 1 22 M 1 2 1 2 1 23 M 1 2 1 1 1 1 24 M 1 1 1 1 1 1 1 1 1 1 1 1 1 1 1 1 1< | UCR X 18 19 20 21 22 23 24 21 M 2 2 3 9 7 5 6 F 1 3 2 1 2 1 3 5 22 M 1 2 4 2 1 <t< td=""><td>UCR XE 18 19 20 21 22 23 24 25 21 M 2 2 3 9 7 5 6 35 F 1 3 2 1 - 3 5 16 22 M 1 2 -</td><td> Name</td><td>UCK Name 18 19 20 21 22 23 24 25 30 35 21 M 22 2 3 9 7 5 6 36 30 20 22 M 1 3 2 1 2 1 3 5 16 10 9 22 M 1 3 2 1 2 1 3 2 1 9 23 M 1 5 2 1 4 5 2 1<!--</td--><td>UCR SE 19 20 21 22 23 24 25 30 35 44 21 M 22 3 24 25 30 20 21 21 M 2 2 3 9 7 5 6 35 30 20 21 22 M 1 2 1 0 3 5 16 10 9 9 22 M 1 2 0 1 0 3 5 16 10 9 9 23 M 1 2 0 1</td><td>UCR 38 19 20 21 22 23 24 25 30 35 40 45 48 49 20 21 22 23 24 25 30 35 40 45 44 45 44 45 48 44 48 44 48 44 48 44 48 44 48 44 48</td><td> Note Note </td><td> </td><td> </td><td> Name</td><td> Name</td><td> Note 10 Note 10 Note Note</td><td> Note Note </td><td> Note</td><td> Note Note </td></td></t<> | UCR XE 18 19 20 21 22 23 24 25 21 M 2 2 3 9 7 5 6 35 F 1 3 2 1 - 3 5 16 22 M 1 2 - | Name | UCK Name 18 19 20 21 22 23 24 25 30 35 21 M 22 2 3 9 7 5 6 36 30 20 22 M 1 3 2 1 2 1 3 5 16 10 9 22 M 1 3 2 1 2 1 3 2 1 9 23 M 1 5 2 1 4 5 2 1 </td <td>UCR SE 19 20 21 22 23 24 25 30 35 44 21 M 22 3 24 25 30 20 21 21 M 2 2 3 9 7 5 6 35 30 20 21 22 M 1 2 1 0 3 5 16 10 9 9 22 M 1 2 0 1 0 3 5 16 10 9 9 23 M 1 2 0 1</td> <td>UCR 38 19 20 21 22 23 24 25 30 35 40 45 48 49 20 21 22 23 24 25 30 35 40 45 44 45 44 45 48 44 48 44 48 44 48 44 48 44 48 44 48</td> <td> Note Note </td> <td> </td> <td> </td> <td> Name</td> <td> Name</td> <td> Note 10 Note 10 Note Note</td> <td> Note Note </td> <td> Note</td> <td> Note Note </td> | UCR SE 19 20 21 22 23 24 25 30 35 44 21 M 22 3 24 25 30 20 21 21 M 2 2 3 9 7 5 6 35 30 20 21 22 M 1 2 1 0 3 5 16 10 9 9 22 M 1 2 0 1 0 3 5 16 10 9 9 23 M 1 2 0 1 | UCR 38 19 20 21 22 23 24 25 30 35 40 45 48 49 20 21 22 23 24 25 30 35 40 45 44 45 44 45 48 44 48 44 48 44 48 44 48 44 48 44 48 | Note Note | | | Name | Name | Note 10 Note 10 Note Note | Note Note | Note | Note Note |

	under	18 Yea	rs of age	9										
					AC	3E						RACE		
CLASSIFICATIONS OF OFFENSES	UCR	SEX	Under 10	10-12	13-14	15	16	17	тот	WHT	BLK	IND	ASN	PAC
MURDER/NONNEG MANSLAUGHTER	01A	М												
		F												
MANSLAUGHTER BY NEGLIGENCE	01B	М												
		F												
RAPE	02	М			1	2	2		5	2	1	1	1	
		F												
ROBBERY	03	М			1	1	1	3	6	2	4	2	1	
		F			1			2	3					
AGGRAVATED ASSAULT	04	М			1	4	2	3	10	4	3	6	3	
		F		1	1	2	2		6					
BURGLARY	05	М			1	1	2	3	7	3		4		
		F												
LARCENY	06	М	1	2	2			2	7	5	2	6	3	
		F	3	1	3	1	1		9					
MOTOR VEHICLE THEFT	07	М			2		1	2	5	2		3		
more that it is a second of the second of th		F							Ü	-		Ŭ		
OTHER ASSAULTS	08	M	1	1	5	4	4	4	19	12	3	15		
O TIEN NOONOETO		F	'	'	2	3	2	4	11	'-		10		
ARSON	09	М			2	3	2	4	- ' '					
Alcon		F												
FORGERY	10	М												
TORGENT		F												
FRAUD	11	M					1	1	2	1	1			
TRADE	''	F					'	'		'	'			
EMBEZZLEMENT	12	М												
LINDLZZELINENT	12	F												
STOLEN PROPERTY	13	М												
STOLEN PROPERTY	13	F												
VANDALISM	14		4		0	4	4		F	4				
VANDALIOIVI	14	M	1		2	1	1	4	5	4		2		
WE ADONE	45	F				4		1	1					
WEAPONS	15	М				1		1	2	2				
PROCEITITION		F												
PROSTITUTION	16	M												
		F												
PROSTITUTION	16a	М												
		F												

	under	18 Year	s of age	=										
			AGE							RACE				
CLASSIFICATIONS OF OFFENSES	UCR	SEX	Under 10	10-12	13-14	15	16	17	тот	WHT	BLK	IND	ASN	PAC
ASSISTING OR PROMOTING PROSTITUTION	16b	М												
		F												
PURCHASING PROSTITUTION	16c	М												
		F												
SEX OFFENSES	17	М												
		F												
DRUG/SALE/MAN	180	М												
		F												
NARCOTICS	180a	М												
		F												
MARIJUANA	180b	М												
		F												
SYNTHETIC NARC	180c	М												
		F												
OTHER/NON-NARC	180d	М												
		F												
DRUG/POSSESSION	185	М			1	1	2	5	9	8		3	1	
		F			2	1	_		3	ľ		ŭ	·	
NARCOTICS	185e	М			_				Ü					
	1.555	F												
MARIJUANA	185f	М			1	1	2	5	9	7		3	1	
	1.55.	F			1	1	_		2			ŭ	·	
SYNTHETIC NARC	185g	М												
		F												
OTHER/NON-NARC	185h	М								1				
		F			1				1					
GAMBLING	19	М							·					
		F												
BOOKMAKING	19a	М												
	134	F												
NUMBERS	19b	М												
	190													
OTHER CAMPUNO	40:	F												
OTHER GAMBLING	19c	М												
FAMILY/OLIU D		F												
FAMILY/CHILD	20	M												
		F												

		10 1001	AGE						RACE					
CLASSIFICATIONS OF OFFENSES	UCR	SEX	Under 10	10-12	13-14	15	16	17	тот	WHT	BLK	IND	ASN	PAC
DRIVING INFLUENCE	21	М					2	2	4	4		1		
		F						1	1					
LIQUOR LAWS	22	М					2		2			4		
		F						2	2					
DRUNKENNESS	23	М												
		F												
DISORDERLY CONDUCT	24	М												
		F												
VAGRANCY	25	М												
		F												
ALL OTHER	26	М			1	1		7	9	7	1	4		
		F						3	3					
SUSPICION	27	М												
		F												
CURFEW	28	М												
		F												
RUN-AWAYS	29	М												
		F												
HUMAN TRAFFICKING/COMMERCIAL SEX ACTS	30	М												
		F												
HUMAN TRAFFICKING/INVOLUNTARY SERVITUDE	31	М												
		F												
TOTAL BY SEX		М	3	3	17	16	20	33	92	56	15	51	9	
		F	3	2	9	7	5	13	39					
GRAND TOTAL			6	5	26	23	25	46	131	56	15	51	9	

MONTHLY RETURN OF ARSON OFFENSES KNOWN TO LAW ENFORCEMENT

1	2	3	4	5	6	7	8
PROPERTY CLASSIFICATION	Offenses Reported or Known to Police (Include Unfounded and attempts)	Unfounded, i.e. False or Baseless Complaints	Number of Actual Offenses (Column 2 Minus Column 3) (Include Attempts)	Total Offenses Cleared by Arrest or Exceptional Means (Include Column 6)	Number of Clearances Involving Only Persons Under 18 Years of Age	Offenses Where Structures Uninhabited, Abandoned, or not Normally in Use	Estimated Value of Property Damage
STRUCTURAL							
E. Other Commercial: Stores, Restaurants, Offices, etc.	1		1	1			
F. Community/Public: Churches, Jails, Schools, Colleges, Hosptials, etc.	2		2				
B. Other Residential: Apartments, Tenements, Flats, Hotels, Motels, Inns, Dormitories, Boarding Houses, etc.	1		1				\$50
A. Single Occupancy Residential: Houses, Townhouses, Duplexes, etc.	2		2	1		1	
D. Industrial/Manufacturing:							
C. Storage: Barns, Garages, Warehouses, etc.							
G. All Other Structure: Out Buildings, Monuments, Buildings Under Constructions, etc.							
TOTAL STRUCTURAL	6		6	2		1	\$50
MOBILE							
Other Mobile Property: Trailers, Recreational Vehicles, Airplanes, Boats, etc.							
H. Motor Vehicles: Automoblies, Trucks, Buses, Motorcycles, etc. UCR Definition	1		1				
TOTAL MOBILE	1		1				
OTHER							
J. TOTAL OTHER Crops, Timber, Fences, Signs, etc.							
TOTAL OTHER							
GRAND TOTAL	7		7	2		1	\$50

RETURN A - MONTHLY RETURN OF OFFENSES KNOWN TO POLICE

(1)	(2)	(3)	(4)	(5)	(6)
Classification of Offense	Offenses Reported	Unfounded Offenses	Actual Offenses	Offenses Cleared	Juveniles Only
CRIMINAL HOMICIDE					
MURDER/NONNEG MANSLAUGHTER	3		3	4	
MANSLAUGHTER BY NEGLIGENCE	2		2	2	
TOTAL	5		5	6	
RAPE					
RAPE	124	4	120	13	1
ATTEMPTS TO COMMIT RAPE	3		3	1	
TOTAL	127	4	123	14	1
ROBBERY					
FIREARM	26	1	25	4	1
KNIFE/CUTTING INSTRUMENT	8	1	7	3	
OTHER DANGEROUS WEAPON	16		16	8	
STRONG-ARM (HANDS, FISTS)	44	1	43	21	
TOTAL	94	3	91	36	1
ASSAULT					
FIREARM	96		96	63	5
KNIFE OR CUTTING INSTRUMENT	63	1	62	41	1
OTHER DANGEROUS WEAPON	170	1	169	97	7
HANDS, FIST, FEET, AGGRAVATED	106		106	62	2
OTHER ASSAULTS - SIMPLE	881	27	854	567	61
TOTAL	1316	29	1287	830	76
BURGLARY					
FORCIBLE ENTRY	191	2	189	17	3
UNLAWFUL ENTRY - NO FORCE	125		125	25	2
ATTEMPTED FORCIBLE ENTRY	13	1	12	3	
TOTAL	329	3	326	45	5
LARCENY-THEFT					
THEFT (EX MOTOR VEHICLE)	1590	21	1569	249	20
TOTAL	1590	21	1569	249	20
MOTOR VEHICLE THEFT				-	
AUTOS	185	7	178	33	5
TRUCKS AND BUSES	91	4	87	17	4
OTHER VEHICLES	42		42	7	2
TOTAL	318	11	307	57	11
GRAND TOTAL	3779	71	3708	1237	114

PROPERTY STOLEN BY CLASSIFICATION

CLASSIFICATION OF OFFENSES	NUMBER ACTUAL OFFENSES	VALUE OF PROPERTY STOLEN
MURDER/NONNEG MANSLAUGHTER	3	
RAPE	123	\$ 11,403
ROBBERY		
HIGHWAY (STREET, ALLEYS, ETC.)	30	\$ 54,732
COMMERCIAL HOUSE	17	\$ 2,449
GAS OR SERVICE STATION	8	\$ 611
CONVENIENCE STORE	5	\$ 559
RESIDENCE	12	\$ 16,359
BANK	2	
MISCELLANEOUS	17	\$ 4,819
TOTAL ROBBERY	91	\$ 79,529
BURGLARY		
RESIDENCE (DWELLING)		
NIGHT (6PM-6AM)	42	\$ 33,521
DAY (6AM-6PM)	53	\$ 112,463
UNKNOWN	110	\$ 368,196
NON-RESIDENCE (STORE ETC.)		
NIGHT (6PM-6AM)	41	\$ 54,787
DAY (6AM-6PM)	24	\$ 44,745
UNKNOWN	56	\$ 222,874
TOTAL BURGLARY	326	\$ 836,586
LARCENY-THEFT		
\$200 AND OVER	686	\$ 1,188,465
\$50 TO \$200	340	\$ 34,425
UNDER \$50	543	\$ 7,309
TOTAL	1569	\$ 1,230,199
6X. NATURE OF LARCENIES UNDER ITEM 6		
POCKET-PICKING	10	\$ 3,555
PURSE-SNATCHING	3	\$ 7,432
SHOPLIFTING	445	\$ 60,912
FROM MOTOR VEHICLE	398	\$ 567,947
MOTOR VEHICLE PARTS & ACCESSORIES	58	\$ 24,688
BICYCLES	123	\$ 86,484
FROM BUILDING(EX C&H)	220	\$ 151,819
FROM COIN-OP MACHINES	2	\$ 360
ALL OTHER	310	\$ 327,002
TOTAL LARCENY	1569	\$ 1,230,199
MOTOR VEHICLE THEFT	307	\$ 2,059,346
STOLEN & RECOVERED LOCALLY	228	\$ 50,858
STOLEN LOCALLY & RECOVERED OTHER	33	
TOTAL STOLEN OTHER & RECOVERED LOCAL	261	\$ 50,858
STOLEN IN OTHER JURIS & RECOVERED LOCALLY	30	
TOTAL MOTOR VEHICLE THEFT	307	\$ 2,059,346
GRAND TOTAL	2419	\$ 4,217,063

PROPERTY BY TYPE AND VALUE

Type of Property	Monetary Value of Property	Stolen in Your Jurisdiction
(1)	STOLEN (2)	RECOVERED (3)
CURRENCY, NOTES, ETC.	\$ 150,421	\$ 585
JEWELRY & PRECIOUS METALS	\$ 121,739	\$ 2,193
CLOTHING AND FURS	\$ 209,069	\$ 10,688
LOCALLY STOLEN MOTOR VEHICLE	\$ 2,189,529	\$ 1,873,204
OFFICE EQUIPMENT	\$ 102,890	\$ 7,682
TV, RADIOS, CAMERAS, ETC.	\$ 63,859	\$ 12,627
FIREARMS	\$ 127,995	\$ 11,805
HOUSEHOLD GOODS	\$ 42,640	\$ 829
CONSUMABLE GOODS	\$ 57,710	\$ 7,011
LIVESTOCK	\$ 1,500	
MISCELLANEOUS	\$ 1,149,711	\$ 178,203
GRAND TOTAL	\$ 4,217,063	\$ 2,104,827

AGENCY: STATEWIDE Sep-2018

LAW ENFORCEMENT OFFICERS KILLED OR ASSAULTED

		Ту	pe of V	/eapon				Type	of Assig	nment			
	Total		Knife or other	Other	Hands, fists,	Two-	One-o		Detect special		Otl	her	Officer
	assaults by weapon	Firearm	cutting instru- ment	danger -ous weapon	feet, etc.	officer vehicle	Alone	Asst	Alone	Ast	Alone	Asst	assaults cleared
Type of activity	А	В	С	D	Е	F	G	Η	1	J	K	L	М
Responding to disturbance calls (family quarrels, person with firearm, etc.	26	3		1	22		9	17					24
2. Burglaries in progress or pursuing burglary suspects													
3. Robberies in progress or pursuing robbery suspects													
4. Attempting other arrests	17	3			14		3	14					17
5. Civil disorder (riot, mass disobedience, etc.)													
6. Handling, transporting, custody of prisoners	2				2		1	1					2
7. Investigating suspicious persons or circumstances	6			4	2			6					6
8. Ambush – no warning													
9. Mentally deranged	7				7	2		5					7
10. Traffic pursuits and stops	5			3	2		1	4					5
11. All other	3			1	2	1	1	1					3
12. TOTAL (1-11)	66	6		9	51	3	15	48					64
13. Number with person injury	9				9								
14. Number without personal injury	57	6		9	42								

15. Time of assaults	12 AM	2 AM	4 AM	6 AM	8 AM	10 AM	NOON	2 PM	4 PM	6 PM	8 PM	10 PM	UNK
	6	13	1	6	1	1	4	6	3	6	11	8	

											18 Ye	ears of	age a	ind ov	er									
											GE										_	RACE		
CLASSIFICATIONS OF OFFENSES	UCR	SE X	18	19	20	21	22	23	24	25 29	30 34	35 39	40 44	45 49	50 54	55 59	60 64	65 OV	тот	WHT	BLK	IND	ASN	PAC
MURDER/NONNEG MANSLAUGHTER	01A	М											2						2	1		2		
		F															1		1					
MANSLAUGHTER BY NEGLIGENCE	01B	М					1				1	1							3	1	1	1		
		F																						
RAPE	02	М	1	1		1					2	2	1		1				9	3		6		
		F																						
ROBBERY	03	М	1			3	1	1	2	7	1	4	1	2	1				24	14	4	12		
		F				1				1	3	1							6					
AGGRAVATED ASSAULT	04	М	1	4	1	6	6	1	9	25	17	20	17	12	5	6	4	2	136	68	17	84	7	
		F	1		2	2	1			8	11	6	2	2		4	1		40					
BURGLARY	05	М	4	1		2	1	1	2	7	5	4	2		1				30	21	2	12	1	
		F								3	1	1			1				6					
LARCENY	06	М	6	3	5	3	5	7	5	27	14	18	12	10	8	4	2		129	117	9	65	6	
		F	1	1	2		1	5	2	19	17	5	7	6			2		68					
MOTOR VEHICLE THEFT	07	М		2	3		1	2	2	8	7	2	1		1				29	21	6	15	4	
		F				1		1	2	3	2	2	1	2	3				17					
OTHER ASSAULTS	08	М	1	8	4	9	12	8	7	59	44	46	25	22	12	12	7	1	277	157	21	205	14	
		F	2		7	5	1	2	6	21	25	24	11	7	4	3	2		120					
ARSON	09	М	1							1		1							3		1	2		
		F																						
FORGERY	10	М								4	4	1	1						10	13	1	3	1	
		F							1	1	5		1						8					
FRAUD	11	М				1		1	2	1	2	1	1	1	1	1		1	13	9	2	7		
		F						1		1	2		1						5					
EMBEZZLEMENT	12	М								2		1							3	5				
		F						1		1									2					
STOLEN PROPERTY	13	М								1	3		1						5	3		4		
		F			1						1								2					
VANDALISM	14	M	2	2	2	1	1	2	1	18	4	5	2	1		1			42	31	8	28	3	
		F		1	2	1		3	1	6	8	1	1	3		1			28					
WEAPONS	15	М	2			2		2	1	8	5	2	1	2	2	2		1	30	21	2	8	5	
DDO OOTITUTION AND		F								3		2						1	6					
PROOSTITUTION AND COMMERCIALIZED VICE	16	М																						
		F																						
PROSTITUTION	16a	М																						
		F																						

PROMITTION 166 M R M R M R M R M R M R M R M R M R M R M R M R M R M R M R M R M R M R R												18 Ye	ears of	age a	ind ov	er								
Mathematical Holes Mathema											_											RACE		
PROMITTION 16		UCR		18	19	20	21	22	23	24									тот	WHT	BLK	IND	ASN	PAC
PROSITIVITION 16	ASSISTING OR PROMOTING PROSTITUTION	16b	М																					
PROSITIUTION 160 M			F																					
SEX OFFENSES 17	PURCHASING PROSTITUTION	16c	М																					
DRUGYSALEMAN 180 M			F																					
DRUGISALEMAN 1800 M F NARCOTICS 1804 M F N N N N N N N N N N N N	SEX OFFENSES	17	М								2	3	4	2		1	1	2	15	5	1	8	1	
NARCOTICS 1800 M			F																					
MARCOTICS 180e M	DRUG/SALE/MAN	180	М						1			3	2		2	1	1		10	5	3	2		
MARUJANA 1800 M			F																					
MARUUANA 1806 M	NARCOTICS	180a	М						1			2	1		1		1		6	2	3	1		
SYNTHETIC NARC 1806 M			F																					
SYNTHETIC NARC 1806 M F O O O O O O O O O O O O	MARIJUANA	180b	М									1							1	1				
OTHERNON-NARC 1804 M			F																					
OTHER/NON-NARC 1804 M	SYNTHETIC NARC	180c	М												1				1	1				
DRUG/POSSESSION 185 M			F																					
DRUG/POSSESSION 185	OTHER/NON-NARC	180d	М										1			1			2	1		1		
NARCOTICS 1856 M			F																					
NARCOTICS 1856 M	DRUG/POSSESSION	185	М	1	2		1	2	2	1	7	9	4	2	3	3	3		40	45	1	11	2	
MARIJUANA 1856 M 1 2			F	2	2		1		1		3	3	4	3					19					
MARIJUANA 185f M 1 2	NARCOTICS	185e	М				1				1	3	1		1		1		8	11				
SYNTHETIC NARC 1859 M F 2 1 1 1 1 1 1 1 1 2 1 1 1			F						1		2								3					
SYNTHETIC NARC 1859 M F O O O O O O O O O O O O	MARIJUANA	185f	М	1	2				1	1	1								6	4		4	1	
TAMILY/CHILD OTHER/NON-NARC F			F	2	1														3					
OTHER/NON-NARC 185h M F 1 1 1 1 1 1 4 4 2 2 1 1 1 1 1 1	SYNTHETIC NARC	185g	М					1			1	2	1	2		2	1		10	11		2		
F			F				1					1		1					3					
Table Tabl	OTHER/NON-NARC	185h	М					1	1		4	4	2		2	1	1		16	19	1	5	1	
F			F		1						1	2	4	2					10					
BOOKMAKING 19a M F	GAMBLING	19	М																					
NUMBERS 19b M			F																					
NUMBERS 19b M Image: Month of the content of the con	BOOKMAKING	19a	М																					
OTHER GAMBLING 19c M F 10 M F 11 11 11 12 11 11 13 14 15 11 13 31			F																					
OTHER GAMBLING 19c M F	NUMBERS	19b	М																					
FAMILY/CHILD 20 M 1 1 2 1 1 5 2 1 13 3			F																					
FAMILY/CHILD 20 M 1 1 2 1 1 5 2 1 13 3	OTHER GAMBLING	19c	М																					
			F																					
F 1 5 4 2 1 1 1 14	FAMILY/CHILD	20	М				1						2	1	1				5	2	1	13	3	
			F				1				5	4	2			1	1		14					

										Δ	GE			ila ov								RACE		
CLASSIFICATIONS OF OFFENSES	UCR	SE X	18	19	20	21	22	23	24	25 29	30 34	35 39	40 44	45 49	50 54	55 59	60 64	65 OV	тот	WHT	BLK	IND	ASN	PAC
DRIVING INFLUENCE																		OV.						TAC
	21	М	7	1	3	4	4	7	8	34	32	18	13	11	13	7	3		165	144	16	73	6	
LIQUOR LAWS		F	2	1	2	1	2	1	3	18	8	9	10	5	3	4	2	3	74					
LIQUOR LAWS	22	М	2	2	5	1				3	4	1	3	4	1	1	1		28	10	2	24		3
		F	1	2	2			1				3		1	1				11					
DRUNKENNESS	23	М						1		1	2		1						5			6		
		F							1										1					
DISORDERLY CONDUCT	24	М	1		1		2		2	7	13	9	2	3	5	1	2		48	19	5	48	2	
		F					1	1	1	4	3	6	5	2	1	2			26					
VAGRANCY	25	М										1							1			1		
		F																						
ALL OTHER	26	М	8	10	16	14	10	18	16	108	105	96	73	60	38	55	37	21	685	502	53	325	41	1
		F	2	4	7	4	2	3	11	48	54	42	17	13	15	8	3	4	237	002		020		·
SUSPICION	07			7	,	7		3	''	40	34	72	17	13	13	O	3	7	257					
	27	M																						
HUMAN		F																						
TRAFFICKING/COMMERCI AL SEX ACTS	30	М																						
		F																						
HUMAN TRAFFICKING/INVOLUNTA																								
RY SERVITUDE	31	М																						
		F																						
TOTAL BY SEX		М	38	36	40	49	46	54	58	330	280	245	164	134	94	95	56	28	1747	1217	156	965	96	4
		F	11	11	25	17	8	20	28	145	147	108	59	41	29	23	11	8	691					
GRAND TOTAL			49	47	65	66	54	74	86	475	427	353	223	175	123	118	67	36	2438	1217	156	965	96	4

	under	io real	rs of age	.										
					AC	3E		ı				RACE		
CLASSIFICATIONS OF OFFENSES	UCR	SEX	Under 10	10-12	13-14	15	16	17	тот	WHT	BLK	IND	ASN	PAC
MURDER/NONNEG MANSLAUGHTER	01A	М												
		F												
MANSLAUGHTER BY NEGLIGENCE	01B	М												
		F												
RAPE	02	М			1				1	1				
		F												
ROBBERY	03	М				1	1		2	1	1			
		F												
AGGRAVATED ASSAULT	04	М	1	3	1	2	2	2	11	5	1	6	1	
		F		1	1				2					
BURGLARY	05	М			1	3	1	2	7	6	2	5		
		F			4		1	1	6					
LARCENY	06	М		1	7	1	3	2	14	12		9	2	
		F	1	4	2	1		1	9					
MOTOR VEHICLE THEFT	07	М			4	3	4		11	8	2	1	2	
		F			1			1	2					
OTHER ASSAULTS	08	М		2	9	3	7	6	27	18	2	27	2	
- · · · - · · · · · · · · · · · · · · ·		F		1	10	4	3	4	22		_		_	
ARSON	09	M		2	10	1	1	•	4	3		3		
		F		_	1	1			2	ľ		ŭ		
FORGERY	10	M				1			1	1				
1.6.627.1		F				•				'				
FRAUD	11	М												
		F												
EMBEZZLEMENT	12	М								1				
	12	F						1	1					
STOLEN PROPERTY	13	М						'						
5.32EM (6.2M)		F												
VANDALISM	14	М		1	1	1			3	2		3	1	
VITE	14	F				1	1	1	3			3		
WEAPONS	4.5					ı		I I	3					
WEAT ONG	15	M F												
DROCTITUTION .	40													
PROSTITUTION	16	М												
PROGETITUTION		F												
PROSTITUTION	16a	M												
		F												

	under	18 Year	s of age)										
					AC	3E						RACE		
CLASSIFICATIONS OF OFFENSES	UCR	SEX	Under 10	10-12	13-14	15	16	17	тот	WHT	BLK	IND	ASN	PAC
ASSISTING OR PROMOTING PROSTITUTION	16b	М												
		F												
PURCHASING PROSTITUTION	16c	М												
		F												
SEX OFFENSES	17	М												
		F												
DRUG/SALE/MAN	180	М					1		1	1				
		F												
NARCOTICS	180a	М												
		F												
MARIJUANA	180b	М					1		1	1				
		F												
SYNTHETIC NARC	180c	М												
		F												
OTHER/NON-NARC	180d	М												
	1.000	F												
DRUG/POSSESSION	185	М		1	2	3	3	1	10	11	2	3	1	
DIGGII GGGLGGIGN	100	F		1	3	J	2	1	7	''				
NARCOTICS	185e	М			3		1		1	1				
William III	1000	F					•			'				
MARIJUANA	185f	М		1		3	2	1	7	9	2	2	1	
WAINGOAIVA	1001	F		1	3	3	2	1	7				'	
SYNTHETIC NARC	185g			'	1			'	1	1				
STATILE TO TAKE	1009	F			'					'				
OTHER/NON-NARC	185h	М			1				1			1		
STILLWING WING	10011	F			'									
GAMBLING	19	М												
GAMBLING	19	F												
POOLANAMA	10													
BOOKMAKING	19a	M												
NUMBERO	(2)	F												
NUMBERS	19b	M												
OTHER CAMPANIA		F												
OTHER GAMBLING	19c	M												
		F												
FAMILY/CHILD	20	М					1	1	2	3				
		F			1				1					

		18 Year	o or ag		AC	3E						RACE		
CLASSIFICATIONS OF OFFENSES	UCR	SEX	Under 10	10-12		15	16	17	тот	WHT	BLK	IND	ASN	PAC
DRIVING INFLUENCE	21	М	10					2	2		52.1.	2		
5.4.7.10 1.11 252.102	-	F										_		
LIQUOR LAWS	22	М					3	1	4	7		1	1	
		F				1	2	2	5	·		·	·	
DRUNKENNESS	23	М					_					1		
		F			1				1					
DISORDERLY CONDUCT	24	М				1			1	1				
		F												
VAGRANCY	25	М												
		F												
ALL OTHER	26	М			1	2	2	3	8	4	3	6		
		F			1		1	3	5					
SUSPICION	27	М												
		F												
CURFEW	28	М												
		F												
RUN-AWAYS	29	М												
		F												
HUMAN TRAFFICKING/COMMERCIAL SEX ACTS	30	М												
		F												
HUMAN TRAFFICKING/INVOLUNTARY SERVITUDE	31	М												
		F												
TOTAL BY SEX		М	1	10	27	22	29	20	109	85	13	67	10	
		F	1	7	25	8	10	15	66					
GRAND TOTAL			2	17	52	30	39	35	175	85	13	67	10	

MONTHLY RETURN OF ARSON OFFENSES KNOWN TO LAW ENFORCEMENT

1	2	3	4	5	6	7	8
PROPERTY CLASSIFICATION	Offenses Reported or Known to Police (Include Unfounded and attempts)	Unfounded, i.e. False or Baseless Complaints	Number of Actual Offenses (Column 2 Minus Column 3) (Include Attempts)	Total Offenses Cleared by Arrest or Exceptional Means (Include Column 6)	Number of Clearances Involving Only Persons Under 18 Years of Age	Offenses Where Structures Uninhabited, Abandoned, or not Normally in Use	Estimated Value of Property Damage
STRUCTURAL							
D. Industrial/Manufacturing:							
F. Community/Public: Churches, Jails, Schools, Colleges, Hosptials, etc.	2		2	2	2	1	\$500
A. Single Occupancy Residential: Houses, Townhouses, Duplexes, etc.	1		1				\$200
G. All Other Structure: Out Buildings, Monuments, Buildings Under Constructions, etc.							
B. Other Residential: Apartments, Tenements, Flats, Hotels, Motels, Inns, Dormitories, Boarding Houses, etc.	4		4	2			\$125,750
C. Storage: Barns, Garages, Warehouses, etc.	1		1				\$3,750
E. Other Commercial: Stores, Restaurants, Offices, etc.	2		2			1	\$500,003
TOTAL STRUCTURAL	10		10	4	2	2	\$630,203
MOBILE							
H. Motor Vehicles: Automoblies, Trucks, Buses, Motorcycles, etc. UCR Definition	6		6				\$3,100
Other Mobile Property: Trailers, Recreational Vehicles, Airplanes, Boats, etc.	1	1					
TOTAL MOBILE	7	1	6				\$3,100
OTHER							
J. TOTAL OTHER Crops, Timber, Fences, Signs, etc.	1		1	1	1		\$400
TOTAL OTHER	1		1	1	1		\$400
GRAND TOTAL	18	1	17	5	3	2	\$633,703

AGENCY: STATEWIDE SEP-2018

HUMAN TRAFFICKING OFFENSES

(1)	(2)	(3)	(4)	(5)	(6)
Human Trafficking Classification	Offenses Reported	Unfounded Offenses	Actual Offenses	Offenses Cleared	Juveniles Only
Commercial Sex Acts	1		1		
Involuntary Servitude	1		1		
GRAND TOTAL	2		2		

RETURN A - MONTHLY RETURN OF OFFENSES KNOWN TO POLICE

(1)	(2)	(3)	(4)	(5)	(6)
Classification of Offense	Offenses Reported	Unfounded Offenses	Actual Offenses	Offenses Cleared	Juveniles Only
CRIMINAL HOMICIDE					
MURDER/NONNEG MANSLAUGHTER	5		5	3	
MANSLAUGHTER BY NEGLIGENCE	1		1	1	
TOTAL	6		6	4	
RAPE					
RAPE	181	2	179	24	11
ATTEMPTS TO COMMIT RAPE	11		11	3	
TOTAL	192	2	190	27	11
ROBBERY					
FIREARM	19		19	4	
KNIFE/CUTTING INSTRUMENT	5		5	2	
OTHER DANGEROUS WEAPON	11		11	3	
STRONG-ARM (HANDS, FISTS)	34		34	12	
TOTAL	69		69	21	
ASSAULT					
FIREARM	93	1	92	42	2
KNIFE OR CUTTING INSTRUMENT	56	1	55	48	5
OTHER DANGEROUS WEAPON	123	2	121	77	7
HANDS, FIST, FEET, AGGRAVATED	120	1	119	85	2
OTHER ASSAULTS - SIMPLE	857	15	842	506	39
TOTAL	1249	20	1229	758	55
BURGLARY					
FORCIBLE ENTRY	204	1	203	28	
UNLAWFUL ENTRY - NO FORCE	111	3	108	20	
ATTEMPTED FORCIBLE ENTRY	21		21	2	
TOTAL	336	4	332	50	
LARCENY-THEFT					
THEFT (EX MOTOR VEHICLE)	1404	26	1378	206	8
TOTAL	1404	26	1378	206	8
MOTOR VEHICLE THEFT					
AUTOS	188	6	182	47	4
TRUCKS AND BUSES	75	2	73	12	1
OTHER VEHICLES	30	1	29	3	1
TOTAL	293	9	284	62	6
GRAND TOTAL	3549	61	3488	1128	80

PROPERTY STOLEN BY CLASSIFICATION

CLASSIFICATION OF OFFENSES	NUMBER ACTUAL OFFENSES	VALUE OF PROPERTY STOLEN
MURDER/NONNEG MANSLAUGHTER	5	\$ 400
RAPE	190	\$ 6,450
ROBBERY		
HIGHWAY (STREET, ALLEYS, ETC.)	33	\$ 52,650
COMMERCIAL HOUSE	12	\$ 3,131
GAS OR SERVICE STATION	2	\$ 182
CONVENIENCE STORE	2	\$ 286
RESIDENCE	5	\$ 2,741
BANK		
MISCELLANEOUS	15	\$ 3,288
TOTAL ROBBERY	69	\$ 62,278
BURGLARY		
RESIDENCE (DWELLING)		
NIGHT (6PM-6AM)	46	\$ 67,253
DAY (6AM-6PM)	57	\$ 118,386
UNKNOWN	97	\$ 298,190
NON-RESIDENCE (STORE ETC.)		
NIGHT (6PM-6AM)	47	\$ 61,440
DAY (6AM-6PM)	36	\$ 61,770
UNKNOWN	49	\$ 155,195
TOTAL BURGLARY	332	\$ 762,234
LARCENY-THEFT		
\$200 AND OVER	652	\$ 3,596,419
\$50 TO \$200	262	\$ 26,691
UNDER \$50	464	\$ 7,844
TOTAL	1378	\$ 3,630,954
6X. NATURE OF LARCENIES UNDER ITEM 6		
POCKET-PICKING	5	\$ 2,679
PURSE-SNATCHING	1	
SHOPLIFTING	346	\$ 2,669,294
FROM MOTOR VEHICLE	412	\$ 337,547
MOTOR VEHICLE PARTS & ACCESSORIES	64	\$ 17,116
BICYCLES	65	\$ 30,996
FROM BUILDING(EX C&H)	186	\$ 195,496
FROM COIN-OP MACHINES	3	\$ 51
ALL OTHER	296	\$ 377,775
TOTAL LARCENY	1378	\$ 3,630,954
MOTOR VEHICLE THEFT	284	\$ 1,776,397
STOLEN & RECOVERED LOCALLY	240	\$ 8,500
STOLEN LOCALLY & RECOVERED OTHER	22	
TOTAL STOLEN OTHER & RECOVERED LOCAL	262	\$ 8,500
STOLEN IN OTHER JURIS & RECOVERED LOCALLY	7	
TOTAL MOTOR VEHICLE THEFT	284	\$ 1,776,397
GRAND TOTAL	2259	\$ 6,238,713

PROPERTY BY TYPE AND VALUE

Type of Property	Monetary Value of Property	Stolen in Your Jurisdiction
(1)	STOLEN (2)	RECOVERED (3)
CURRENCY, NOTES, ETC.	\$ 87,315	\$ 780
JEWELRY & PRECIOUS METALS	\$ 163,883	\$ 12,483
CLOTHING AND FURS	\$ 95,237	\$ 11,744
LOCALLY STOLEN MOTOR VEHICLE	\$ 1,913,782	\$ 1,886,071
OFFICE EQUIPMENT	\$ 97,351	\$ 6,401
TV, RADIOS, CAMERAS, ETC.	\$ 74,897	\$ 2,919
FIREARMS	\$ 85,959	\$ 19,872
HOUSEHOLD GOODS	\$ 66,240	\$ 3,903
CONSUMABLE GOODS	\$ 2,647,190	\$ 5,173
LIVESTOCK	\$ 350	\$ 350
MISCELLANEOUS	\$ 1,006,509	\$ 129,737
GRAND TOTAL	\$ 6,238,713	\$ 2,079,433

LAW ENFORCEMENT OFFICERS KILLED OR ASSAULTED

		Ту	pe of V	Veapon				Туре	of Assig	nment			
	Total		Knife or other	Other	Hands, fists,	Two-	One-o	fficer icle	Detect special		Otl	her	Officer
	assaults by weapon	Firearm	cutting instru- ment	danger -ous weapon	feet, etc.	officer vehicle	Alone	Asst	Alone	Ast	Alone	Asst	assaults cleared
Type of activity	А	В	С	D	Е	F	G	Н	_	J	K	L	М
Responding to disturbance calls (family quarrels, person with firearm, etc.	34	2	2	2	28		7	25				2	33
2. Burglaries in progress or pursuing burglary suspects													
3. Robberies in progress or pursuing robbery suspects													
4. Attempting other arrests	16				16	2	1	13					16
5. Civil disorder (riot, mass disobedience, etc.)													
6. Handling, transporting, custody of prisoners	7			1	6			7					7
7. Investigating suspicious persons or circumstances	3				3			3					3
8. Ambush – no warning													
9. Mentally deranged	2				2			2					2
10. Traffic pursuits and stops	6			5	1			4		2			6
11. All other	5	1			4		3	2					5
12. TOTAL (1-11)	73	3	2	8	60	2	11	56		2		2	72
13. Number with person injury	24			2	22								
14. Number without personal injury	49	3	2	6	38	1							

15. Time of assaults	12 AM	2 AM	4 AM	6 AM	8 AM	10 AM	NOON	2 PM	4 PM	6 PM	8 PM	10 PM	UNK
	12	6	4	2	3	8	2	6	12	5	4	9	

											18 Ye	ears of	age a	and ov	er									
01.400/=10.4=10.11											GE	l										RACE		
CLASSIFICATIONS OF OFFENSES	UCR	SE X	18	19	20	21	22	23	24	25 29	30 34	35 39	40 44	45 49	50 54	55 59	60 64	65 OV	тот	WHT	BLK	IND	ASN	PAC
MURDER/NONNEG MANSLAUGHTER	01A	М								2									2		1	1		
		F																						
MANSLAUGHTER BY NEGLIGENCE	01B	М								1									1	1				
		F																						
RAPE	02	М				1		1		1	3	1	2	1	1			1	12	2	2	7	1	
		F																						
ROBBERY	03	М		1		2	1	1	1	2	6	1	1	1	2				19	7	2	8	4	
		F										2							2					
AGGRAVATED ASSAULT	04	М	3	2	6	7	8	6	1	27	25	22	15	8	11	6	1	2	150	62	19	95	9	1
		F	2		1	2	1	2	1	10	4	2	4	4	1	1		1	36					
BURGLARY	05	М					1	1	1	8	10	7	5	2	1			1	37	29	3	9	3	
		F							1	5		1							7					
LARCENY	06	М	1	4	6	2	1	3	3	27	20	24	8	9	5	3	1	1	118	100	18	53	4	
		F				3	5	1		12	15	6	6	5	3		1		57					
MOTOR VEHICLE THEFT	07	М		1		1	2	2	3	5	9	9	6	1	1		1		41	28	4	16	5	
		F		1		1				3	5	1	1						12					
OTHER ASSAULTS	08	М	1	3	14	11	8	7	11	59	46	50	21	24	11	10	4	3	283	153	15	224	6	3
		F	1	4	3	4	5	4	4	17	23	17	8	11	9	6	1	1	118					
ARSON	09	М															1		1	1				
		F																						
FORGERY	10	М							1			2							3	2	1	1	1	
		F						1			1								2					
FRAUD	11	М											1		2		2		5	5	3	1		
		F									1	3							4					
EMBEZZLEMENT	12	М																				1	1	
		F						1				1							2					
STOLEN PROPERTY	13	М		2				1		1		3							7	5		2	2	
		F										1	1						2					
VANDALISM	14	М	1	2	1	4		4	4	9	11	6	5	4	2	1	1		55	30	5	37	7	
		F	1		1	1			1	3	4	4	4	1	3	1			24					
WEAPONS	15	М	1			2				8	3	2	3	3	3	2	1	1	29	24	4	5	2	
		F							1		3	2							6					
PROSTITUTION	16	М																						
		F																						
PROSTITUTION	16a	М																						
		F																						

Mathematical line												18 Ye	ears of	age a	nd ov	er									
PARTICIPATION 10 10 10 10 10 10 10 10 10 10 10 10 10											A	AGE											RACE		
PROMITITION 10	OFFENSES	UCR	SE X	18	19	20	21	22	23	24	25 29	30 34	35 39		45 49	50 54	55 59	60 64		тот	WHT	BLK	IND	ASN	PAC
PROSITITION RECOMPOSATE SINCE	PROMOTING	16b	М																						
PROSITITION RECOMPOSATE SINCE			F																						
Secontrol Seco	PURCHASING	160																							
Seminormation and the seminormation and seminorm	PROSTITUTION	100																							
Part	SEX OFFENSES	17							4		_	2	4		0		4	4	0	16	-	1	11		
Marke Mark		''							'				4	1			1	'	3		5	'	11		
MARCOTICS 16 1 1 1 1 1 1 1 1 1 1 1 1 1 1 1 1 1 1	DRUG/SALE/MAN	180		2							1	5	1		1		1				11	3	2	1	
MARCOTICS 1804 M 0 0 0 0 0 0 0 0 0		100						1			<u> </u>											3	2		
Mariulana Mari	NARCOTICS	1802						'			1			2	1		1				a	3	1	1	
MARIUANA MARIUA		1000						1													J				
Marchine	MARIJUANA	180h										·													
SYNTHETIC NARC 180 180 180 180 180 180 180 18		1000																							
Mathematical Region	SYNTHETIC NARC	180c		2																2	2		1		
OTHERNON-NARC 18-06 18-0		1.000		_									1								_		·		
DRIGHOUSESSION Fig. Fig.	OTHER/NON-NARC	180d																		·					
DRIGITOSSESSION 185																									
MARCOTICS 1856 M S S S S S S S S S	DRUG/POSSESSION	185	М	3	2		1	2		2	13	11	4	3	2	2	2			47	42	5	14	2	
MARIJUANA 1856 M 2 2 3 3 3 3 4 5 4 4 5 5 5 5 5 5									2																
MARJUANA 1857 M 2 N 3 N 4 N 5 N 5 N 5 N 5 N 6 N 7 N 8 N	NARCOTICS	185e	М					1			6	2		2		1	1			13	16		4	1	
SYNTHETIC NARC 1859 18			F					1	1		3	1	1	1						8					
SYNTHETIC NARC 1859 M 1	MARIJUANA	185f	М	2								1	1		1					5	5		3		
F F F F F F F F F F			F	1	2															3					
Commonwork Com	SYNTHETIC NARC	185g	М	1			1	1			1	1	1	1						7	6	2	2		
F									1			1		1						3					
GAMBLING 19 M IIIIIIIIIIIIIIIIIIIIIIIIIIIIIIIIIIII	OTHER/NON-NARC	185h	М		2					2	6	7	2		1	1	1			22	15	3	5	1	
$ \begin{array}{c c c c c c c c c c c c c c c c c c c $			F								1	1								2					
BOOKMAKING 19a M F NUMBERS 19b M F N N N N N N N N N N N N	GAMBLING	19	М																						
NUMBERS 19b M R M M M M M M M M M M M			F																						
NUMBERS 19b M	BOOKMAKING	19a	М																						
THE SAMBLING 190 M			F																						
OTHER GAMBLING 19c M F N N N N N N N N N N N N	NUMBERS	19b	М																						
FAMILY/CHILD 20 M			F																						
FAMILY/CHILD 20 M 1 1 3 2 2 1 1 1 1 1 1 1 1 1 1 1 1 1 1 1	OTHER GAMBLING	19c	М																						
			F																						
F 1 2 3 3 3 1 13	FAMILY/CHILD	20	М						1		3		2	2	1	1				10	8	1	13	1	
			F								1	2	3	3	3	1				13					

			AGE																					
										Δ	GE											RACE		
CLASSIFICATIONS OF OFFENSES	UCR	SE X	18	19	20	21	22	23	24	25 29	30 34	35 39	40 44	45 49	50 54	55 59	60 64	65 OV	тот	WHT	BLK	IND	ASN	PAC
DRIVING INFLUENCE	21	М	1	3	2	8	6	5	2	37	25	22	13	19	16	16	5	4	184	170	15	81	10	
		F		3		3	7	4	4	16	16	9	10	6	10	4			92					
LIQUOR LAWS	22	М	2	4		1	2	1	2	3		2	1	1					19	9	1	17	1	1
		F	2	1	1	1		1				2		2					10					
DRUNKENNESS	23	М																						
		F																						
DISORDERLY CONDUCT	24	М			2	4	1		4	8	8	2	4	1	4	4	1		43	13	4	49		
		F	1	1	2	1			2	5	4	3	2	1			1		23					
VAGRANCY	25	М	1																1			1		
		F																						
ALL OTHER	26	М	8	13	16	18	12	21	13	118	104	95	63	41	34	41	20	11	628	444	71	314	40	
		F		3	4	9	7	3	6	55	50	40	17	17	19	6	2	3	241					
SUSPICION	27	М																						
		F																						
HUMAN TRAFFICKING/COMMERCI																								
AL SEX ACTS	30	М																						
		F																						
HUMAN TRAFFICKING/INVOLUNTA RY SERVITUDE	31	М																						
		F																						
TOTAL BY SEX		М	24	37	47	62	44	55	48	335	288	259	155	121	96	87	39	27	1724	1151	178	962	100	5
		F	8	15	12	25	27	19	20	131	132		59	50	46	18	5	5	672	,,,,,,		002		
		Ë	٦	10	12	20		10	20	101	102	100	00	50	70	10		<u> </u>	012					
GRAND TOTAL			32	52	59	87	71	74	68	466	420	359	214	171	142	105	44	32	2396	1151	178	962	100	5
					بنب	<u> </u>										. ,,,							. 30	—

	under	18 Yea	is or ago	e										
					AC	GE .						RACE		
CLASSIFICATIONS OF OFFENSES	UCR	SEX	Under 10	10-12	13-14	15	16	17	тот	WHT	BLK	IND	ASN	PAC
MURDER/NONNEG MANSLAUGHTER	01A	М												
		F												
MANSLAUGHTER BY NEGLIGENCE	01B	М												
		F												
RAPE	02	М			1	2		1	4	3		1		
		F												
ROBBERY	03	М												
		F												
AGGRAVATED ASSAULT	04	М			2	3	3	1	9	6	1	7		
		F		2	1	1	1		5					
BURGLARY	05	М					1	1	2		2			
		F												
LARCENY	06	М		1	2		2	2	7	6	4	1		
		F				3	1		4					
MOTOR VEHICLE THEFT	07	М			1	2	2		5	3	1	3		
		F					2		2					
OTHER ASSAULTS	08	М		1	3	10	4	4	22	18	2	11	1	
		F		2	4	4			10					
ARSON	09	М			2				2			2		
		F												
FORGERY	10	М												
		F												
FRAUD	11	М				1			1		1			
		F												
EMBEZZLEMENT	12	М												
		F												
STOLEN PROPERTY	13	М				1			1	1	1			
		F				1			1					
VANDALISM	14	M	1		2	2	2	1	8	4	2	4		
		F			2				2					
WEAPONS	15	М			_	3			3		1	2	1	
		F			1				1					
PROSTITUTION	16	М			'									
		F												
PROSTITUTION	16a	М												
	100	F												
		L -		L				.						

					AC	3E						RACE		
CLASSIFICATIONS OF OFFENSES	UCR	SEX	Under 10	10-12	13-14	15	16	17	тот	WHT	BLK	IND	ASN	PAC
ASSISTING OR PROMOTING PROSTITUTION	16b	М												
		F												
PURCHASING PROSTITUTION	16c	М												
		F												
SEX OFFENSES	17	М				2	1		3			3		
		F												
DRUG/SALE/MAN	180	М			1				1	1				
		F												
NARCOTICS	180a	М												
		F												
MARIJUANA	180b	М												
		F												
SYNTHETIC NARC	180c	М			1				1	1				
		F												
OTHER/NON-NARC	180d	М												
		F												
DRUG/POSSESSION	185	М			3	6	4	5	18	20		6	2	
		F		1	4	1	1	3	10					
NARCOTICS	185e	М								1				
		F			1				1					
MARIJUANA	185f	М			3	6	4	5	18	19		6	2	
		F		1	3	1	1	3	9					
SYNTHETIC NARC	185g	М												
		F												
OTHER/NON-NARC	185h	М												
		F												
GAMBLING	19	М												
		F												
BOOKMAKING	19a	М												
		F												
NUMBERS	19b	М												
		F												
OTHER GAMBLING	19c	М												
		F												
FAMILY/CHILD	20	М												
		F												

			3 or age		AC	3E						RACE		
CLASSIFICATIONS OF OFFENSES	UCR	SEX	Under 10	10-12	13-14	15	16	17	тот	WHT	BLK	IND	ASN	PAC
DRIVING INFLUENCE	21	М					1	2	3	2		1		
		F												
LIQUOR LAWS	22	М				1			1	1	1	2		
		F				1	1	1	3					
DRUNKENNESS	23	М												
		F												
DISORDERLY CONDUCT	24	М												
		F												
VAGRANCY	25	М												
		F												
ALL OTHER	26	М		1	4	2	3	4	14	10	3	5	2	
		F			1	1		4	6					
SUSPICION	27	М												
		F												
CURFEW	28	М												
		F												
RUN-AWAYS	29	М								1				
		F			1				1					
HUMAN TRAFFICKING/COMMERCIAL SEX ACTS	30	М												
		F												
HUMAN TRAFFICKING/INVOLUNTARY SERVITUDE	31	М												
		F												
TOTAL BY SEX		М	1	3	21	35	23	21	104	76	19	48	6	
		F		5	14	12	6	8	45					
GRAND TOTAL			1	8	35	47	29	29	149	76	19	48	6	

MONTHLY RETURN OF ARSON OFFENSES KNOWN TO LAW ENFORCEMENT

1	2	3	4	5	6	7	8
PROPERTY CLASSIFICATION	Offenses Reported or Known to Police (Include Unfounded and attempts)	Unfounded, i.e. False or Baseless Complaints	Number of Actual Offenses (Column 2 Minus Column 3) (Include Attempts)	Total Offenses Cleared by Arrest or Exceptional Means (Include Column 6)	Number of Clearances Involving Only Persons Under 18 Years of Age	Offenses Where Structures Uninhabited, Abandoned, or not Normally in Use	Estimated Value of Property Damage
STRUCTURAL							
G. All Other Structure: Out Buildings, Monuments, Buildings Under Constructions, etc.							
A. Single Occupancy Residential: Houses, Townhouses, Duplexes, etc.	1		1	1			
E. Other Commercial: Stores, Restaurants, Offices, etc.	1		1				\$5,100
B. Other Residential: Apartments, Tenements, Flats, Hotels, Motels, Inns, Dormitories, Boarding Houses, etc.							
F. Community/Public: Churches, Jails, Schools, Colleges, Hospitals, etc.	1		1	1	1		\$50
C. Storage: Barns, Garages, Warehouses, etc.							
D. Industrial/Manufacturing:							
TOTAL STRUCTURAL	3		3	2	1		\$5,150
MOBILE							
H. Motor Vehicles: Automoblies, Trucks, Buses, Motorcycles, etc. UCR Definition	2		2				\$27,262
I. Other Mobile Property: Trailers, Recreational Vehicles, Airplanes, Boats, etc.							
TOTAL MOBILE	2		2				\$27,262
OTHER							
J. TOTAL OTHER Crops, Timber, Fences, Signs, etc.	2		2	1			\$101
TOTAL OTHER	2		2	1			\$101
GRAND TOTAL	7		7	3	1		\$32,513

RETURN A - MONTHLY RETURN OF OFFENSES KNOWN TO POLICE

(1)	(2)	(3)	(4)	(5)	(6)
Classification of Offense	Offenses Reported	Unfounded Offenses	Actual Offenses	Offenses Cleared	Juveniles Only
CRIMINAL HOMICIDE					
MURDER/NONNEG MANSLAUGHTER	6		6	3	
MANSLAUGHTER BY NEGLIGENCE					
TOTAL	6		6	3	
RAPE					
RAPE	84	2	82	62	5
ATTEMPTS TO COMMIT RAPE	6		6	2	1
TOTAL	90	2	88	64	6
ROBBERY					
FIREARM	17	1	17	2	1
KNIFE/CUTTING INSTRUMENT	8		8	5	
OTHER DANGEROUS WEAPON	8		8	5	
STRONG-ARM (HANDS, FISTS)	28		28	11	
TOTAL	61		61	23	
ASSAULT					
FIREARM	67	2	65	40	
KNIFE OR CUTTING INSTRUMENT	64	1	63	48	2
OTHER DANGEROUS WEAPON	101	5	96	67	1
HANDS, FIST, FEET, AGGRAVATED	113	1	113	73	4
OTHER ASSAULTS - SIMPLE	835	28	807	510	45
TOTAL	1180	36	1144	738	52
BURGLARY					
FORCIBLE ENTRY	188	1	187	26	2
UNLAWFUL ENTRY - NO FORCE	98	2	96	20	1
ATTEMPTED FORCIBLE ENTRY	18	3	15	3	
TOTAL	304	6	298	49	3
LARCENY-THEFT					
THEFT (EX MOTOR VEHICLE)	1176	15	1161	206	11
TOTAL	1176	15	1161	206	11
MOTOR VEHICLE THEFT		1			
AUTOS	149	2	147	34	2
TRUCKS AND BUSES	75		75	24	1
OTHER VEHICLES	24	1	24	2	
TOTAL	248	2	246	60	3
GRAND TOTAL	3065	61	3004	1143	75

PROPERTY STOLEN BY CLASSIFICATION

CLASSIFICATION OF OFFENSES	NUMBER ACTUAL OFFENSES	VALUE OF PROPERTY STOLEN
MURDER/NONNEG MANSLAUGHTER	6	
RAPE	88	
ROBBERY		
HIGHWAY (STREET, ALLEYS, ETC.)	19	\$ 2,127
COMMERCIAL HOUSE	15	\$ 1,331
GAS OR SERVICE STATION	3	\$ 1,030
CONVENIENCE STORE	3	\$ 305
RESIDENCE	13	\$ 3,142
BANK	1	\$ 200
MISCELLANEOUS	7	\$ 1,907
TOTAL ROBBERY	61	\$ 10,042
BURGLARY		
RESIDENCE (DWELLING)		
NIGHT (6PM-6AM)	38	\$ 27,680
DAY (6AM-6PM)	55	\$ 167,843
UNKNOWN	85	\$ 593,576
NON-RESIDENCE (STORE ETC.)		
NIGHT (6PM-6AM)	45	\$ 41,737
DAY (6AM-6PM)	43	\$ 38,273
UNKNOWN	32	\$ 172,251
TOTAL BURGLARY	298	\$ 1,041,360
LARCENY-THEFT		
\$200 AND OVER	500	\$ 745,200
\$50 TO \$200	269	\$ 27,766
UNDER \$50	392	\$ 4,935
TOTAL	1161	\$ 777,901
6X. NATURE OF LARCENIES UNDER ITEM 6		
POCKET-PICKING	8	\$ 5,378
PURSE-SNATCHING	4	\$ 376
SHOPLIFTING	313	\$ 56,709
FROM MOTOR VEHICLE	309	\$ 333,355
MOTOR VEHICLE PARTS & ACCESSORIES	68	
BICYCLES	33	\$ 18,187
FROM BUILDING(EX C&H)	192	\$ 180,039
FROM COIN-OP MACHINES	3	\$2
ALL OTHER	231	\$ 171,388
TOTAL LARCENY	1161	\$ 777,901
MOTOR VEHICLE THEFT	246	\$ 2,243,662
STOLEN & RECOVERED LOCALLY	218	\$ 66,900
STOLEN LOCALLY & RECOVERED OTHER	12	+ ==,000
TOTAL STOLEN OTHER & RECOVERED LOCAL	230	\$ 66,900
STOLEN IN OTHER JURIS & RECOVERED LOCALLY	11	+ 55,500
TOTAL MOTOR VEHICLE THEFT	246	\$ 2,243,662
GRAND TOTAL	1860	

PROPERTY BY TYPE AND VALUE

Type of Property	Monetary Value of Property	Stolen in Your Jurisdiction
(1)	STOLEN (2)	RECOVERED (3)
CURRENCY, NOTES, ETC.	\$ 101,182	\$ 202
JEWELRY & PRECIOUS METALS	\$ 158,409	\$ 10,000
CLOTHING AND FURS	\$ 106,376	\$ 18,131
LOCALLY STOLEN MOTOR VEHICLE	\$ 2,191,447	\$ 1,705,499
OFFICE EQUIPMENT	\$ 103,704	\$ 2,243
TV, RADIOS, CAMERAS, ETC.	\$ 78,295	\$ 6,314
FIREARMS	\$ 142,165	\$ 19,117
HOUSEHOLD GOODS	\$ 66,831	\$ 2,042
CONSUMABLE GOODS	\$ 55,659	\$ 2,270
LIVESTOCK	\$ 140	
MISCELLANEOUS	\$ 1,068,757	\$ 496,028
GRAND TOTAL	\$ 4,072,965	\$ 2,261,846

LAW ENFORCEMENT OFFICERS KILLED OR ASSAULTED

		Ту	pe of V	Veapon				Type	of Assig	nment			
	Total		Knife or other	Other	Hands, fists,	Two-	One-o		Detect special		Otl	ner	Officer
	assaults by weapon	Firearm	cutting instru- ment	danger -ous weapon	feet, etc.	officer vehicle	Alone	Asst	Alone	Ast	Alone	Asst	assaults cleared
Type of activity	Α	В	С	D	Е	F	G	Н	1	J	K	L	M
Responding to disturbance calls (family quarrels, person with firearm, etc.	27	1		2	24		3	22				2	27
2. Burglaries in progress or pursuing burglary suspects	3			1	2			3					3
3. Robberies in progress or pursuing robbery suspects													
4. Attempting other arrests	15		2	2	11		4	11					15
5. Civil disorder (riot, mass disobedience, etc.)													
6. Handling, transporting, custody of prisoners	7		2		5		1	6					7
7. Investigating suspicious persons or circumstances	7				7		2	5					7
8. Ambush – no warning													
9. Mentally deranged	1				1			1					1
10. Traffic pursuits and stops	11			3	8		3	8					11
11. All other	3				3		2	1					3
12. TOTAL (1-11)	74	1	4	8	61		15	57				2	74
13. Number with person injury	18			2	16								
14. Number without personal injury	56	1	4	6	45								

15. Time of assaults	12 AM	2 AM	4 AM	6 AM	8 AM	10 AM	NOON	2 PM	4 PM	6 PM	8 PM	10 PM	UNK
	16	10	6	1	3	4	8	5	3	6	6	6	

											18 Ye	ears of	age a	and ov	er									
											GE											RACE		
CLASSIFICATIONS OF OFFENSES	UCR	SE X	18	19	20	21	22	23	24	25 29	30 34	35 39	40 44	45 49	50 54	55 59	60 64	65 OV	тот	WHT	BLK	IND	ASN	PAC
MURDER/NONNEG MANSLAUGHTER	01A	М	1								2	1							4	1		3		
		F																						
MANSLAUGHTER BY NEGLIGENCE	01B	М																						
		F																						
RAPE	02	М	1							6	1		1	2		1	2		14	3	1	10		
		F																						
ROBBERY	03	М							1	7	3	1	1	2					15	8	1	9		
		F					1				2								3					
AGGRAVATED ASSAULT	04	М	1	4	4	2	6	4	4	24	15	20	17	11	11	2	3	1	129	68	15	77	5	
		F		1	2	2	2	1	4	8	6	2	2	3	1	1	1		36					
BURGLARY	05	М	1	1		1	1	1	2	5	1	4	3	6	3	1	1		31	18	5	13	2	
		F								3		2				1	1		7					
LARCENY	06	М	4	4	3	4	5	3	4	21	16	13	7	11	2	5	1		103	101	10	57	1	
		F		1	2		1	2	2	21	20	10	1	3	1			2	66					
MOTOR VEHICLE THEFT	07	М			1	3	2	3	3	11	8	5	1	2	1	1			41	29	6	8	4	
		F				1				2	2	1							6					
OTHER ASSAULTS	08	М	7	6	7	8	6	5	11	54	44	46	21	9	22	12	4	1	263	150	21	215	8	
		F	7	6	6	5	4	4	4	23	19	16	14	6	9	5	2	1	131					
ARSON	09	М												1					1	2				
		F													1				1					
FORGERY	10	М			1				1	1		1							4	5				
		F								1									1					
FRAUD	11	М					1			1	1	1		1		2			7	9	1	4		
		F		1					1		1	3		1					7					
EMBEZZLEMENT	12	М																						
OTOLEN BROBERTY		F																						
STOLEN PROPERTY	13	М			1						1	1		3					6	7		2		
		F					1	1	1										3					
VANDALISM	14	М	1	3	1	1		3	3	13	11	6	5	7	5	3			62	50	5	35	4	
		F	2	2		1		1	3	10	7	1	3	1	1				32					
WEAPONS	15	М			1	1	2	2	1	2	4	4	2	3	1				23	18		5	3	
DDO OOTITUTION AND		F							2			1							3					
PROOSTITUTION AND COMMERCIALIZED VICE	16	М																						
		F																						
PROSTITUTION	16a	М																						
		F																						

											18 Ye	ears of	age a	nd ov	er									
										_	GE											RACE		
CLASSIFICATIONS OF OFFENSES	UCR	SE X	18	19	20	21	22	23	24	25 29	30 34	35 39	40 44	45 49	50 54	55 59	60 64	65 OV	тот	WHT	BLK	IND	ASN	PAC
ASSISTING OR PROMOTING PROSTITUTION	16b	М																						
		F																						
PURCHASING PROSTITUTION	16c	М																						
		F																						
SEX OFFENSES	17	М				1				1	3	4	2	1	1	1	1	1	16	6	3	7		
		F																						
DRUG/SALE/MAN	180	М	2		1			1		2	4	4							14	14		3		
		F	1								1	1							3					
NARCOTICS	180a	М						1		1	2								4	4		2		
		F	1									1							2					
MARIJUANA	180b	М	2		1														3	3				
		F																						
SYNTHETIC NARC	180c	М								1	1	4							6	6		1		
		F									1								1					
OTHER/NON-NARC	180d	М									1								1	1				
		F																						
DRUG/POSSESSION	185	М	3	6			1	1		10	8	5	2		3	2			41	26	4	18	5	
		F	1	1				1		2	3	3				1			12					
NARCOTICS	185e	М						1		2	3	3			1	1			11	8		5	1	
		F								1	2								3					
MARIJUANA	185f	М	3	4			1			1	1				2	1			13	9	2	4	3	
		F	1	1							1	1				1			5					
SYNTHETIC NARC	185g	М																				1		
		F										1							1					
OTHER/NON-NARC	185h	М		2						7	4	2	2						17	9	2	8	1	
		F						1		1		1							3					
GAMBLING	19	М																						
		F																						
BOOKMAKING	19a	М																						
		F																						
NUMBERS	19b	М																						
		F																						
OTHER GAMBLING	19c	М																						
									I															
		F																						
FAMILY/CHILD	20	F M									3		1						4	4	1	8		

			AGE																					
										Δ	GE											RACE		
CLASSIFICATIONS OF OFFENSES	UCR	SE X	18	19	20	21	22	23	24	25 29	30 34	35 39	40 44	45 49	50 54	55 59	60 64	65 OV	тот	WHT	BLK	IND	ASN	PAC
DRIVING INFLUENCE	21	М	3		4	7	10	4	4	35	27	24	12	17	10	9	3	6	175	159	16	56	10	
		F	2	2	1	4	2	4	1	12	10	9	3	6	4	4	2		66					
LIQUOR LAWS	22	М	2		1				2		3	2	2	1		1	1	1	16	6	1	18		
		F	1	1						2		1	1		1	1	1		9					
DRUNKENNESS	23	М																						
		F																						
DISORDERLY CONDUCT	24	М	1		1	1		1	1	10	6	5	4	3		5	4	1	43	18	4	37		
		F	1		1		1			3		4	2	1	2	1			16					
VAGRANCY	25	М											1	2	4			1	8	3	1	3	1	
		F																						
ALL OTHER	26	М	1	9	16	19	10	19	15	122	117	78	55	46	35	30	14	8	594	390	76	317	34	
		F	1	1	6	3	6	4	11	46	48	39	20	18	7	5	6	2	223					
SUSPICION	27	М																						
		F																						
HUMAN TRAFFICKING/COMMERCI																								
AL SEX ACTS	30	М																						
		F																						
HUMAN TRAFFICKING/INVOLUNTA RY SERVITUDE	31	М																						
		F																						
TOTAL BY SEX		М	28	33	42	48	44	47	52	325	278	225	137	128	98	75	34	20	1614	1095	171	905	77	
		F	16	16	18	16	19	18	30	138	120	93	46	40	27	19	13	5	634	1000	.,,	000		
		Ė	"	10	10	-10	10	10		100	120	33	1 70	70		13	10	<u> </u>	007					
GRAND TOTAL			44	49	60	64	63	65	82	463	398	318	183	168	125	94	47	25	2248	1095	171	905	77	
5.5.11D 151/1L				70	۳	<u> </u>	٥	_ ~	_~_	1 700	3	<u> </u>		. 30							, .	330	• •	$ldsymbol{ldsymbol{eta}}$

	under	18 Yeai	rs of age	9										
					AC	3E						RACE		
CLASSIFICATIONS OF OFFENSES	UCR	SEX	Under 10	10-12	13-14	15	16	17	тот	WHT	BLK	IND	ASN	PAC
MURDER/NONNEG MANSLAUGHTER	01A	М												
		F												
MANSLAUGHTER BY NEGLIGENCE	01B	М												
		F												
RAPE	02	М		1		1		1	3	3				
		F												
ROBBERY	03	М												
		F												
AGGRAVATED ASSAULT	04	М				1	1	2	4	2	2	2		
		F			1			1	2					
BURGLARY	05	М			1	1		3	5	6	1			
		F						2	2					
LARCENY	06	М			2	3	2		7	5	3	3	2	
		F			2	1	2	1	6					
MOTOR VEHICLE THEFT	07	М			2	7	7	2	18	14	5	7		
MOTOR VEHICLE THE T		F		1	5	1	,	1	8	''		,		
OTHER ASSAULTS	08	М			2	3	1	1	7	5	2	6		
o merchoonoero		F			2	1	2	1	6	ľ	_			
ARSON	09	М			2	•	2	'	0					
Autosi		F												
FORGERY	10	М												
TOROLIN	10	F												
FRAUD	11	М												
TRAUD	''	F												
EMBEZZLEMENT	12	М												
LINDLZZELIVIENT	12	F												
STOLEN PROPERTY	13	М					1		1		1			
STOLEN PROPERTY	13	F					·		1		'			
VANDALISM	44			4	0	2	4	4	14			F		
A VIADALIOINI	14	М		1	2	3	1	4	11	5	3	5		
WE ADONG		F					1	1	2					
WEAPONS	15	M			1				1			1		
		F												
PROSTITUTION	16	M												
		F												
PROSTITUTION	16a	M												
		F												

	under	10 rea	rs or age	<i>-</i>										
			Under		AC	SE.						RACE		
CLASSIFICATIONS OF OFFENSES	UCR	SEX	10	10-12	13-14	15	16	17	тот	WHT	BLK	IND	ASN	PAC
ASSISTING OR PROMOTING PROSTITUTION	16b	М												
		F												
PURCHASING PROSTITUTION	16c	М												
		F												
SEX OFFENSES	17	М					2	1	3	1		1	1	
		F												
DRUG/SALE/MAN	180	М				1			1	1				
		F												
NARCOTICS	180a	М				1			1	1				
		F												
MARIJUANA	180b	M												
William	1005	F												
CVAITUETIC NADO	1000													
SYNTHETIC NARC	180c	M F												
OTHER/NON-NARC	180d	М												
		F												
DRUG/POSSESSION	185	М		4	3	3	5	5	20	16	2	5	3	
		F			1	4	1		6					
NARCOTICS	185e	М		1					1	3		1		
		F			1	2			3					
MARIJUANA	185f	М		3	2	3	5	4	17	10	2	3	3	
		F				1			1					
SYNTHETIC NARC	185g	М						1	1	1				
		F												
OTHER/NON-NARC	185h	М			1				1	2		1		
		F				1	1		2					
GAMBLING	19	М												
		F												
BOOKMAKING	19a	М												
		F												
NUMBERS	19b	М												
		F												
OTHER GAMBLING	19c	М												
S. I.E. G. WIDEING	130	F												
EAMILY/CHILD	20													
FAMILY/CHILD	20	M												
		F	<u> </u>											

					AC	3E						RACE		
CLASSIFICATIONS OF OFFENSES	UCR	SEX	Under 10	10-12	13-14	15	16	17	тот	WHT	BLK	IND	ASN	PAC
DRIVING INFLUENCE	21	М				1	1	2	4	3	1	2		
		F			1			1	2					
LIQUOR LAWS	22	М				1	2	1	4	8	1		1	
		F				1	3	2	6					
DRUNKENNESS	23	М												
		F												
DISORDERLY CONDUCT	24	М												
		F												
VAGRANCY	25	М												
		F												
ALL OTHER	26	М			1	3	6	2	12	6		7	3	
		F			1		1	2	4					
SUSPICION	27	М												
		F												
CURFEW	28	М												
		F												
RUN-AWAYS	29	М												
		F												
HUMAN TRAFFICKING/COMMERCIAL SEX ACTS	30	М												
		F												
HUMAN TRAFFICKING/INVOLUNTARY SERVITUDE	31	М												
		F												
TOTAL BY SEX		М		6	14	28	29	24	101	75	21	39	10	
		F		1	13	8	10	12	44					
GRAND TOTAL				7	27	36	39	36	145	75	21	39	10	

MONTHLY RETURN OF ARSON OFFENSES KNOWN TO LAW ENFORCEMENT

1	2	3	4	5	6	7	8
PROPERTY CLASSIFICATION	Offenses Reported or Known to Police (Include Unfounded and attempts)	Unfounded, i.e. False or Baseless Complaints	Number of Actual Offenses (Column 2 Minus Column 3) (Include Attempts)	Total Offenses Cleared by Arrest or Exceptional Means (Include Column 6)	Number of Clearances Involving Only Persons Under 18 Years of Age	Offenses Where Structures Uninhabited, Abandoned, or not Normally in Use	Estimated Value of Property Damage
STRUCTURAL							
A. Single Occupancy Residential: Houses, Townhouses, Duplexes, etc.							
D. Industrial/Manufacturing:							
B. Other Residential: Apartments, Tenements, Flats, Hotels, Motels, Inns, Dormitories, Boarding Houses, etc.	2		2	1			\$45,100
E. Other Commercial: Stores, Restaurants, Offices, etc.							
G. All Other Structure: Out Buildings, Monuments, Buildings Under Constructions, etc.							
F. Community/Public: Churches, Jails, Schools, Colleges, Hosptials, etc.							
C. Storage: Barns, Garages, Warehouses, etc.							
TOTAL STRUCTURAL	2		2	1			\$45,100
MOBILE							
H. Motor Vehicles: Automoblies, Trucks, Buses, Motorcycles, etc. UCR Definition	3		3				\$3,000
I. Other Mobile Property: Trailers, Recreational Vehicles, Airplanes, Boats, etc.							
TOTAL MOBILE	3		3				\$3,000
OTHER							
J. TOTAL OTHER Crops, Timber, Fences, Signs, etc.	2		2				\$200,100
TOTAL OTHER	2		2				\$200,100
GRAND TOTAL	7		7	1			\$248,200

RETURN A - MONTHLY RETURN OF OFFENSES KNOWN TO POLICE

(1)	(2)	(3)	(4)	(5)	(6)
Classification of Offense	Offenses Reported	Unfounded Offenses	Actual Offenses	Offenses Cleared	Juveniles Only
CRIMINAL HOMICIDE					
MURDER/NONNEG MANSLAUGHTER	7	1	6	5	
MANSLAUGHTER BY NEGLIGENCE	2		2		
TOTAL	9	1	8	5	
RAPE					
RAPE	69	2	67	17	3
ATTEMPTS TO COMMIT RAPE	5		5	1	
TOTAL	74	2	72	18	3
ROBBERY					
FIREARM	19	1	18	4	
KNIFE/CUTTING INSTRUMENT	11		11	6	
OTHER DANGEROUS WEAPON	4		4	2	
STRONG-ARM (HANDS, FISTS)	28		28	15	
TOTAL	62	1	61	27	
ASSAULT					
FIREARM	67		67	45	2
KNIFE OR CUTTING INSTRUMENT	53	3	50	39	2
OTHER DANGEROUS WEAPON	85		85	54	4
HANDS, FIST, FEET, AGGRAVATED	105	2	103	72	2
OTHER ASSAULTS - SIMPLE	875	14	861	598	40
TOTAL	1185	19	1166	808	50
BURGLARY					
FORCIBLE ENTRY	160	2	158	30	2
UNLAWFUL ENTRY - NO FORCE	117	4	113	26	1
ATTEMPTED FORCIBLE ENTRY	17	1	16	3	
TOTAL	294	7	287	59	3
LARCENY-THEFT					
THEFT (EX MOTOR VEHICLE)	1087	17	1070	206	6
TOTAL	1087	17	1070	206	6
MOTOR VEHICLE THEFT			-		
AUTOS	159	8	151	32	2
TRUCKS AND BUSES	55	1	54	8	
OTHER VEHICLES	17	1	16	5	2
TOTAL	231	10	221	45	4
GRAND TOTAL	2942	57	2885	1168	66

PROPERTY STOLEN BY CLASSIFICATION

CLASSIFICATION OF OFFENSES	NUMBER ACTUAL OFFENSES	VALUE OF PROPERTY STOLEN
MURDER/NONNEG MANSLAUGHTER	6	
RAPE	72	
ROBBERY		
HIGHWAY (STREET, ALLEYS, ETC.)	22	\$ 13,819
COMMERCIAL HOUSE	11	\$ 3,779
GAS OR SERVICE STATION	2	\$ 64
CONVENIENCE STORE	1	\$8
RESIDENCE	8	\$ 10,824
BANK	3	\$ 100
MISCELLANEOUS	14	\$ 1,600
TOTAL ROBBERY	61	\$ 30,194
BURGLARY		
RESIDENCE (DWELLING)		
NIGHT (6PM-6AM)	36	\$ 52,489
DAY (6AM-6PM)	56	\$ 113,202
UNKNOWN	82	\$ 128,379
NON-RESIDENCE (STORE ETC.)		
NIGHT (6PM-6AM)	39	\$ 41,747
DAY (6AM-6PM)	33	\$ 19,857
UNKNOWN	41	\$ 108,575
TOTAL BURGLARY	287	\$ 464,249
LARCENY-THEFT		
\$200 AND OVER	491	\$ 1,350,369
\$50 TO \$200	214	\$ 21,573
UNDER \$50	365	\$ 4,306
TOTAL	1070	\$ 1,376,248
6X. NATURE OF LARCENIES UNDER ITEM 6		
POCKET-PICKING	10	\$ 3,043
PURSE-SNATCHING	5	\$ 6,042
SHOPLIFTING	280	\$ 54,229
FROM MOTOR VEHICLE	276	\$ 258,630
MOTOR VEHICLE PARTS & ACCESSORIES	55	\$ 26,164
BICYCLES	11	\$ 7,998
FROM BUILDING(EX C&H)	190	\$ 554,184
FROM COIN-OP MACHINES	3	\$ 111
ALL OTHER	240	\$ 465,847
TOTAL LARCENY	1070	\$ 1,376,248
MOTOR VEHICLE THEFT	221	\$ 1,519,704
STOLEN & RECOVERED LOCALLY	174	\$ 80,224
STOLEN LOCALLY & RECOVERED OTHER	9	. ,
TOTAL STOLEN OTHER & RECOVERED LOCAL	183	\$ 80,224
STOLEN IN OTHER JURIS & RECOVERED LOCALLY	11	. ,
TOTAL MOTOR VEHICLE THEFT	221	\$ 1,519,704
GRAND TOTAL	1717	\$ 3,390,395

PROPERTY BY TYPE AND VALUE

Type of Property	Monetary Value of Property	Stolen in Your Jurisdiction
(1)	STOLEN (2)	RECOVERED (3)
CURRENCY, NOTES, ETC.	\$ 119,556	\$ 4,631
JEWELRY & PRECIOUS METALS	\$ 290,017	\$ 1,698
CLOTHING AND FURS	\$ 86,496	\$ 5,289
LOCALLY STOLEN MOTOR VEHICLE	\$ 1,597,385	\$ 1,250,347
OFFICE EQUIPMENT	\$ 93,866	\$ 11,033
TV, RADIOS, CAMERAS, ETC.	\$ 48,338	\$ 2,389
FIREARMS	\$ 61,627	\$ 19,486
HOUSEHOLD GOODS	\$ 256,515	\$ 1,865
CONSUMABLE GOODS	\$ 26,153	\$ 5,982
LIVESTOCK		
MISCELLANEOUS	\$ 810,442	\$ 380,806
GRAND TOTAL	\$ 3,390,395	\$ 1,683,526

LAW ENFORCEMENT OFFICERS KILLED OR ASSAULTED

		Ту	pe of V	Veapon				Type	of Assig	ınment			
	Total		Knife or other	Other	Hands, fists,	Two-	One-o	fficer icle	Detect special		Otl	her	Officer
	assaults by weapon	Firearm	cutting instru- ment	danger -ous weapon	feet, etc.	officer vehicle	Alone	Asst	Alone	Ast	Alone	Asst	assaults cleared
Type of activity	А	В	С	D	Е	F	G	Η	1	J	K	L	М
Responding to disturbance calls (family quarrels, person with firearm, etc.	28	3			25	1	5	22					28
2. Burglaries in progress or pursuing burglary suspects	1			1				1					1
3. Robberies in progress or pursuing robbery suspects													
4. Attempting other arrests	14				14		2	12					14
5. Civil disorder (riot, mass disobedience, etc.)													
6. Handling, transporting, custody of prisoners	6				6		1	5					6
7. Investigating suspicious persons or circumstances	8			2	6		2	6					8
8. Ambush – no warning													
9. Mentally deranged													
10. Traffic pursuits and stops	3			2	1		1	2					3
11. All other	4		1		3		2	2					4
12. TOTAL (1-11)	64	3	1	5	55	1	13	50					64
13. Number with person injury	10				10								
14. Number without personal injury	54	3	1	5	45								

15. Time of assaults	12 AM	2 AM	4 AM	6 AM	8 AM	10 AM	NOON	2 PM	4 PM	6 PM	8 PM	10 PM	UNK
	13	5	3	1	2	4	6	6	7	2	7	8	

											18 Ye	ears of	age a	ind ov	er									
											GE											RACE		
CLASSIFICATIONS OF OFFENSES	UCR	SE X	18	19	20	21	22	23	24	25 29	30 34	35 39	40 44	45 49	50 54	55 59	60 64	65 OV	тот	WHT	BLK	IND	ASN	PAC
MURDER/NONNEG MANSLAUGHTER	01A	М								1	1								2	2				
		F																						
MANSLAUGHTER BY NEGLIGENCE	01B	М																						
		F																						
RAPE	02	М							1		2	1	1		4	1		1	11	4	1	5	1	
		F																						
ROBBERY	03	М			1		1	1	3	5	8	1	1	2	1				24	15	8	4	4	
		F				1				2	3	1							7					
AGGRAVATED ASSAULT	04	М		2	5	3	8	6	2	29	23	21	7	7	5	6	3	1	128	59	12	86	7	
		F	1	1		2	1	2	1	10	6	2	5	1	2	1	1		36					
BURGLARY	05	М	2	1		1		1	2	6	6	7	5	1	1	3			36	28	3	12	1	
		F			1	1		1		3	2								8					
LARCENY	06	М		2		4	2	2	7	23	13	19	8	11	5	5	4		105	102	6	62	5	
		F				3		2	2	19	16	13	6	5	1	1	1	1	70					
MOTOR VEHICLE THEFT	07	М		4	1		2	2		10	2	3	4	1	2	1			32	16	11	13	4	
		F				2	2	1		1	3	2	1						12					
OTHER ASSAULTS	08	М	3	3	4	10	7	8	13	55	45	38	32	31	18	17	3	4	291	146	29	241	12	
		F	4	3	2	5	6	5	8	41	22	16	6	6	5	4	2	2	137					
ARSON	09	М				1				1	1								3	2		2		
		F											1						1					
FORGERY	10	М		1			1	1		1	1	2		2					9	7		5	2	
		F			1	1				2	1								5					
FRAUD	11	М						1		3	2	5				1			12	10	2	4	2	
		F					2				2		1	1					6					
EMBEZZLEMENT	12	М		1	1							2							4	1	1	2	1	
		F										1							1					
STOLEN PROPERTY	13	М			1						1	2							4	4		2		
		F								1		1							2					
VANDALISM	14	М	1	3		4	2		5	12	4	11	8	5	1	2		1	59	40	3	36	3	
		F				1		1	1	8	4	2	5					1	23					
WEAPONS	15	М				1		1	1	4	5	5		2	3		1		23	16	5	3	1	
		F		1							1								2					
PROSTITUTION	16	М																						
		F																						
PROSTITUTION	Ī	N4																						
ROSTITOTION	16a	М																						

											18 Y	ears of	age a	ana ov	er				i	Ì				
															RACE									
CLASSIFICATIONS OF OFFENSES	UCR	SE X	18	19	20	21	22	23	24	25 29	30 34	35 39	40 44	45 49	50 54	55 59	60 64	65 OV	тот	WHT	BLK	IND	ASN	PAC
ASSISTING OR PROMOTING PROSTITUTION	16b	M																						
		F																						
PURCHASING PROSTITUTION	16c	М																						
		F																						
SEX OFFENSES	17	М				1				3	4	5	3	3	1	3	1	3	27	7	3	16	1	
		F																						
DRUG/SALE/MAN	180	М		1	1						1	3							6	4	1	4	2	
		F		1	1						3								5					
NARCOTICS	180a	М										2							2	2	1	2		
		F			1						2								3					
MARIJUANA	180b	М		1	1							1							3			2	2	
		F									1								1					
SYNTHETIC NARC	180c	М																		1				
		F		1															1					
OTHER/NON-NARC	180d	М									1								1	1				
		F																						
DRUG/POSSESSION	185	М	4	4		1		1	1	10	11	4	1	4	1	1	1		44	35	7	14	5	
		F	1	1		1		1	1	6	4	1	1						17					
NARCOTICS	185e	М				1		1		2	7	1	1	1		1			15	14	1	5	1	
		F						1		2	2	1							6					
MARIJUANA	185f	М	3	3						2									8	6	2	1		
		F		1															1					
SYNTHETIC NARC	185g	М								1	1			2					4	4		4		
		F								2	2								4					
OTHER/NON-NARC	185h	М	1	1					1	5	3	3		1	1		1		17	11	4	4	4	
		F	1			1			1	2			1						6					
GAMBLING	19	М																						
		F																						
BOOKMAKING	19a	М																						
		F																						
NUMBERS	19b	М																						
		F																						
OTHER GAMBLING	19c	М																						
		F																						
FAMILY/CHILD	20	М										1							1		1	8		
		F						1	2	1	2				2				8					

| | | | | | |
 |
 |
 | | | Ja. 0 0. | aye a | | ·.
 | | | | | | | | |
 |
|-----|--|---|---|---|--
--
---|---
--
---|--|--|----------|--|---
--|---|----------|----------|------|------|---|---
---|---|
| | | | | | |
 |
 |
 | Α | GE | | | |
 | | | | | | | RACE | |
 |
| UCR | SE
X | 18 | 19 | 20 | 21 | 22
 | 23
 | 24
 | 25
29 | 30
34 | 35
39 | 40
44 | 45
49 | 50
54
 | 55
59 | 60
64 | 65
OV | тот | WHT | BLK | IND | ASN | PAC
 |
| 21 | М | 8 | 2 | 3 | 13 | 6
 | 10
 | 4
 | 35 | 30 | 27 | 19 | 10 | 6
 | 8 | 8 | 5 | 194 | 161 | 20 | 66 | 15 |
 |
| | F | 3 | 3 | | | 3
 | 2
 | 2
 | 13 | 11 | 9 | 4 | 6 | 6
 | 3 | 1 | 2 | 68 | | | | |
 |
| 22 | М | | 4 | 1 | | 2
 | 1
 | 1
 | 1 | 1 | 2 | 2 | | 3
 | | 2 | | 20 | 8 | 1 | 18 | |
 |
| | F | 1 | 2 | 1 | |
 |
 |
 | 2 | | | | |
 | 1 | | | 7 | | | | |
 |
| 23 | М | | | | |
 |
 |
 | | | | 1 | | 1
 | | | | 2 | 1 | | 1 | |
 |
| | F | | | | |
 |
 |
 | | | | | |
 | | | | | | | | |
 |
| 24 | М | | 2 | 1 | | 2
 | 1
 |
 | 7 | 9 | 4 | 5 | 7 | 1
 | 1 | 3 | | 43 | 13 | 2 | 43 | 2 |
 |
| | F | | 1 | | 1 |
 | 1
 |
 | 2 | 5 | 3 | 2 | | 1
 | | 1 | | 17 | | | | |
 |
| 25 | М | | | | |
 |
 |
 | | | | | |
 | | | 1 | 1 | | | 1 | |
 |
| | F | | | | |
 |
 |
 | | | | | |
 | | | | | | | | |
 |
| 26 | М | 8 | 4 | 10 | 12 | 19
 | 22
 | 21
 | 102 | 106 | 102 | 68 | 40 | 44
 | 17 | 13 | 9 | 597 | 420 | 67 | 324 | 40 | 2
 |
| | F | 1 | 7 | 7 | 3 | 4
 | 8
 | 9
 | 59 | 60 | 41 | 16 | 12 | 17
 | 4 | 3 | 5 | 256 | | | | |
 |
| 27 | М | | | | |
 |
 |
 | | | | | |
 | | | | | | | | |
 |
| | | | | | |
 |
 |
 | | | | | |
 | | | | | | | | |
 |
| | | | | | |
 |
 |
 | | | | | |
 | | | | | | | | |
 |
| 30 | М | | | | |
 |
 |
 | | | | | |
 | | | | | | | | |
 |
| | F | | | | |
 |
 |
 | | | | | |
 | | | | | | | | |
 |
| 31 | М | | | | |
 |
 |
 | | | | | |
 | | | | | | | | |
 |
| | F | | | | |
 |
 |
 | | | | | |
 | | | | | | | | |
 |
| | | | | | |
 |
 |
 | | | | | |
 | | | | | | | | |
 |
| | М | 26 | 34 | 29 | 51 | 52
 | 58
 | 61
 | 308 | 276 | 265 | 165 | 126 | 97
 | 66 | 39 | 25 | 1678 | 1101 | 183 | 972 | 108 | 2
 |
| | | | | | |
 |
 |
 | | | | | |
 | | | | | | , , | | |
 |
| | | | | | |
 |
 |
 | | | | | |
 | | | • • | | | | | |
 |
| | | 37 | 54 | 42 | 72 | 70
 | 83
 | 87
 | 478 | 421 | 357 | 213 | 157 | 131
 | 80 | 48 | 36 | 2366 | 1101 | 183 | 972 | 108 | 2
 |
| | 21
22
23
24
25
26
27 | UCR X 21 M F M 22 M F M 24 M F M 25 M F M 26 M F M 30 M F F | UCR X 18 21 M 9 22 M 1 23 M 1 24 M 1 25 M 1 26 M 8 F 1 27 M 1 30 M 1 F 1 31 M 1 F 1 M 26 F 11 M 26 F 11 | UCR X 18 19 21 M 8 2 F 3 3 22 M 4 F 1 2 23 M 24 M F 1 25 M 8 4 F 1 7 27 M F 30 M 31 M F M M M M M M M M M | UCR X 18 19 20 21 M 8 2 3 22 M - 4 1 22 M - 4 1 23 M - - - 24 M - 2 1 25 M - 1 - 26 M 8 4 10 27 M - 7 7 27 M - 1 - 30 M - - - 30 M - - - 31 M - - - 32 < | UCR X 18 19 20 21 21 M 8 2 3 13 22 M - 4 1 - 22 M - 4 1 - 23 M - - - - 24 M - 2 1 - 25 M - 1 - - 26 M 8 4 10 1 27 M - - - - 30 M - - - - 30 M - - - - 31 M - - - - - 31 M - <td< td=""><td>UCR X 18 19 20 21 22 21 M 8 2 3 13 6 22 M 4 1 2 2 22 M 2 1 2 1 23 M 2 1 1 2 24 M 2 1 1 2 25 M 1 1 1 1 26 M 8 4 10 12 19 26 M 8 4 10 12 19 27 M 1 7 7 3 4 27 M 2 2 1 1 1 30 M 3 4 1 1 1 1 30 M 3 4 1 1 1 1 4 7 7 7 3 4 1 1 1 1 1 1 1 1 1</td><td>UCR X 18 19 20 21 22 23 21 M 8 2 3 13 6 10 22 M 4 1 2 2 1 22 M 1 2 1 2 1 23 M 2 1 4 1 2 1 24 M 2 1 4 1 2 1 24 M 1 2 1 <t< td=""><td>UCR X 18 19 20 21 22 23 24 21 M 8 2 3 13 6 10 4 22 M </td><td>UCR XE 18 19 20 21 22 23 24 25 21 M 8 2 3 13 6 10 4 35 F 3 3 3 2 2 13 22 M 4 1 2 1 1 1 23 M 1 </td><td> Name</td><td>UCK SE S</td><td> No. No.</td><td> Name of Section Sectio</td><td> Note Note </td><td> </td><td> </td><td> Name</td><td> Name</td><td> Note Note </td><td> Note Note </td><td> Note Note </td><td> Note Note </td></t<></td></td<> | UCR X 18 19 20 21 22 21 M 8 2 3 13 6 22 M 4 1 2 2 22 M 2 1 2 1 23 M 2 1 1 2 24 M 2 1 1 2 25 M 1 1 1 1 26 M 8 4 10 12 19 26 M 8 4 10 12 19 27 M 1 7 7 3 4 27 M 2 2 1 1 1 30 M 3 4 1 1 1 1 30 M 3 4 1 1 1 1 4 7 7 7 3 4 1 1 1 1 1 1 1 1 1 | UCR X 18 19 20 21 22 23 21 M 8 2 3 13 6 10 22 M 4 1 2 2 1 22 M 1 2 1 2 1 23 M 2 1 4 1 2 1 24 M 2 1 4 1 2 1 24 M 1 2 1 <t< td=""><td>UCR X 18 19 20 21 22 23 24 21 M 8 2 3 13 6 10 4 22 M </td><td>UCR XE 18 19 20 21 22 23 24 25 21 M 8 2 3 13 6 10 4 35 F 3 3 3 2 2 13 22 M 4 1 2 1 1 1 23 M 1 </td><td> Name</td><td>UCK SE S</td><td> No. No.</td><td> Name of Section Sectio</td><td> Note Note </td><td> </td><td> </td><td> Name</td><td> Name</td><td> Note Note </td><td> Note Note </td><td> Note Note </td><td> Note Note </td></t<> | UCR X 18 19 20 21 22 23 24 21 M 8 2 3 13 6 10 4 22 M | UCR XE 18 19 20 21 22 23 24 25 21 M 8 2 3 13 6 10 4 35 F 3 3 3 2 2 13 22 M 4 1 2 1 1 1 23 M 1 | Name | UCK SE S | No. No. | Name of Section Sectio | Note Note | | | Name | Name | Note Note | Note Note | Note Note | Note Note |

	under	under 18 Years of age												
		AGE								RACE				
CLASSIFICATIONS OF OFFENSES	UCR	SEX	Under 10	10-12	13-14	15	16	17	тот	WHT	BLK	IND	ASN	PAC
MURDER/NONNEG MANSLAUGHTER	01A	М												
		F												
MANSLAUGHTER BY NEGLIGENCE	01B	М												
		F												
RAPE	02	М			1	1		1	3	2		1		
		F												
ROBBERY	03	М												
		F												
AGGRAVATED ASSAULT	04	М			1		2	3	6	5	2	4		
		F				3	_	2	5	ľ	_			
BURGLARY	05	M		1	2	2	1	3	9	6		3		
		F			_	_								
LARCENY	06	М					2	3	5	3		3	1	
Z.NO.EN		F				1	1	J	2	ľ				
MOTOR VEHICLE THEFT	07	М			4	2	2	2	10	4	3	4		
WOTOK VEHICLE THEFT		F			7	1			1			7		
OTHER ASSAULTS	08	М	1	3	3	2	1	2	12	6	1	13	3	
OTHER AGGAGETS		F	'	3	J	5	3	3	11	ľ	'	13		
ARSON	09	М				5	3	3	11					
AKOON	09	F												
FORGERY	10	М												
FORGERT		F												
EDALID	11							1	1				1	
FRAUD	11	M F						1	1				1	
EMBEZZLEMENT	12	М								1				
LINDLZZLLINLINT	12	F						1	1	<u>'</u>				
CTOLEN PROPERTY	13	М						ı	1					
STOLEN PROPERTY	13													
VANDALICM		F		,		0								
VANDALISM	14	М		1	1	3		1	6	2		3	1	
WE ADONO		F								,				
WEAPONS	15	M						1	1	1				
		F												
PROSTITUTION	16	M												
		F												
PROSTITUTION	16a	М												
		F												

					AC	3E						RACE		
CLASSIFICATIONS OF OFFENSES	UCR	SEX	Under 10	10-12	13-14	15	16	17	тот	WHT	BLK	IND	ASN	PAC
ASSISTING OR PROMOTING PROSTITUTION	16b	М												
		F												
PURCHASING PROSTITUTION	16c	М												
		F												
SEX OFFENSES	17	М				1	2	1	4			4		
		F												
DRUG/SALE/MAN	180	М			1				1	3				
		F		2					2					
NARCOTICS	180a	М												
		F												
MARIJUANA	180b	М			1				1	3				
		F		2					2					
SYNTHETIC NARC	180c	М												
		F												
OTHER/NON-NARC	180d	М												
		F												
DRUG/POSSESSION	185	М		1	2		4	2	9	9	2	2		1
		F		3	1			1	5					
NARCOTICS	185e	М			1				1	1				
		F												
MARIJUANA	185f	М		1	1		2	1	5	4	1	2		1
		F		2				1	3					
SYNTHETIC NARC	185g	М												
		F												
OTHER/NON-NARC	185h	М					2	1	3	4	1			
		F		1	1				2					
GAMBLING	19	М												
		F												
BOOKMAKING	19a	М												
		F												
NUMBERS	19b	М												
		F												
OTHER GAMBLING	19c	М												
		F												
FAMILY/CHILD	20	М												
		F												

			3 or ago		AC	3E						RACE		
CLASSIFICATIONS OF OFFENSES	UCR	SEX	Under 10	10-12	13-14	15	16	17	тот	WHT	BLK	IND	ASN	PAC
DRIVING INFLUENCE	21	М			1			4	5	5		1		
		F						1	1					
LIQUOR LAWS	22	М					1		1	1		2	1	
		F				1	1	1	3					
DRUNKENNESS	23	М												
		F												
DISORDERLY CONDUCT	24	М												
		F												
VAGRANCY	25	М												
		F												
ALL OTHER	26	М			2	1		3	6	7		3		
		F			1	3			4					
SUSPICION	27	М												
		F												
CURFEW	28	М												
		F												
RUN-AWAYS	29	М												
		F												
HUMAN TRAFFICKING/COMMERCIAL SEX ACTS	30	М												
		F												
HUMAN TRAFFICKING/INVOLUNTARY SERVITUDE	31	М												
		F												
TOTAL BY SEX		М	1	6	18	12	15	27	79	55	8	43	7	1
		F		5	2	14	5	9	35					
GRAND TOTAL			1	11	20	26	20	36	114	55	8	43	7	1

MONTHLY RETURN OF ARSON OFFENSES KNOWN TO LAW ENFORCEMENT

1	2	3	4	5	6	7	8
PROPERTY CLASSIFICATION	Offenses Reported or Known to Police (Include Unfounded and attempts)	Unfounded, i.e. False or Baseless Complaints	Number of Actual Offenses (Column 2 Minus Column 3) (Include Attempts)	Total Offenses Cleared by Arrest or Exceptional Means (Include Column 6)	Number of Clearances Involving Only Persons Under 18 Years of Age	Offenses Where Structures Uninhabited, Abandoned, or not Normally in Use	Estimated Value of Property Damage
STRUCTURAL							
C. Storage: Barns, Garages, Warehouses, etc.							
A. Single Occupancy Residential: Houses, Townhouses, Duplexes, etc.	2		2	2			\$2,000
D. Industrial/Manufacturing:							
F. Community/Public: Churches, Jails, Schools, Colleges, Hosptials, etc.	1		1	1			\$10,000
B. Other Residential: Apartments, Tenements, Flats, Hotels, Motels, Inns, Dormitories, Boarding Houses, etc.	2		2	2		1	\$6,972
G. All Other Structure: Out Buildings, Monuments, Buildings Under Constructions, etc.							
E. Other Commercial: Stores, Restaurants, Offices, etc.							
TOTAL STRUCTURAL	5		5	5		1	\$18,972
MOBILE							
H. Motor Vehicles: Automoblies, Trucks, Buses, Motorcycles, etc. UCR Definition	3		3				\$1,800
I. Other Mobile Property: Trailers, Recreational Vehicles, Airplanes, Boats, etc.							
TOTAL MOBILE	3		3				\$1,800
OTHER							
J. TOTAL OTHER Crops, Timber, Fences, Signs, etc.							
TOTAL OTHER							
GRAND TOTAL	8		8	5		1	\$20,772

RETURN A - MONTHLY RETURN OF OFFENSES KNOWN TO POLICE

	(1)	(2)	(3)	(4)	(5)	(6)
	Classification of Offense	Offenses Reported	Unfounded Offenses	Actual Offenses	Offenses Cleared	Juveniles Only
CRIMIN	AL HOMICIDE					
	MURDER/NONNEG MANSLAUGHTER					
	MANSLAUGHTER BY NEGLIGENCE					
	TOTAL					
RAPE						
	RAPE	1		1	1	
	ATTEMPTS TO COMMIT RAPE					
	TOTAL	1		1	1	
ROBBE	RY					
	FIREARM					
	KNIFE/CUTTING INSTRUMENT					
	OTHER DANGEROUS WEAPON					
	STRONG-ARM (HANDS, FISTS)					
	TOTAL					
ASSAU	LT					
	FIREARM					
	KNIFE OR CUTTING INSTRUMENT					
	OTHER DANGEROUS WEAPON	1		1		
	HANDS, FIST, FEET, AGGRAVATED	1		1	1	
	OTHER ASSAULTS - SIMPLE	16	3	13	3	
	TOTAL	18	3	15	4	
BURGL	ARY					
	FORCIBLE ENTRY	2		2		
	UNLAWFUL ENTRY - NO FORCE	4		4	1	
	ATTEMPTED FORCIBLE ENTRY					
	TOTAL	6		6	1	
LARCE	NY-THEFT					
	THEFT (EX MOTOR VEHICLE)	140	24	116	10	
	TOTAL	140	24	116	10	
MOTOF	R VEHICLE THEFT	. 10	-		10	
	AUTOS	51	3	48	3	
	TRUCKS AND BUSES	36	 	36		
	OTHER VEHICLES		+			
	TOTAL	87	3	84	3	
	GRAND TOTAL	252	30	222	19	

PROPERTY STOLEN BY CLASSIFICATION

CLASSIFICATION OF OFFENSES	NUMBER ACTUAL OFFENSES	VALUE OF PROPERTY STOLEN
MURDER/NONNEG MANSLAUGHTER		
RAPE	1	
ROBBERY		
HIGHWAY (STREET, ALLEYS, ETC.)		
COMMERCIAL HOUSE		
GAS OR SERVICE STATION		
CONVENIENCE STORE		
RESIDENCE		
BANK		
MISCELLANEOUS		
TOTAL ROBBERY		
BURGLARY		
RESIDENCE (DWELLING)		
NIGHT (6PM-6AM)		
DAY (6AM-6PM)		
UNKNOWN		
NON-RESIDENCE (STORE ETC.)		
NIGHT (6PM-6AM)	2	
DAY (6AM-6PM)	2	\$ 2,550
UNKNOWN	2	\$ 5,375
TOTAL BURGLARY	6	\$ 7,925
LARCENY-THEFT		<u> </u>
\$200 AND OVER	94	\$ 130,485
\$50 TO \$200	14	\$ 2,585
UNDER \$50	8	\$ 187
TOTAL	116	\$ 133,257
6X. NATURE OF LARCENIES UNDER ITEM 6		<u> </u>
POCKET-PICKING		
PURSE-SNATCHING		
SHOPLIFTING		
FROM MOTOR VEHICLE	24	\$ 10,963
MOTOR VEHICLE PARTS & ACCESSORIES	5	\$ 1,511
BICYCLES		
FROM BUILDING(EX C&H)	75	\$ 99,643
FROM COIN-OP MACHINES		· · ·
ALL OTHER	12	\$ 21,140
TOTAL LARCENY	116	\$ 133,257
MOTOR VEHICLE THEFT	84	\$ 812,352
STOLEN & RECOVERED LOCALLY	23	\$ 38,125
STOLEN LOCALLY & RECOVERED OTHER	49	\$ 146,773
TOTAL STOLEN OTHER & RECOVERED LOCAL	72	\$ 184,898
STOLEN IN OTHER JURIS & RECOVERED LOCALLY	9	+ 12 1,000
TOTAL MOTOR VEHICLE THEFT	84	\$ 812,352
GRAND TOTAL	207	\$ 953,534

PROPERTY BY TYPE AND VALUE

Type of Property	Monetary Value of Property	Stolen in Your Jurisdiction
(1)	STOLEN (2)	RECOVERED (3)
CURRENCY, NOTES, ETC.	\$ 4,648	
JEWELRY & PRECIOUS METALS	\$ 3,003	
CLOTHING AND FURS	\$ 78,684	\$ 1,525
LOCALLY STOLEN MOTOR VEHICLE	\$ 763,767	\$ 734,019
OFFICE EQUIPMENT	\$ 11,045	\$ 150
TV, RADIOS, CAMERAS, ETC.	\$ 3,351	
FIREARMS	\$ 4,800	\$ 500
HOUSEHOLD GOODS	\$ 90	
CONSUMABLE GOODS	\$ 20,568	
LIVESTOCK		
MISCELLANEOUS	\$ 63,578	\$ 2,245
GRAND TOTAL	\$ 953,534	\$ 738,439

LAW ENFORCEMENT OFFICERS KILLED OR ASSAULTED

		T	ype of V	Veapon	on Type of Assignment								
	Total		Knife or other	Other	Hands, fists,	Two-	One-o		Detect special	tive or assign.	Ot	her	Officer
	assaults by weapon	Firearm	cutting instru- ment	danger -ous weapon	feet, etc.	officer vehicle	Alone	Asst	Alone	Ast	Alone	Asst	assaults cleared
Type of activity	Α	В	С	D	E	F	G	Н	- 1	J	K	L	М
Responding to disturbance calls (family quarrels, person with firearm, etc.													
2. Burglaries in progress or pursuing burglary suspects													
3. Robberies in progress or pursuing robbery suspects													
4. Attempting other arrests													
5. Civil disorder (riot, mass disobedience, etc.)													
6. Handling, transporting, custody of prisoners													
7. Investigating suspicious persons or circumstances													
8. Ambush – no warning	1				1	1							
9. Mentally deranged													
10. Traffic pursuits and stops													
11. All other													
12. TOTAL (1-11)	1				1	1							
13. Number with person injury													
14. Number without personal injury	1				1								
15. Time of assaults	12 AM	2 AM	4 AM	6 AM	8 AM	10 AM	NOON	2 PM	4 PM	6 PM	8 PM	10 PM	UNK

15. Time of assaults	12 AM	2 AM	4 AM	6 AM	8 AM	10 AM	NOON	2 PM	4 PM	6 PM	8 PM	10 PM	UNK
	1												

											18 Ye	ears of	age a	and ov	er									
CLASSIFICATIONS OF		SE				l	<u> </u>			25	GE 30	35	40	45	50	55	60	65				RACE		
OFFENSES	UCR	X	18	19	20	21	22	23	24	29	34	39	44	45 49	54	59	64	OV	тот	WHT	BLK	IND	ASN	PAC
MURDER/NONNEG MANSLAUGHTER	01A	М																						
		F																						
MANSLAUGHTER BY NEGLIGENCE	01B	М																						
		F																						
RAPE	02	М															1		1			1		
		F																						
ROBBERY	03	М																						
		F																						
AGGRAVATED ASSAULT	04	М																		1				
		F								1									1					
BURGLARY	05	М												1					1				1	
		F																						
LARCENY	06	М					1		1	1	2	2		1					8	5	1	3	1	
		F												1		1			2					
MOTOR VEHICLE THEFT	07	М								2			1						3	3			1	
		F											1						1					
OTHER ASSAULTS	08	М										1	1						2	2		3		
		F									2	1							3					
ARSON	09	М																						
		F																						
FORGERY	10	М																						
		F																						
FRAUD	11	М				1		1	1	1	3	4		1	1	3	1		17	14	1	4	2	
		F							1	1	1	1							4					
EMBEZZLEMENT	12	М																						
		F																						
STOLEN PROPERTY	13	М																						
		F																						
VANDALISM	14	М																						
		F																						
WEAPONS	15	М						1											1			1		
		F																						
PROSTITUTION	16	M																						
		F																						
PROSTITUTION	16a	М																						
	100	F																						
			<u> </u>			<u> </u>	<u> </u>		<u> </u>	<u> </u>			<u> </u>											

CLASSIFICATIONS OF OFFENSES UCR X SE X ASSISTING OR PROMOTING PROSTITUTION 16b M FURCHASING PROSTITUTION 16c M F SEX OFFENSES 17 M F DRUG/SALE/MAN 180 M F NARCOTICS 180a M MARIJUANA 180b M F SYNTHETIC NARC 180c M	18	19	20	21	22	23	24	25 29	30 34	35 39	40 44	45 49	50 54	55 59	60 64	65 OV	тот	WHT	BLK	IND	ASN	PAC
ASSISTING OR PROMOTING PROSTITUTION 16b M F PURCHASING PROSTITUTION 16c M F SEX OFFENSES 17 M F DRUG/SALE/MAN 180 M F MARIJUANA 180b M F	18	19	20	21	22	23	24	25 29		35 39		45 49	50 54				тот	WHT	BLK	IND	ASN	PAC
PROMOTING PROSTITUTION 16b M F PURCHASING PROSTITUTION 16c M F SEX OFFENSES 17 M F DRUG/SALE/MAN 180 M F NARCOTICS 180a M MARIJUANA 180b M F CONTUETIONARD F																						
PURCHASING PROSTITUTION 16c M F SEX OFFENSES 17 M F DRUG/SALE/MAN 180 M F NARCOTICS 180a M F MARIJUANA 180b M F																						
PROSTITUTION 16C M F SEX OFFENSES 17 M F DRUG/SALE/MAN 180 M F NARCOTICS 180a M F MARIJUANA 180b M F																						
SEX OFFENSES 17 M F DRUG/SALE/MAN 180 M F NARCOTICS 180a M F MARIJUANA 180b M F																						
DRUG/SALE/MAN 180 M F NARCOTICS 180a M F MARIJUANA 180b M F																						
DRUG/SALE/MAN 180 M F NARCOTICS 180a M F MARIJUANA 180b M F									1				1				2	1	1			
NARCOTICS 180a M F MARIJUANA 180b M F																						
NARCOTICS 180a M F MARIJUANA 180b M F								1									1	2		1		
MARIJUANA 180b M F									2								2					
MARIJUANA 180b M F																						
F CVALTUETIC MARC		1																				
SVAITHETIC NADC																						
SYNTHETIC NARC 180c M	1																					
F																						
OTHER/NON-NARC 180d M								1									1	2		1		
F									2								2					
DRUG/POSSESSION 185 M	1	2	1			1		3	2	3	1	1	1				16	10	1	13	1	
F	1	1	1					2	1	1	2						9					
NARCOTICS 185e M								2	1	1							4	5				
F								1									1					
MARIJUANA 185f M	1	2	1							2	1	1	1				9	3	1	9		
F	1	1	1								1						4					
SYNTHETIC NARC 185g M																				1		
F									1								1					
OTHER/NON-NARC 185h M						1		1	1								3	2		3	1	
F								1		1	1						3					
GAMBLING 19 M																						
F																						
BOOKMAKING 19a M																						
F																						
NUMBERS 19b M																						
F																						
OTHER GAMBLING 19c M																						
F																						
FAMILY/CHILD 20 M																				1		
F																						

											10 10	ais oi	age e	iiia ov	Ci									
										Δ	GE											RACE		
CLASSIFICATIONS OF OFFENSES	UCR	SE X	18	19	20	21	22	23	24	25 29	30 34	35 39	40 44	45 49	50 54	55 59	60 64	65 OV	тот	WHT	BLK	IND	ASN	PAC
DRIVING INFLUENCE	21	М				1			2	1	8	2	2	1	3		1	3	24	25	3	3		
		F								2	1		1	1	1		1		7					
LIQUOR LAWS	22	М																						
		F																						
DRUNKENNESS	23	М																						
		F																						
DISORDERLY CONDUCT	24	М									1								1	1				
		F																						
VAGRANCY	25	М								1	1	2	1	2	4	1	1	2	15	6	2	7	1	
		F												1					1					
ALL OTHER	26	М	1	3		1	2	2	4	10	11	4	1	6	2	1	4	1	53	27	6	29	1	2
		F						2		3	2	2		1	2				12					
SUSPICION	27	М																						
		F																						
HUMAN TRAFFICKING/COMMERCI																								
AL SEX ACTS	30	М																						
HUMAN		F																						
TRAFFICKING/INVOLUNTA RY SERVITUDE	31	M																						
		F																						
TOTAL BY SEX		М	2	5	1	3	3	5	8	20	29	18	7	13	12	5	8	6	145	97	15	66	8	2
		F	1	1	1			2	1	9	9	5	4	5	3	1	1		43					
GRAND TOTAL			3	6	2	3	3	7	9	29	38	23	11	18	15	6	9	6	188	97	15	66	8	2

					AGE -12 13-14 15 16 17						RACE			
CLASSIFICATIONS OF OFFENSES	UCR	SEX	Under 10	10-12	13-14	15	16	17	тот	WHT	BLK	IND	ASN	PAC
MURDER/NONNEG MANSLAUGHTER	01A	М												
		F												
MANSLAUGHTER BY NEGLIGENCE	01B	М												
		F												
RAPE	02	М												
		F												
ROBBERY	03	М												
		F												
AGGRAVATED ASSAULT	04	М												
		F												
BURGLARY	05	М												
		F												
LARCENY	06	М												
		F												
MOTOR VEHICLE THEFT	07	М												
		F												
OTHER ASSAULTS	08	М						1	1			1		
		F												
ARSON	09	М												
		F												
FORGERY	10	М												
		F												
FRAUD	11	М												
		F												
EMBEZZLEMENT	12	М												
		F												
STOLEN PROPERTY	13	М												
		F												
VANDALISM	14	М												
		F												
WEAPONS	15	М												
		F												
PROSTITUTION	16	М												
		F												
PROSTITUTION	16a	М												
		F												

					AGE 12 13-14 15 16							RACE		
CLASSIFICATIONS OF OFFENSES	UCR	SEX	Under 10	10-12			16	17	тот	WHT	BLK	IND	ASN	PAC
ASSISTING OR PROMOTING PROSTITUTION	16b	М												
		F												
PURCHASING PROSTITUTION	16c	М												
		F												
SEX OFFENSES	17	М												
		F												
DRUG/SALE/MAN	180	М												
		F												
NARCOTICS	180a	М												
		F												
MARIJUANA	180b	М												
		F												
SYNTHETIC NARC	180c	М												
		F												
OTHER/NON-NARC	180d	М												
		F												
DRUG/POSSESSION	185	М												
		F												
NARCOTICS	185e	М												
		F												
MARIJUANA	185f	М												
		F												
SYNTHETIC NARC	185g	М												
		F												
OTHER/NON-NARC	185h	М												
		F												
GAMBLING	19	М												
		F												
BOOKMAKING	19a	М												
		F												
NUMBERS	19b	М												
		F												
OTHER GAMBLING	19c	М												
		F												
FAMILY/CHILD	20	М												
		F												

					AC	3E						RACE		
CLASSIFICATIONS OF OFFENSES	UCR	SEX	Under 10	10-12	13-14	15	16	17	тот	WHT	BLK	IND	ASN	PAC
DRIVING INFLUENCE	21	М												
		F												
LIQUOR LAWS	22	М												
		F												
DRUNKENNESS	23	М												
		F												
DISORDERLY CONDUCT	24	М												
		F												
VAGRANCY	25	М												
		F												
ALL OTHER	26	М												
		F												
SUSPICION	27	М												
		F												
CURFEW	28	М												
		F												
RUN-AWAYS	29	М												
		F												
HUMAN TRAFFICKING/COMMERCIAL SEX ACTS	30	М												
		F												
HUMAN TRAFFICKING/INVOLUNTARY SERVITUDE	31	М												
		F												
TOTAL BY SEX		М						1	1			1		
		F												
GRAND TOTAL								1	1			1		

RETURN A - MONTHLY RETURN OF OFFENSES KNOWN TO POLICE

(1)	(2)	(3)	(4)	(5)	(6)
Classification of Offense	Offenses Reported	Unfounded Offenses	Actual Offenses	Offenses Cleared	Juveniles Only
CRIMINAL HOMICIDE					
MURDER/NONNEG MANSLAUGHTER	28	2	26	14	
MANSLAUGHTER BY NEGLIGENCE	2		2	5	
TOTAL	30	2	28	19	
RAPE					
RAPE	561	4	557	106	11
ATTEMPTS TO COMMIT RAPE	57	1	56	17	5
TOTAL	618	5	613	123	16
ROBBERY					
FIREARM	217	1	216	49	3
KNIFE/CUTTING INSTRUMENT	80		80	45	
OTHER DANGEROUS WEAPON	107		107	43	
STRONG-ARM (HANDS, FISTS)	314		314	139	5
TOTAL	718	1	717	276	8
ASSAULT					
FIREARM	541	2	539	249	26
KNIFE OR CUTTING INSTRUMENT	435	1	434	313	24
OTHER DANGEROUS WEAPON	786	1	785	499	26
HANDS, FIST, FEET, AGGRAVATED	711	1	710	467	26
OTHER ASSAULTS - SIMPLE	4126	1	4125	2374	263
TOTAL	6599	6	6593	3902	365
BURGLARY					
FORCIBLE ENTRY	1379	2	1377	165	9
UNLAWFUL ENTRY - NO FORCE	560	1	559	127	4
ATTEMPTED FORCIBLE ENTRY	132		132	19	1
TOTAL	2071	3	2068	311	14
LARCENY-THEFT					
THEFT (EX MOTOR VEHICLE)	9538	40	9498	1305	88
TOTAL	9538	40	9498	1305	88
MOTOR VEHICLE THEFT					
AUTOS	1839	44	1795	326	12
TRUCKS AND BUSES	941	13	928	127	6
OTHER VEHICLES	101	1	100	8	1
TOTAL	2881	58	2823	461	19
GRAND TOTAL	22455	115	22340	6397	510

PROPERTY STOLEN BY CLASSIFICATION

CLASSIFICATION OF OFFENSES	NUMBER ACTUAL OFFENSES	VALUE OF PROPERTY STOLEN
MURDER/NONNEG MANSLAUGHTER	26	\$ 400
RAPE	613	\$ 17,957
ROBBERY		
HIGHWAY (STREET, ALLEYS, ETC.)	264	\$ 284,120
COMMERCIAL HOUSE	164	\$ 34,171
GAS OR SERVICE STATION	32	\$ 2,766
CONVENIENCE STORE	26	\$ 2,671
RESIDENCE	84	\$ 73,843
BANK	11	\$ 12,041
MISCELLANEOUS	136	\$ 54,264
TOTAL ROBBERY	717	\$ 463,876
BURGLARY		
RESIDENCE (DWELLING)		
NIGHT (6PM-6AM)	268	\$ 442,114
DAY (6AM-6PM)	394	\$ 1,192,042
UNKNOWN	575	\$ 2,994,504
NON-RESIDENCE (STORE ETC.)		
NIGHT (6PM-6AM)	302	\$ 328,141
DAY (6AM-6PM)	205	\$ 280,239
UNKNOWN	324	\$ 1,611,839
TOTAL BURGLARY	2068	\$ 6,848,879
LARCENY-THEFT		
\$200 AND OVER	4166	\$ 11,169,753
\$50 TO \$200	1772	\$ 184,619
UNDER \$50	3560	\$ 44,813
TOTAL	9498	\$ 11,399,185
6X. NATURE OF LARCENIES UNDER ITEM 6		
POCKET-PICKING	51	\$ 19,635
PURSE-SNATCHING	4	\$ 5,245
SHOPLIFTING	2504	\$ 3,154,572
FROM MOTOR VEHICLE	3218	\$ 3,450,974
MOTOR VEHICLE PARTS & ACCESSORIES	529	\$ 390,663
BICYCLES	388	\$ 299,346
FROM BUILDING(EX C&H)	1102	\$ 1,492,148
FROM COIN-OP MACHINES	82	\$ 3,390
ALL OTHER	1620	\$ 2,583,212
TOTAL LARCENY	9498	\$ 11,399,185
MOTOR VEHICLE THEFT	2823	\$ 21,992,293
STOLEN & RECOVERED LOCALLY	2800	
STOLEN LOCALLY & RECOVERED OTHER	137	
TOTAL STOLEN OTHER & RECOVERED LOCAL	2937	
STOLEN IN OTHER JURIS & RECOVERED LOCALLY	94	
TOTAL MOTOR VEHICLE THEFT	2823	\$ 21,992,293
GRAND TOTAL	15745	\$ 40,722,590

PROPERTY BY TYPE AND VALUE

Type of Property	Monetary Value of Property	Stolen in Your Jurisdiction
(1)	STOLEN (2)	RECOVERED (3)
CURRENCY, NOTES, ETC.	\$ 1,059,289	\$ 56,759
JEWELRY & PRECIOUS METALS	\$ 1,622,529	\$ 42,482
CLOTHING AND FURS	\$ 1,059,147	\$ 76,328
LOCALLY STOLEN MOTOR VEHICLE	\$ 23,135,398	\$ 21,793,185
OFFICE EQUIPMENT	\$ 1,159,403	\$ 69,239
TV, RADIOS, CAMERAS, ETC.	\$ 721,178	\$ 35,353
FIREARMS	\$ 751,646	\$ 134,466
HOUSEHOLD GOODS	\$ 533,244	\$ 10,128
CONSUMABLE GOODS	\$ 2,881,842	\$ 533,593
LIVESTOCK		
MISCELLANEOUS	\$ 7,798,914	\$ 1,528,407
GRAND TOTAL	\$ 40,722,590	\$ 24,279,940

LAW ENFORCEMENT OFFICERS KILLED OR ASSAULTED

		Ту	pe of V	Veapon	ı			Туре	of Assig	nment			
	Total		Knife or other	Other	Hands, fists,	Two-	One-c	fficer icle	Detect special		Otl	ner	Officer
	assaults by weapon	Firearm	cutting instru- ment	danger -ous weapon	feet, etc.	officer vehicle	Alone	Asst	Alone	Ast	Alone	Asst	assaults cleared
Type of activity	А	В	С	D	Е	F	G	Н	_	J	K	L	M
Responding to disturbance calls (family quarrels, person with firearm, etc.	123	6	2	10	105	3	5	111				4	123
2. Burglaries in progress or pursuing burglary suspects	2			2				2					2
3. Robberies in progress or pursuing robbery suspects	5			4	1			5					5
4. Attempting other arrests	124	6	1	15	102	5	5	114					124
5. Civil disorder (riot, mass disobedience, etc.)													
6. Handling, transporting, custody of prisoners	77		2	2	73	1	2	74					77
7. Investigating suspicious persons or circumstances	29			13	16		3	25			1		29
8. Ambush – no warning													
9. Mentally deranged	20				20	2	1	17					20
10. Traffic pursuits and stops	53			41	12		7	44		2			53
11. All other	20	1		4	15	2	10	8					20
12. TOTAL (1-11)	453	13	5	91	344	13	33	400		2	1	4	453
13. Number with person injury	65			8	57								
14. Number without personal injury	388	13	5	83	287	1							

15. Time of assaults	12 AM	2 AM	4 AM	6 AM	8 AM	10 AM	NOON	2 PM	4 PM	6 PM	8 PM	10 PM	UNK
	64	66	41	10	18	16	28	47	47	23	46	47	

											18 Ye	ears of	age a	ind ov	er									
										Δ	GE											RACE		
CLASSIFICATIONS OF OFFENSES	UCR	SE X	18	19	20	21	22	23	24	25 29	30 34	35 39	40 44	45 49	50 54	55 59	60 64	65 OV	тот	WHT	BLK	IND	ASN	PAC
MURDER/NONNEG MANSLAUGHTER	01A	М	1	1			1			3	3	1	2	1					13	4	4	5		
		F																						
MANSLAUGHTER BY NEGLIGENCE	01B	М								1		1							2	1	1			
		F																						
RAPE	02	М		1		3	1		2	6	6	6	4	2	7	4	2	2	46	20	5	21	2	
		F												1	1				2					
ROBBERY	03	М	6	9	4	7	6	3	9	51	37	21	11	15	8	1	4		192	98	48	82	21	
		F	1	2		4	2	3	2	13	11	11	3	3	2				57					
AGGRAVATED ASSAULT	04	М	14	30	18	20	33	19	26	156	117	117	66	60	46	32	20	10	784	432	143	379	87	
		F	6	3	9	12	8	8	6	64	41	28	24	16	10	12	5	5	257					
BURGLARY	05	М	3	5	3	6	6	6	7	36	42	41	21	14	15	6	4		215	125	33	86	22	
		F			1	4		1	1	20	3	7	5	4	2	2	1		51					
LARCENY	06	М	12	19	14	14	10	20	28	147	107	96	52	62	34	24	18	1	658	546	103	366	51	
		F	4	9	12	8	13	21	16	88	107	58	27	22	13	4	5	1	408					
MOTOR VEHICLE THEFT	07	М	5	9	6	8	9	11	20	88	50	40	24	9	10	3	2		294	203	60	106	55	
		F		6	5	7	6	2	6	41	27	14	6	4	6				130					
OTHER ASSAULTS	08	М	14	16	25	30	28	45	41	175	158	145	92	76	63	47	30	9	994	598	199	748	87	
		F	16	20	29	28	23	22	32	136	102	71	52	39	29	28	10	1	638					
ARSON	09	М						1		3	2	2		1		1	1		11	5	1	7		
		F								1		1							2					
FORGERY	10	М			1		3	3	1	8	13	9	3	4	2	1		1	49	38	12	23	8	
		F			1	1	2		1	8	5	5	4	1	3			1	32					
FRAUD	11	М	1				1	1	2	7	5	2	8	3	4	2	1	1	38	29	17	30	3	
		F			1	1	2	1	1	6	9	9	3	6	2				41					
EMBEZZLEMENT	12	М	2	2	1	1				3		5	1						15	20	5	5	5	
		F	1	1	1	2		2		5		6	1			1			20					
STOLEN PROPERTY	13	М		2	4	3	2	2	1	14	16	14	5	2	1				66	48	13	29	7	
		F	2		3		1	1	1	7	6	6	1	2	1				31					
VANDALISM	14	М	12	14	4	14	14	19	19	96	55	51	33	25	17	15	6		394	249	70	222	48	
		F	4	7	8	9	6	9	10	54	30	19	14	8	9	4	2	2	195					
WEAPONS	15	М	4	4	4	5	5	6	8	23	25	19	5	4	8	1	3	1	125	78	27	24	18	
		F		2	1			2	3	6	4	3	1						22					
PROSTITUTION	16	М												1					1	1				
		F																						
PROSTITUTION	16a	М																						
		F																						

											18 Ye	ears of	age a	ind ov	er									
											GE											RACE		
CLASSIFICATIONS OF OFFENSES	UCR	SE X	18	19	20	21	22	23	24	25 29	30 34	35 39	40 44	45 49	50 54	55 59	60 64	65 OV	тот	WHT	BLK	IND	ASN	PAC
ASSISTING OR PROMOTING PROSTITUTION	16b	М																						
		F																						
PURCHASING PROSTITUTION	16c	М												1					1	1				
		F																						
SEX OFFENSES	17	М	1	1		2		3	5	15	28	26	12	14	16	15	7	6	151	35	19	97	4	
		F											1	1		2			4					
DRUG/SALE/MAN	180	М	3	1	2					4	15	2	5	3	1	5	1		42	33	8	7	5	
		F	1			1				1	3	3	1				1		11					
NARCOTICS	180a	М								3	9	1	2	2		5	1		23	17	8	4	2	
		F	1							1	3	1	1				1		8					
MARIJUANA	180b	М	3	1	2						1								7	4			3	
		F																						
SYNTHETIC NARC	180c	М																						
		F																						
OTHER/NON-NARC	180d	М								1	5	1	3	1	1				12	12		3		
		F				1						2							3					
DRUG/POSSESSION	185	М	6	8	5	2	5	5	6	48	62	25	20	13	13	8	2	2	230	169	33	64	30	
		F	5	2	3	2		4	2	16	12	9	5	3	2	1			66					
NARCOTICS	185e	М			1	1	1	1	1	16	29	7	8	4	5	3		1	78	59	8	26	6	
		F						1		7	7	1	3	1		1			21					
MARIJUANA	185f	М	6	4	3		1				2	1	1						18	14	4	3	3	
		F	3		1			1							1				6					
SYNTHETIC NARC	185g	М																						
		F																						
OTHER/NON-NARC	185h	М		4	1	1	3	4	5	32	31	17	11	9	8	5	2	1	134	96	21	35	21	
		F	2	2	2	2		2	2	9	5	8	2	2	1				39					
GAMBLING	19	М																						
		F																						
BOOKMAKING	19a	М																						
		F																						
NUMBERS	19b	М																						
		F																						
OTHER GAMBLING	19c	М																						
		F																						
FAMILY/CHILD		N4				1		2	1	6	6	7	3	3	3		1		33	24	6	84	9	
	20	М				'		_		Ů	Ü	,	3	3	3				- 00		Ŭ	٥.		

												Jai 0 01												
										Α	GE											RACE		
CLASSIFICATIONS OF OFFENSES	UCR	SE X	18	19	20	21	22	23	24	25 29	30 34	35 39	40 44	45 49	50 54	55 59	60 64	65 OV	тот	WHT	BLK	IND	ASN	PAC
DRIVING INFLUENCE	21	М	12	5	13	28	24	28	27	168	130	87	66	56	42	42	25	10	763	626	112	266	93	
		F	5	7	5	7	11	18	17	74	64	41	29	24	14	14	2	2	334					
LIQUOR LAWS	22	М	2	6	3	1	3		2	3	1				1				22	19	4	13	1	
		F	3	5	2	1		1		1		1	1						15					
DRUNKENNESS	23	М						1					1						2	1	1			
		F																						
DISORDERLY CONDUCT	24	М	1	1	1	3	6	6	6	34	37	20	16	22	13	7	9	1	183	71	26	160	12	
		F	2	2	3	4	5	4	3	17	10	14	9	5	3	4	1		86					
VAGRANCY	25	М																						
		F																						
ALL OTHER	26	М	44	64	91	95	82	121	131	724	676	548	346	258	229	151	93	42	3695	2497	631	1864	341	
		F	7	26	50	36	45	61	62	388	328	259	112	111	70	41	22	20	1638					
SUSPICION	27	М																						
		F																						
HUMAN TRAFFICKING/COMMERCI																								
AL SEX ACTS	30	М																						
LUINAAN		F																						
HUMAN TRAFFICKING/INVOLUNTA RY SERVITUDE	31	М																						
		F																						
TOTAL BY SEX		М	143	198	199	243	239	302	342	181 9	159 1	128 5	796	648	533	365	229	86	9018	5970	1581	4688	909	
I OLA		F	57	92	134	129	126	161	169	970	783	574	309	255	172	115	51	33	4130	3310	1301	4000	303	
		F	31	92	134	129	120	101	109	9/0	103	3/4	309	200	172	113	וט	33	4130					
										278	237	185	110						4044-		450:			
GRAND TOTAL			200	290	333	372	365	463	511	9	4	9	5	903	705	480	280	119	13148	5970	1581	4688	909	

	undoi	10 1001	0 0. 49											
					A	GE						RACE		
CLASSIFICATIONS OF OFFENSES	UCR	SEX	Under 10	10-12	13-14	15	16	17	тот	WHT	BLK	IND	ASN	PAC
MURDER/NONNEG MANSLAUGHTER	01A	М	10	10 12	10 14						1		71011	1710
MIONDEN NONNEG MANSLAUGHTER	l ola					1			1		'			
		F												
MANSLAUGHTER BY NEGLIGENCE	01B	М												
		F												
RAPE	02	М			2	2	2		6	4	1		1	
		F												
ROBBERY	03	М			2	5	1	4	12	5	8	1	1	
		F				1		2	3					
AGGRAVATED ASSAULT	04	М		7	15	14	6	14	56	29	18	24	12	
		F		5	6	6	5	5	27					
BURGLARY	05	М	1	3	7	8	4	5	28	14	13	8		
		F	1	1	4			1	7					
LARCENY	06	М		5	28	11	11	8	63	56	20	34	14	
		F	1	5	26	15	6	8	61					
MOTOR VEHICLE THEFT	07	М	'		10	13	11	3	37	24	10	21	5	
MOTOR VEHICLE THEFT	07									24	10	21	5	
		F		1	12	6	3	1	23					
OTHER ASSAULTS	08	M	1	12	21	18	11	22	85	72	31	49	12	
		F		3	26	19	16	15	79					
ARSON	09	М	2		2	3	1		8	4		8	1	
		F			2	2		1	5					
FORGERY	10	М			1	1		1	3	2		1		
		F												
FRAUD	11	М						1	1	2			1	
		F				1	1		2					
EMBEZZLEMENT	12	М								5				
		F						5	5					
STOLEN PROPERTY	13	М				1	1	1	3	2	2			
		F				1			1					
VANDALISM	14	М		4	16	7	11	11	49	32	8	22	4	
77 (15) (E19)	'	F				5		2		UZ.	J		7	
WEARONS				1	5		4		17					
WEAPONS	15	M		2	1	2	1	1	7	4	1	2	1	
		F			1				1					
PROSTITUTION	16	М												
		F												
PROSTITUTION	16a	М												
		F												

					AC	3E						RACE		
CLASSIFICATIONS OF OFFENSES	UCR	SEX	Under 10	10-12	13-14	15	16	17	тот	WHT	BLK	IND	ASN	PAC
ASSISTING OR PROMOTING PROSTITUTION	16b	М												
		F												
PURCHASING PROSTITUTION	16c	М												
		F												
SEX OFFENSES	17	М		1	1	3	1	2	8	4		4		
		F												
DRUG/SALE/MAN	180	М			2		2	1	5	7	1			
		F		2				1	3					
NARCOTICS	180a	М												
		F												
MARIJUANA	180b	М			1		1	1	3	5	1			
		F		2				1	3					
SYNTHETIC NARC	180c	М			1				1	1				
		F												
OTHER/NON-NARC	180d	М					1		1	1				
		F												
DRUG/POSSESSION	185	М		3	11	12	24	11	61	58	8	22	7	
		F		4	14	7	5	4	34					
NARCOTICS	185e	М					1		1	3				
		F			1			1	2					
MARIJUANA	185f	М		3	10	12	22	10	57	50	8	22	7	
		F		4	13	6	4	3	30					
SYNTHETIC NARC	185g	М						1	1	1				
		F												
OTHER/NON-NARC	185h	М			1		1		2	4				
		F				1	1		2					
GAMBLING	19	М												
		F												
BOOKMAKING	19a	М												
		F												
NUMBERS	19b	М												
		F												
OTHER GAMBLING	19c	М												
		F												
FAMILY/CHILD	20	М												
		F												

			3 or ago		AC	3E						RACE		
CLASSIFICATIONS OF OFFENSES	UCR	SEX	Under 10	10-12	13-14	15	16	17	тот	WHT	BLK	IND	ASN	PAC
DRIVING INFLUENCE	21	М				1		3	4	5				
		F						1	1					
LIQUOR LAWS	22	М				1		1	2	2	1	4	1	
		F				2	1	3	6					
DRUNKENNESS	23	М												
		F												
DISORDERLY CONDUCT	24	М			2	4		1	7	5	2	2		
		F				1		1	2					
VAGRANCY	25	М												
		F												
ALL OTHER	26	М		2	14	21	13	21	71	45	25	19	13	
		F			4	9	4	14	31					
SUSPICION	27	М												
		F												
CURFEW	28	М												
		F												
RUN-AWAYS	29	М												
		F												
HUMAN TRAFFICKING/COMMERCIAL SEX ACTS	30	М												
		F												
HUMAN TRAFFICKING/INVOLUNTARY SERVITUDE	31	М												
		F												
TOTAL BY SEX		М	4	39	135	128	100	111	517	381	150	221	73	
		F	2	22	100	75	45	64	308					
GRAND TOTAL			6	61	235	203	145	175	825	381	150	221	73	

MONTHLY RETURN OF ARSON OFFENSES KNOWN TO LAW ENFORCEMENT

1	2	3	4	5	6	7	8
PROPERTY CLASSIFICATION	Offenses Reported or Known to Police (Include Unfounded and attempts)	Unfounded, i.e. False or Baseless Complaints	Number of Actual Offenses (Column 2 Minus Column 3) (Include Attempts)	Total Offenses Cleared by Arrest or Exceptional Means (Include Column 6)	Number of Clearances Involving Only Persons Under 18 Years of Age	Offenses Where Structures Uninhabited, Abandoned, or not Normally in Use	Estimated Value of Property Damage
STRUCTURAL							
A. Single Occupancy Residential: Houses, Townhouses, Duplexes, etc.	5		5	3		1	\$441
B. Other Residential: Apartments, Tenements, Flats, Hotels, Motels, Inns, Dormitories, Boarding Houses, etc.	15		15	7			\$378,731
C. Storage: Barns, Garages, Warehouses, etc.	1		1			1	\$140,000
D. Industrial/Manufacturing:							
E. Other Commercial: Stores, Restaurants, Offices, etc.	3		3			1	\$508,100
F. Community/Public: Churches, Jails, Schools, Colleges, Hosptials, etc.	6		6	6	4	3	\$102,150
G. All Other Structure: Out Buildings, Monuments, Buildings Under Constructions, etc.							
TOTAL STRUCTURAL	30		30	16	4	6	\$1,129,422
MOBILE							
H. Motor Vehicles: Automoblies, Trucks, Buses, Motorcycles, etc. UCR Definition	13		13				\$107,473
I. Other Mobile Property: Trailers, Recreational Vehicles, Airplanes, Boats, etc.							
TOTAL MOBILE	13		13				\$107,473
OTHER							
J. TOTAL OTHER Crops, Timber, Fences, Signs, etc.	15		15	4	3		\$229,974
TOTAL OTHER	15		15	4	3		\$229,974
GRAND TOTAL	58		58	20	7	6	\$1,466,869

HUMAN TRAFFICKING OFFENSES

(1)	(2)	(3)	(4)	(5)	(6)
Human Trafficking Classification	Offenses Reported	Unfounded Offenses	Actual Offenses	Offenses Cleared	Juveniles Only
Commercial Sex Acts	2		2		
Involuntary Servitude	4		4		
GRAND TOTAL	6		6		

RETURN A - MONTHLY RETURN OF OFFENSES KNOWN TO POLICE

(1)	(2)	(3)	(4)	(5)	(6)
Classification of Offense	Offenses Reported	Unfounded Offenses	Actual Offenses	Offenses Cleared	Juveniles Only
CRIMINAL HOMICIDE					
MURDER/NONNEG MANSLAUGHTER	18	6	12	9	2
MANSLAUGHTER BY NEGLIGENCE	1		1		
TOTAL	19	6	13	9	2
RAPE					
RAPE	352	26	326	84	28
ATTEMPTS TO COMMIT RAPE	18		18	4	1
TOTAL	370	26	344	88	29
ROBBERY					
FIREARM	12		12	3	
KNIFE/CUTTING INSTRUMENT	3	1	3	3	
OTHER DANGEROUS WEAPON	8		8	7	1
STRONG-ARM (HANDS, FISTS)	25	1	24	15	
TOTAL	48	1	47	28	1
ASSAULT					
FIREARM	283	1	282	199	7
KNIFE OR CUTTING INSTRUMENT	166	3	163	125	6
OTHER DANGEROUS WEAPON	317	2	315	221	25
HANDS, FIST, FEET, AGGRAVATED	225	1	224	169	5
OTHER ASSAULTS - SIMPLE	2445	32	2413	1683	142
TOTAL	3436	39	3397	2397	185
BURGLARY					
FORCIBLE ENTRY	642	2	640	103	18
UNLAWFUL ENTRY - NO FORCE	370	2	368	50	8
ATTEMPTED FORCIBLE ENTRY	32		32	6	
TOTAL	1044	4	1040	159	26
LARCENY-THEFT					
THEFT (EX MOTOR VEHICLE)	1658	19	1639	176	19
TOTAL	1658	19	1639	176	19
MOTOR VEHICLE THEFT				-	
AUTOS	166	2	164	41	3
TRUCKS AND BUSES	131	1	130	30	2
OTHER VEHICLES	182	1	181	28	11
TOTAL	479	4	475	99	16
GRAND TOTAL	7054	99	6955	2956	278

PROPERTY STOLEN BY CLASSIFICATION

CLASSIFICATION OF OFFENSES	NUMBER ACTUAL OFFENSES	VALUE OF PROPERTY STOLEN
MURDER/NONNEG MANSLAUGHTER	12	
RAPE	344	
ROBBERY		
HIGHWAY (STREET, ALLEYS, ETC.)	12	\$ 650
COMMERCIAL HOUSE	1	\$ 100
GAS OR SERVICE STATION	1	
CONVENIENCE STORE	1	\$ 30
RESIDENCE	27	\$ 18,104
BANK		
MISCELLANEOUS	5	\$ 700
TOTAL ROBBERY	47	\$ 19,584
BURGLARY		
RESIDENCE (DWELLING)		
NIGHT (6PM-6AM)	131	\$ 214,179
DAY (6AM-6PM)	106	\$ 87,153
UNKNOWN	523	\$ 1,289,075
NON-RESIDENCE (STORE ETC.)		
NIGHT (6PM-6AM)	138	\$ 202,256
DAY (6AM-6PM)	17	\$ 12,039
UNKNOWN	125	\$ 244,337
TOTAL BURGLARY	1040	\$ 2,049,039
LARCENY-THEFT		
\$200 AND OVER	1041	\$ 1,746,260
\$50 TO \$200	264	\$ 19,937
UNDER \$50	334	\$ 4,822
TOTAL	1639	\$ 1,771,019
6X. NATURE OF LARCENIES UNDER ITEM 6		
POCKET-PICKING	3	\$ 1,996
PURSE-SNATCHING		
SHOPLIFTING	81	\$ 13,029
FROM MOTOR VEHICLE	360	\$ 269,611
MOTOR VEHICLE PARTS & ACCESSORIES	152	\$ 50,200
BICYCLES	41	\$ 16,097
FROM BUILDING(EX C&H)	307	\$ 400,625
FROM COIN-OP MACHINES	3	\$ 50
ALL OTHER	692	\$ 1,019,411
TOTAL LARCENY	1639	\$ 1,771,019
MOTOR VEHICLE THEFT	475	\$ 650,152
STOLEN & RECOVERED LOCALLY	287	
STOLEN LOCALLY & RECOVERED OTHER	36	
TOTAL STOLEN OTHER & RECOVERED LOCAL	323	
STOLEN IN OTHER JURIS & RECOVERED LOCALLY	47	
TOTAL MOTOR VEHICLE THEFT	475	\$ 650,152
GRAND TOTAL	3556	\$ 4,489,794

PROPERTY BY TYPE AND VALUE

Type of Property	Monetary Value of Property Stolen in Your Jurisdiction								
(1)	STOLEN (2)	RECOVERED (3)							
CURRENCY, NOTES, ETC.	\$ 223,443	\$ 13,613							
JEWELRY & PRECIOUS METALS	\$ 284,128	\$ 15,869							
CLOTHING AND FURS	\$ 124,856	\$ 3,757							
LOCALLY STOLEN MOTOR VEHICLE	\$ 1,002,776	\$ 369,517							
OFFICE EQUIPMENT	\$ 250	\$ 7,650							
TV, RADIOS, CAMERAS, ETC.	\$ 81,479	\$ 10,426							
FIREARMS	\$ 99,693	\$ 22,005							
HOUSEHOLD GOODS	\$ 287,926	\$ 9,625							
CONSUMABLE GOODS	\$ 223,130	\$ 5,661							
LIVESTOCK	\$ 1,500								
MISCELLANEOUS	\$ 2,160,613	\$ 334,618							
GRAND TOTAL	\$ 4,489,794	\$ 792,741							

LAW ENFORCEMENT OFFICERS KILLED OR ASSAULTED

		Ту	pe of V	Veapon				Туре	of Assig	nment				
	Total		Knife or other	Other	Hands, fists,	Two-	One-o		Detect special		Otl	her	Officer	
	assaults by weapon	Firearm	cutting instru- ment	danger -ous weapon	feet, etc.	officer vehicle	Alone	Asst	Alone	Ast	Alone	Asst	assaults cleared	
Type of activity	А	В	С	D	Е	F	G	Η	1	J	K	L	M	
Responding to disturbance calls (family quarrels, person with firearm, etc.	75	11	8	5	51		47	28					74	
2. Burglaries in progress or pursuing burglary suspects	2			1	1			2					2	
3. Robberies in progress or pursuing robbery suspects														
4. Attempting other arrests	23	2	2		19		15	8					22	
5. Civil disorder (riot, mass disobedience, etc.)														
6. Handling, transporting, custody of prisoners	8				8		4	4					8	
7. Investigating suspicious persons or circumstances	12			2	10		8	4					11	
8. Ambush – no warning														
9. Mentally deranged	2				2		2						2	
10. Traffic pursuits and stops	15			4	11		9	6					14	
11. All other	6	1	1		4		4	2					6	
12. TOTAL (1-11)	143	14	11	12	106		89	54					139	
13. Number with person injury	17			2	15									
14. Number without personal injury	126	14	11	10	91									

15. Time of assaults	12 AM	2 AM	4 AM	6 AM	8 AM	10 AM	NOON	2 PM	4 PM	6 PM	8 PM	10 PM	UNK
	10	10		10	2	17	6	16	18	21	18	15	

CLASSIFICATIONS OF OFFENSES MURDER/NONNEG MANSLAUGHTER MANSLAUGHTER BY NEGLIGENCE RAPE 02 ROBBERY 03 AGGRAVATED ASSAULT 04 BURGLARY 06	A M F F F F F F F F F F F F F F F F F F	1 1 2	19	20	21 1 2 2	22	3	24	25 29	30 34 1	35 39 4	40 44	45 49	50 54	55 59	60 64	65 OV	TOT 6	WHT 4	BLK	IND 4	ASN	PAC
MURDER/NONNEG MANSLAUGHTER MANSLAUGHTER BY NEGLIGENCE RAPE 02 ROBBERY 03 AGGRAVATED ASSAULT 04 BURGLARY 05	FR X M M F F F F F F F F F F F F F F F F F	1 1 4 2	1 1 6		2	22			29	34	4					64		6		BLK		ASN	PAC
MANSLAUGHTER BY NEGLIGENCE 016 RAPE 02 ROBBERY 03 AGGRAVATED ASSAULT 04 BURGLARY 05	F B M F F F F F F F F F F F F F F F F F	1 4 2	1 6	2	2		3	1	(C)	1						4			4		4		
RAPE 02 ROBBERY 03 AGGRAVATED ASSAULT 04 BURGLARY 05	B M F 22 M F F M F F M F F M F F M M F F M M F F M M F F M	1 4 2	1 6	2			3	1			1					ا ۱	' l	2					
RAPE 02 ROBBERY 03 AGGRAVATED ASSAULT 04 BURGLARY 05	F 22 M F F F F F F F F F F F F F F F F F	1 4 2	1 6	2			3	1	۳							1	. 1	2					
ROBBERY 03 AGGRAVATED ASSAULT 04 BURGLARY 05	2 M F 3 M F 4 M F	4 2	1 6	2			3	1	6														
ROBBERY 03 AGGRAVATED ASSAULT 04 BURGLARY 05	F 3 M F 4 M F 5 M	4 2	1 6	2			3	1	6														
AGGRAVATED ASSAULT 04 BURGLARY 05	F M	4 2	6	2	2				٥	6	2	3	2	3	1			31	8	1	22		
AGGRAVATED ASSAULT 04 BURGLARY 05	F M	4 2	6	2	2																		
BURGLARY 05	4 M F	2			ı			2	3	3	3	4						20	16	1 10	10		
BURGLARY 05	F M	2			2				3		2							7					
LARCENIX	5 M		_	8	16	14	8	13	65	77	53	33	25	23	13	9	4	371	146	10	292	2	
LADCENIX		2	3	2	2	3	1	2	16	16	12	4	8	4	3		1	79					
LARCENY 06	F		4	2	3	4	5	5	25	17	14	6	6	3	1			97	83	4	27	1	
LARCENY 06									8	5	4					1		18					
	6 M	4	5	2	3	4	4	4	22	13	11	4	3	2	5			86	81	8	20	3	1
	F	2	2				1		7	9	2	2		2				27					
MOTOR VEHICLE THEFT 07	7 M		1		3	1	6	4	16	7	8	1	4	2				53	51	1 16	16		
	F				1	1			7	3	2	1						15					
OTHER ASSAULTS 08	3 M	5	17	31	22	25	46	30	180	181	147	75	60	47	31	12	15	924	477	26 685	685	14	
	F	5	7	15	7	4	9	9	59	61	34	24	15	10	10	7	2	278					
ARSON 09	9 M				1					1								2	1		2		
	F										1							1					
FORGERY 10	о М								1	1	1			1				4	5		1		
	F							2										2					
FRAUD 11	1 M		1						4	3	5	6	4		1	1	2	27	33	2	3	1	
	F							1	2	3	2	4						12					
EMBEZZLEMENT 12	2 M																					1	
	F									1								1					
STOLEN PROPERTY 13	3 M				1		1		1	1								4	5				
	F									1								1					
VANDALISM 14	4 M	1	3	3	7	1	5	1	16	17	11	2	7	3	2	1	1	81	63		52	3	
	F		2	2		1	1	1	9	4	7	5	1	2	1	1		37					
WEAPONS 15	5 M		1	2	5		3		18	17	13	5	5	9	4	3	1	86	80	1	14	2	
	F					1	1		2	3	3						1	11					
PROSTITUTION 16	6 M								1									1			1		
	F																						
PROSTITUTION 16a	a M																						
	F																						

														nd ov										
											GE											RACE		
CLASSIFICATIONS OF OFFENSES	UCR	SE X	18	19	20	21	22	23	24	25 29	30 34	35 39	40 44	45 49	50 54	55 59	60 64	65 OV	тот	WHT	BLK	IND	ASN	PAC
ASSISTING OR PROMOTING PROSTITUTION	16b	M																						
		F																						
PURCHASING PROSTITUTION	16c	М								1									1			1		
		F																						
SEX OFFENSES	17	М	1			1	2			2	4	2		3	3				18	6	1	12		
		F													1				1					
DRUG/SALE/MAN	180	М	1					2	3	1	5	5	1	2	1				21	23	4	8		
		F			1		2			3	3	2		1		1	1		14					
NARCOTICS	180a	М						2		1	5	3	1	1					13	14	4	5		
		F			1		1			1	3	2				1	1		10					
MARIJUANA	180b	М																				1		
		F								1									1					
SYNTHETIC NARC	180c	М	1						3			2		1	1				8	9		2		
		F					1			1				1					3					
OTHER/NON-NARC	180d	М																						
		F																						
DRUG/POSSESSION	185	М	3	3	3	3	3	1	6	19	17	8	10	5	9	5	1	2	98	114	2	19	2	1
		F	1	3		1	1	2		13	11	3	4		1				40					
NARCOTICS	185e	М				1			2	8	10	5	3		2	4			35	48		3		
		F						2		8	4	1	1						16					
MARIJUANA	185f	М	2	2	2			1		1	1							2	11	13		2		
		F	1	2								1							4					
SYNTHETIC NARC	185g	М	1	1	1	2	3		3	10	6	3	7	5	7	1	1		51	50	2	13	2	1
		F		1		1	1			4	6	1	2		1				17					
OTHER/NON-NARC	185h	М							1										1	3		1		
		F								1	1		1						3					
GAMBLING	19	М																						
		F																						
BOOKMAKING	19a	М																						
		F																						
NUMBERS	19b	М																						
		F																						
OTHER GAMBLING	19c	М																						
		F																						
FAMILY/CHILD	20	М		1						2	2	2	1						8	4		8		

										Α	GE											RACE		
CLASSIFICATIONS OF OFFENSES	UCR	SE X	18	19	20	21	22	23	24	25 29	30 34	35 39	40 44	45 49	50 54	55 59	60 64	65 OV	тот	WHT	BLK	IND	ASN	PAC
DRIVING INFLUENCE	21	М	5	6	10	10	23	12	15	79	75	57	48	43	31	38	21	13	486	474	15	211	6	1
		F	2	4	3	5	7	6	6	40	35	30	27	19	12	17	4	4	221					
LIQUOR LAWS	22	М	3	3	2		1	3			1		1	1	2	1	1		19	9		18	1	
		F				1				4		3						1	9					
DRUNKENNESS	23	М								1	5	1	1						8	1		11		
		F							1		2						1		4					
DISORDERLY CONDUCT	24	М		1	1	2		4	2	9	4	5	3	1	2				34	20	2	24	2	
		F		1					1	1	5	2	1	1	1	1			14					
VAGRANCY	25	М																						
		F																						
ALL OTHER	26	М	12	31	23	32	36	45	45	215	246	236	158	136	141	138	137	123	1754	1483	29	403	77	13
		F	1	1	4	3	6	3	14	50	59	29	25	15	15	9	11	6	251					
SUSPICION	27	М																						
		F																						
HUMAN TRAFFICKING/COMMERCI																								
AL SEX ACTS	30	М																						
		F																						
HUMAN TRAFFICKING/INVOLUNTA RY SERVITUDE	31	М																						
		F																						
TOTAL BY SEX		М	42	85	89	114	114	148	131	686	704	588	362	307	282	240	186	161	4239	3187	107	1863	115	16
		F	13	23	27	22	26	24	37	228	221	139	97	60	48	42	27	15	1049					
									-															
GRAND TOTAL			55	108	116	136	140	172	168	914	925	727	459	367	330	282	213	176	5288	3187	107	1863	115	16

MURDERANDINES MANSLAUGHTER 1018 MANSLAUGHTER BY NEGLIGENCE 1018 MANSLA						AC	3E						RACE		
F	CLASSIFICATIONS OF OFFENSES	UCR	SEX	Under 10	10-12	13-14	15	16	17	тот	WHT	BLK	IND	ASN	PAC
MANSLAUGHTER BY NEGLIGENCE 018	MURDER/NONNEG MANSLAUGHTER	01A	М					1	2	3	1	1	1		
FRADE 1			F												
RAPE 02 M	MANSLAUGHTER BY NEGLIGENCE	01B	М												
F			F												
ROBBERY O3 M	RAPE	02	М	1	1	7	4	1	7	21	12	1	9		
FRAUD FR			F		1					1					
AGGRAVATED ASSAULT 04 M 1 3 4 3 10 6 27 9 2 21 1 F 2 1 2 1 2 0 1 6 27 9 2 21 1 BURGLARY 05 M 2 1 2 7 7 7 15 41 19 3 1 2 LARCENY 06 M 2 1 2 7 7 7 15 41 19 3 1 2 F 1 3 2 1 2 1 2 2 1 1 8 1 1 1 1 1 1 1 1 1 1 1	ROBBERY	03	М		1					1			1		
BURGLARY F			F												
BURGLARY 05	AGGRAVATED ASSAULT	04	М	1	3	4	3	10	6	27	9	2	21	1	
F 1 1 3 2 0 1 1 2 9 1 1 1 2 1 1 1 1 1 1 1 1 1 1 1 1			F		2	1	2		1	6					
ARCENY 06	BURGLARY	05	М			12	7	7	15	41	19		31		
F			F	1	3	2		1	2	9					
MOTOR VEHICLE THEFT 07	LARCENY	06	М	2	5	5	3	1	1	17	13		12		
F			F		2	1	2	2	1	8					
OTHER ASSAULTS	MOTOR VEHICLE THEFT	07	М		1	9		4	2	16	7	1	11		
OTHER ASSAULTS 08			F			3				3					
F 3 7 9 12 5 36 8 8 F 2 1	OTHER ASSAULTS	08	М	2	11		16	12	21		45	5	68		
ARSON 09															
FORGERY 10 M F C M F C M C M F C M C M C M C M C	ARSON	09	М	2	3								8		
FORGERY 10 M F						1									
FRAUD 11 M F F F F F F F F F F F F F F F F	FORGERY	10	М												
FRAUD 11															
F	FRAUD	11													
The image															
F	EMBEZZLEMENT	12													
STOLEN PROPERTY															
F	STOLEN PROPERTY	13													
VANDALISM 14 M 2 2 1 2 WEAPONS 15 M Image: Month of the content															
F	VANDALISM	14					2			2	1		2		
WEAPONS 15 M Image: Market of the content of the con															
F	WEAPONS	15													
PROSTITUTION 16 M — <															
F Image: Control of the co	PROSTITUTION	16													
PROSTITUTION 16a M		"													
	PROSTITUTION	16a													
		100	F												

	under	10 Teal	rs or age	,										
					AC	3E						RACE		
CLASSIFICATIONS OF OFFENSES	UCR	SEX	Under 10	10-12	13-14	15	16	17	тот	WHT	BLK	IND	ASN	PAC
ASSISTING OR PROMOTING PROSTITUTION	16b	М												
	1	F												
PURCHASING PROSTITUTION	16c	М												
		F												
SEX OFFENSES	17	М	2		6	3	4	3	18	3	1	14		
		F												
DRUG/SALE/MAN	180	М						1	1	1				
		F												
NARCOTICS	180a	М												
1	1.000	F												
MARIJUANA	180b	М						1	1	1				
		F												
SYNTHETIC NARC	180c	М												
		F												
OTHER/NON-NARC	180d	М												
		F												
DRUG/POSSESSION	185	М			1	1		2	4	5				
DROSH GGGGGGN	100	F				•				ľ				
					1				1					
NARCOTICS	185e	М												
		F												
MARIJUANA	185f	М			1	1		2	4	5				
		F			1				1					
SYNTHETIC NARC	185g	М												
		F												
OTHER/NON-NARC	185h	М												
	10011	F												
GAMBLING	19	М												
		F												
BOOKMAKING	19a	М												
		F												
NUMBERS	19b	М												
		F												
OTHER GAMBLING	19c	М												
	100	F												
FAMILY/CHILD	20	М												
		F												

		lo real			AC	3E						RACE		
CLASSIFICATIONS OF OFFENSES	UCR	SEX	Under 10	10-12	13-14	15	16	17	тот	WHT	BLK	IND	ASN	PAC
DRIVING INFLUENCE	21	М			1		1	6	8	7		5		
		F			1			3	4					
LIQUOR LAWS	22	М					2	2	4	3		5		
		F			1	2	1		4					
DRUNKENNESS	23	М												
		F												
DISORDERLY CONDUCT	24	М												
		F												
VAGRANCY	25	М												
		F												
ALL OTHER	26	М			1	1	10	10	22	20		5		
		F			1			2	3					
SUSPICION	27	М												
		F												
CURFEW	28	М												
		F												
RUN-AWAYS	29	М												
		F												
HUMAN TRAFFICKING/COMMERCIAL SEX ACTS	30	М												
		F												
HUMAN TRAFFICKING/INVOLUNTARY SERVITUDE	31	М												
		F												
TOTAL BY SEX		М	10	25	66	40	53	78	272	146	11	193	1	
		F	3	11	19	16	16	14	79					
GRAND TOTAL		<u> </u>	13	36	85	56	69	92	351	146	11	193	1	

MONTHLY RETURN OF ARSON OFFENSES KNOWN TO LAW ENFORCEMENT

1	2	3	4	5	6	7	8
PROPERTY CLASSIFICATION	Offenses Reported or Known to Police (Include Unfounded and attempts)	Unfounded, i.e. False or Baseless Complaints	Number of Actual Offenses (Column 2 Minus Column 3) (Include Attempts)	Total Offenses Cleared by Arrest or Exceptional Means (Include Column 6)	Number of Clearances Involving Only Persons Under 18 Years of Age	Offenses Where Structures Uninhabited, Abandoned, or not Normally in Use	Estimated Value of Property Damage
STRUCTURAL							
A. Single Occupancy Residential: Houses, Townhouses, Duplexes, etc.	18		18	12	1	2	\$119,155
B. Other Residential: Apartments, Tenements, Flats, Hotels, Motels, Inns, Dormitories, Boarding Houses, etc.	4		4	2		1	\$360,972
C. Storage: Barns, Garages, Warehouses, etc.	1		1	1	1		\$1,354
D. Industrial/Manufacturing:							
E. Other Commercial: Stores, Restaurants, Offices, etc.	1		1	1			
F. Community/Public: Churches, Jails, Schools, Colleges, Hosptials, etc.	4		4	2	2		\$30,000
G. All Other Structure: Out Buildings, Monuments, Buildings Under Constructions, etc.	1		1	1			\$4,900
TOTAL STRUCTURAL	29		29	19	4	3	\$516,381
MOBILE							
H. Motor Vehicles: Automoblies, Trucks, Buses, Motorcycles, etc. UCR Definition	11		11	1			\$2,000
I. Other Mobile Property: Trailers, Recreational Vehicles, Airplanes, Boats, etc.	4		4				\$10,051
TOTAL MOBILE	15		15	1			\$12,051
OTHER							
J. TOTAL OTHER Crops, Timber, Fences, Signs, etc.						_	_
TOTAL OTHER							
GRAND TOTAL	44		44	20	4	3	\$528,432

RETURN A - MONTHLY RETURN OF OFFENSES KNOWN TO POLICE

(1)	(2)	(3)	(4)	(5)	(6)
Classification of Offense	Offenses Reported	Unfounded Offenses	Actual Offenses	Offenses Cleared	Juveniles Only
CRIMINAL HOMICIDE					
MURDER/NONNEG MANSLAUGHTER					
MANSLAUGHTER BY NEGLIGENCE					
TOTAL					
RAPE					
RAPE	21	1	20	1	1
ATTEMPTS TO COMMIT RAPE	15	4	11	1	1
TOTAL	36	5	31	2	2
ROBBERY					
FIREARM	2	2			
KNIFE/CUTTING INSTRUMENT	1	1			
OTHER DANGEROUS WEAPON					
STRONG-ARM (HANDS, FISTS)	6		6		
TOTAL	9	3	6		
ASSAULT					
FIREARM	2		2		
KNIFE OR CUTTING INSTRUMENT	8		8		
OTHER DANGEROUS WEAPON	27		27	1	
HANDS, FIST, FEET, AGGRAVATED	25		25	2	
OTHER ASSAULTS - SIMPLE	324	4	320	22	6
TOTAL	386	4	382	25	6
BURGLARY					
FORCIBLE ENTRY	14	3	11	2	2
UNLAWFUL ENTRY - NO FORCE	10	6	4		
ATTEMPTED FORCIBLE ENTRY					
TOTAL	24	9	15	2	2
LARCENY-THEFT					
THEFT (EX MOTOR VEHICLE)	35	5	30	1	
TOTAL	35	5	30	1	
MOTOR VEHICLE THEFT					
AUTOS	7	2	5	2	2
TRUCKS AND BUSES					
OTHER VEHICLES	9	2	7	2	2
TOTAL	16	4	12	4	4
GRAND TOTAL	506	30	476	34	14

PROPERTY STOLEN BY CLASSIFICATION

CLASSIFICATION OF OFFENSES	NUMBER ACTUAL OFFENSES	VALUE OF PROPERTY STOLEN
MURDER/NONNEG MANSLAUGHTER		
RAPE	31	
ROBBERY		
HIGHWAY (STREET, ALLEYS, ETC.)	2	\$ 160
COMMERCIAL HOUSE		
GAS OR SERVICE STATION		
CONVENIENCE STORE		
RESIDENCE	1	\$ 700
BANK		
MISCELLANEOUS	3	\$ 2,490
TOTAL ROBBERY	6	\$ 3,350
BURGLARY		
RESIDENCE (DWELLING)		
NIGHT (6PM-6AM)	6	\$ 750
DAY (6AM-6PM)	2	\$ 200
UNKNOWN	2	\$ 3,390
NON-RESIDENCE (STORE ETC.)		
NIGHT (6PM-6AM)	4	\$ 4,524
DAY (6AM-6PM)		
UNKNOWN	1	\$ 820
TOTAL BURGLARY	15	\$ 9,684
LARCENY-THEFT		
\$200 AND OVER	19	\$ 57,334
\$50 TO \$200	4	\$ 365
UNDER \$50	7	\$ 73
TOTAL	30	\$ 57,772
6X. NATURE OF LARCENIES UNDER ITEM 6		
POCKET-PICKING	1	\$ 200
PURSE-SNATCHING		
SHOPLIFTING	7	\$ 187
FROM MOTOR VEHICLE	2	\$ 2,925
MOTOR VEHICLE PARTS & ACCESSORIES	1	\$ 1,500
BICYCLES	1	\$ 800
FROM BUILDING(EX C&H)	1	\$ 900
FROM COIN-OP MACHINES		
ALL OTHER	17	\$ 51,260
TOTAL LARCENY	30	\$ 57,772
MOTOR VEHICLE THEFT	12	\$ 37,300
STOLEN & RECOVERED LOCALLY	4	\$ 6,000
STOLEN LOCALLY & RECOVERED OTHER		
TOTAL STOLEN OTHER & RECOVERED LOCAL	4	\$ 6,000
STOLEN IN OTHER JURIS & RECOVERED LOCALLY		
TOTAL MOTOR VEHICLE THEFT	12	\$ 37,300
GRAND TOTAL	94	\$ 108,106

PROPERTY BY TYPE AND VALUE

Type of Property	Monetary Value of Property	Stolen in Your Jurisdiction
(1)	STOLEN (2)	RECOVERED (3)
CURRENCY, NOTES, ETC.	\$ 49,329	\$ 340
JEWELRY & PRECIOUS METALS		
CLOTHING AND FURS	\$ 835	\$ 755
LOCALLY STOLEN MOTOR VEHICLE	\$ 37,300	\$ 13,000
OFFICE EQUIPMENT	\$ 10	\$ 6
TV, RADIOS, CAMERAS, ETC.	\$ 5,764	\$ 3,562
FIREARMS	\$ 5,100	\$ 2,000
HOUSEHOLD GOODS	\$ 1,150	
CONSUMABLE GOODS	\$ 737	\$ 106
LIVESTOCK		
MISCELLANEOUS	\$ 7,881	\$ 701
GRAND TOTAL	\$ 108,106	\$ 20,470

LAW ENFORCEMENT OFFICERS KILLED OR ASSAULTED

		T	ype of V	Veapon				Type	of Assig	nment			
	Total		Knife or other	Other	Hands, fists,	Two-	One-c	officer nicle	Detection Special	tive or assign.	Ot	her	Officer
	assaults by weapon	Firearm	cutting instru- ment	danger -ous weapon	feet, etc.	officer vehicle	Alone	Asst	Alone	Ast	Alone	Asst	assaults cleared
Type of activity	Α	В	С	D	Е	F	G	Н	-	J	K	┙	М
Responding to disturbance calls (family quarrels, person with firearm, etc.	1				1		1						1
2. Burglaries in progress or pursuing burglary suspects													
3. Robberies in progress or pursuing robbery suspects													
4. Attempting other arrests													
5. Civil disorder (riot, mass disobedience, etc.)													
6. Handling, transporting, custody of prisoners													
7. Investigating suspicious persons or circumstances													
8. Ambush – no warning													
9. Mentally deranged													
10. Traffic pursuits and stops	1			1				1					1
11. All other													
12. TOTAL (1-11)	2			1	1		1	1					2
13. Number with person injury													
14. Number without personal injury	2			1	1								
			Į.	<u> </u>	I	J							
15. Time of assaults	12 AM	2 AM	4 AM	6 AM	8 AM	10 AM	NOON	2 PM	I 4 PM	6 PM	8 PM	10 PM	UNK

15. Time of assaults	12 AM	2 AM	4 AM	6 AM	8 AM	10 AM	NOON	2 PM	4 PM	6 PM	8 PM	10 PM	UNK
				1				1					

											18 Ye	ears of	age a	ind ov	er									
CLASSIFICATIONS OF		6 -		1		<u> </u>	1	1	Ι		GE	Lac	L 40	45		l cc		0.5				RACE	l	1
CLASSIFICATIONS OF OFFENSES	UCR	SE X	18	19	20	21	22	23	24	25 29	30 34	35 39	40 44	45 49	50 54	55 59	60 64	65 OV	тот	WHT	BLK	IND	ASN	PAC
MURDER/NONNEG MANSLAUGHTER	01A	М																						
		F																						
MANSLAUGHTER BY NEGLIGENCE	01B	М																						
		F																						
RAPE	02	М									1								1			1		
		F																						
ROBBERY	03	М		1						1	1	1							4			6		
		F								1	1								2					
AGGRAVATED ASSAULT	04	М		1	1	1	2		2	13	9	5	8	1	1	1			45	1		55		
		F							1	3	3	2	1		1				11					
BURGLARY	05	М								1	2								3			3		
		F																						
LARCENY	06	М					1			3									4			6		
		F									2								2					
MOTOR VEHICLE THEFT	07	М																						
		F																						
OTHER ASSAULTS	08	М	2	1	2	2	9	3	7	28	31	17	10	10	5	3	2		132	2	1	189	1	1
		F	1	3	2	1	7	3	6	6	10	9	7		2	3	2		62					
ARSON	09	М																						
		F																						
FORGERY	10	М																						
		F																						
FRAUD	11	М																						
		F																						
EMBEZZLEMENT	12	М																						
		F																						
STOLEN PROPERTY	13	М																						
		F																						
VANDALISM	14	М	1			1			3	1	3	2	1	1	1				14			19		
		F							1	1	3								5					
WEAPONS	15	М								2	1								3			3		
		F																						
PROSTITUTION	16	М																						
		F																						
PROSTITUTION	16a	М																						
l e			_	_	_	_	_	_	_															

											18 Ye	ears of	age a	and ov	er									
01 4001510 4510110 05					<u> </u>				<u> </u>		GE	Los	۱ ۵	L 45		l	مما	05				RACE		
CLASSIFICATIONS OF OFFENSES	UCR	SE X	18	19	20	21	22	23	24	25 29	30 34	35 39	40 44	45 49	50 54	55 59	60 64	65 OV	тот	WHT	BLK	IND	ASN	PAC
ASSISTING OR PROMOTING	4.01																							
PROSTITUTION	16b	M																						
PURCHASING		F																						
PROSTITUTION	16c	M																						
SEX OFFENSES		F																						
SEX OFFENSES	17	M																						
DRUG/SALE/MAN		F																						
DRUG/SALE/MAN	180	M																						
NARCOTICS		F																						
NARCOTICS	180a																							
MARIJUANA		F																						
WARIJOANA	180b																							
SYNTHETIC NARC		F																						
STIVINETIC NARC	180c																							
OTHER/NON-NARC		F																						
OTHER/NON-NARC	180d																							
DRUG/ROSSESSION		F																						
DRUG/POSSESSION	185	M								1									1			1		
NAROOTIOS		F																						
NARCOTICS	185e																							
MARIJUANA		F																						
WARIJOANA	185f	M																						
SYNTHETIC NARC		F																						
STATILLIC NAKO	185g																							
OTHER/NON-NARC		F																						
OTTENNON-NARO	185h									1									1			1		
GAMBLING		F																						
OAMBEING	19	M																						
BOOKMAKING	l	F																						
DOCKWA WARVO	19a	M																						
NUMBERS	1	F																						
HOMBERO	19b	M																						
OTHER GAMBLING	40	F																						
O THE CAMPENSO	19c	M																						
FAMILY/CHILD		F																						
, , wile 1/Of fileD	20	M																						
		F							I	I			l											

										Δ	GE	aro or										RACE		
CLASSIFICATIONS OF OFFENSES	UCR	SE X	18	19	20	21	22	23	24	25 29	30 34	35 39	40 44	45 49	50 54	55 59	60 64	65 OV	тот	WHT	BLK	IND	ASN	PAC
DRIVING INFLUENCE	21	М			1	2	1	4	1	6	10	5	7	4	2	3	2		48			65		
	-1	F	1	1	1	1	1	-	1	2	6	3	,	7		J			17			00		
LIQUOR LAWS	22	М	'	'		-	'		'	2	0	3							17					
	22	F																						
DRUNKENNESS	23	М																						
	20	F																						
DISORDERLY CONDUCT	24	М	1	1	2	1	1	5	1	9	12	4	4	3	4	3			51	13		75		
		F	3	2	1		2	1	2	9	11	3	3						37	.0		. 6		
VAGRANCY	25	М	Ū	_			_		_	Ü		Ü	0						O.					
		F																						
ALL OTHER	26	М	1		1	5	3	4	7	20	23	18	16	9	3	15		2	127	2	1	203		
		F	1	1	2	2		4	4	19	28	11	4		3				79					
SUSPICION	27	М																						
		F																						
HUMAN TRAFFICKING/COMMERCI AL SEX ACTS	30	М																						
		F																						
HUMAN TRAFFICKING/INVOLUNTA RY SERVITUDE	31	M																						
		F																						
TOTAL BY SEX		М	5	4	7	12	17	16	21	85	93	52	46	28	16	25	4	2	433	18	2	626	1	1
		F	6	7	6	4	10	8	15	41	64	28	15		6	3	2		215					
GRAND TOTAL			11	11	13	16	27	24	36	126	157	80	61	28	22	28	6	2	648	18	2	626	1	1

					AC	3E						RACE		
CLASSIFICATIONS OF OFFENSES	UCR	SEX	Under 10	10-12	13-14	15	16	17	тот	WHT	BLK	IND	ASN	PAC
MURDER/NONNEG MANSLAUGHTER	01A	М												
		F												
MANSLAUGHTER BY NEGLIGENCE	01B	М												
		F												
RAPE	02	М												
		F												
ROBBERY	03	М												
		F												
AGGRAVATED ASSAULT	04	М												
		F												
BURGLARY	05	М												
		F												
LARCENY	06	М												
		F												
MOTOR VEHICLE THEFT	07	М			2				2			2		
		F												
OTHER ASSAULTS	08	М					2	3	5			7		
		F						2	2					
ARSON	09	М												
		F												
FORGERY	10	М												
		F												
FRAUD	11	M												
		F												
EMBEZZLEMENT	12	M												
		F												
STOLEN PROPERTY	13	M												
		F												
VANDALISM	14	М			1				1			2		
WE LOOK		F						1	1					
WEAPONS	15	М												
PROCEITIATION	4.0	F												
PROSTITUTION	16	М												
PROCEITIATION	40	F												
PROSTITUTION	16a	M												
		F	<u> </u>			<u> </u>								

	under	io real	rs of age	,										
					AC	GE						RACE		
CLASSIFICATIONS OF OFFENSES	UCR	SEX	Under 10	10-12	13-14	15	16	17	тот	WHT	BLK	IND	ASN	PAC
ASSISTING OR PROMOTING PROSTITUTION	16b	М												
		F												
PURCHASING PROSTITUTION	16c	М												
		F												
SEX OFFENSES	17	М												
		F												
DRUG/SALE/MAN	180	М												
		F												
NARCOTICS	180a	M												
TWINGS TIES	1000	F												
MARIJUANA	180b	M												
WANIJOANA	1000	F												
CVALTUETIC MADO	1000													
SYNTHETIC NARC	180c	M												
OT/170 MOV/MAP	1001	F												
OTHER/NON-NARC	180d	M												
		F												
DRUG/POSSESSION	185	M												
		F												
NARCOTICS	185e	M												
		F												
MARIJUANA	185f	M												
	-	F												
SYNTHETIC NARC	185g	М												
		F												
OTHER/NON-NARC	185h	М												
		F												
GAMBLING	19	М												
		F												
BOOKMAKING	19a	М												
		F												
NUMBERS	19b	М												
		F												
OTHER GAMBLING	19c	М												
		F												
FAMILY/CHILD	20	М												
		F												

					AC	βE						RACE		
CLASSIFICATIONS OF OFFENSES	UCR	SEX	Under 10	10-12	13-14	15	16	17	тот	WHT	BLK	IND	ASN	PAC
DRIVING INFLUENCE	21	М												
		F												
LIQUOR LAWS	22	М												
		F												
DRUNKENNESS	23	М												
		F												
DISORDERLY CONDUCT	24	М												
		F												
VAGRANCY	25	М												
		F												
ALL OTHER	26	М												
		F												
SUSPICION	27	М												
		F												
CURFEW	28	М												
		F												
RUN-AWAYS	29	М												
		F												
HUMAN TRAFFICKING/COMMERCIAL SEX ACTS	30	М												
		F												
HUMAN TRAFFICKING/INVOLUNTARY SERVITUDE	31	М												
		F												
TOTAL BY SEX		М			3		2	3	8			11		
		F						3	3					
GRAND TOTAL					3		2	6	11			11		

MONTHLY RETURN OF ARSON OFFENSES KNOWN TO LAW ENFORCEMENT

1	2	3	4	5	6	7	8
PROPERTY CLASSIFICATION	Offenses Reported or Known to Police (Include Unfounded and attempts)	Unfounded, i.e. False or Baseless Complaints	Number of Actual Offenses (Column 2 Minus Column 3) (Include Attempts)	Total Offenses Cleared by Arrest or Exceptional Means (Include Column 6)	Number of Clearances Involving Only Persons Under 18 Years of Age	Offenses Where Structures Uninhabited, Abandoned, or not Normally in Use	Estimated Value of Property Damage
STRUCTURAL							
A. Single Occupancy Residential: Houses, Townhouses, Duplexes, etc.							
B. Other Residential: Apartments, Tenements, Flats, Hotels, Motels, Inns, Dormitories, Boarding Houses, etc.							
C. Storage: Barns, Garages, Warehouses, etc.							
D. Industrial/Manufacturing:							
E. Other Commercial: Stores, Restaurants, Offices, etc.							
F. Community/Public: Churches, Jails, Schools, Colleges, Hosptials, etc.							
G. All Other Structure: Out Buildings, Monuments, Buildings Under Constructions, etc.	1		1			1	
TOTAL STRUCTURAL	1		1			1	
MOBILE							
H. Motor Vehicles: Automoblies, Trucks, Buses, Motorcycles, etc. UCR Definition							
I. Other Mobile Property: Trailers, Recreational Vehicles, Airplanes, Boats, etc.							
TOTAL MOBILE							
OTHER							
J. TOTAL OTHER Crops, Timber, Fences, Signs, etc.	3		3				\$100
TOTAL OTHER	3		3				\$100
GRAND TOTAL	4		4			1	\$100

RETURN A - MONTHLY RETURN OF OFFENSES KNOWN TO POLICE

(1)	(2)	(3)	(4)	(5)	(6)
Classification of Offense	Offenses Reported	Unfounded Offenses	Actual Offenses	Offenses Cleared	Juveniles Only
CRIMINAL HOMICIDE					
MURDER/NONNEG MANSLAUGHTER					
MANSLAUGHTER BY NEGLIGENCE					
TOTAL					
RAPE					
RAPE					
ATTEMPTS TO COMMIT RAPE					
TOTAL					
ROBBERY					
FIREARM					
KNIFE/CUTTING INSTRUMENT					
OTHER DANGEROUS WEAPON					
STRONG-ARM (HANDS, FISTS)					
TOTAL					
ASSAULT					
FIREARM					
KNIFE OR CUTTING INSTRUMENT					
OTHER DANGEROUS WEAPON					
HANDS, FIST, FEET, AGGRAVATED					
OTHER ASSAULTS - SIMPLE	21	3	18	12	
TOTAL	21	3	18	12	
BURGLARY					
FORCIBLE ENTRY	4	2	2	1	
UNLAWFUL ENTRY - NO FORCE					
ATTEMPTED FORCIBLE ENTRY					
TOTAL	4	2	2	1	
LARCENY-THEFT					
THEFT (EX MOTOR VEHICLE)	3	1	2		
TOTAL	3	1	2		
MOTOR VEHICLE THEFT					
AUTOS	5		5	1	
TRUCKS AND BUSES					
OTHER VEHICLES					
TOTAL	5		5	1	
GRAND TOTAL	33	6	27	14	

PROPERTY STOLEN BY CLASSIFICATION

CLASSIFICATION OF OFFENSES	NUMBER ACTUAL OFFENSES	VALUE OF PROPERTY STOLEN
MURDER/NONNEG MANSLAUGHTER		
RAPE		
ROBBERY		
HIGHWAY (STREET, ALLEYS, ETC.)		
COMMERCIAL HOUSE		
GAS OR SERVICE STATION		
CONVENIENCE STORE		
RESIDENCE		
BANK		
MISCELLANEOUS		
TOTAL ROBBERY		
BURGLARY		
RESIDENCE (DWELLING)		
NIGHT (6PM-6AM)		
DAY (6AM-6PM)		
UNKNOWN		
NON-RESIDENCE (STORE ETC.)		
NIGHT (6PM-6AM)		
DAY (6AM-6PM)	2	\$ 246
UNKNOWN		
TOTAL BURGLARY	2	\$ 246
LARCENY-THEFT		
\$200 AND OVER	1	\$ 10,000
\$50 TO \$200	1	\$ 53
UNDER \$50		
TOTAL	2	\$ 10,053
6X. NATURE OF LARCENIES UNDER ITEM 6		
POCKET-PICKING		
PURSE-SNATCHING		
SHOPLIFTING		
FROM MOTOR VEHICLE		
MOTOR VEHICLE PARTS & ACCESSORIES		
BICYCLES		
FROM BUILDING(EX C&H)		
FROM COIN-OP MACHINES		
ALL OTHER	2	\$ 10,053
TOTAL LARCENY	2	\$ 10,053
MOTOR VEHICLE THEFT	5	\$ 13,000
STOLEN & RECOVERED LOCALLY	5	\$ 10,000
STOLEN LOCALLY & RECOVERED OTHER		
TOTAL STOLEN OTHER & RECOVERED LOCAL	5	\$ 10,000
STOLEN IN OTHER JURIS & RECOVERED LOCALLY		
TOTAL MOTOR VEHICLE THEFT	5	\$ 13,000
GRAND TOTAL	9	\$ 23,299

PROPERTY BY TYPE AND VALUE

Type of Property	Monetary Value of Property	Stolen in Your Jurisdiction
(1)	STOLEN (2)	RECOVERED (3)
CURRENCY, NOTES, ETC.		
JEWELRY & PRECIOUS METALS		
CLOTHING AND FURS		
LOCALLY STOLEN MOTOR VEHICLE	\$ 13,000	\$ 15,500
OFFICE EQUIPMENT		
TV, RADIOS, CAMERAS, ETC.	\$ 10,000	\$ 10,000
FIREARMS		\$ 700
HOUSEHOLD GOODS		
CONSUMABLE GOODS		
LIVESTOCK		
MISCELLANEOUS	\$ 299	\$ 7,339
GRAND TOTAL	\$ 23,299	\$ 33,539

MANSALAGHTER BY OB M F OB M F OB M F OB M F OB M OB OB F OB M OB OB OB OB OB OB OB OB												18 Ye	ears of	age a	and ov	er									
MERCINOPINOSE MANSILLUSTRESS MANSILLUST	CLASSIFICATIONS OF		er.										25	40	45	FC	<i>EE</i>	ee.	C.E.				RACE		
MANSALAGHTER O' 1A	OFFENSES	UCR	X	18	19	20	21	22	23	24	25 29		35 39		45 49	50 54		60 64		тот	WHT	BLK	IND	ASN	PAC
MARISAUGHER BY NEGLIGENCE 019 M RAPE 02 M N F N N N N N N N N N N N	MURDER/NONNEG MANSLAUGHTER	01A	М																						
NEGLIGENCE OF F			F																						
ROBBERY O3 M	MANSLAUGHTER BY NEGLIGENCE	01B	М																						
ROBBERY OD F OD M M OD M OD M M OD M OD M M OD M			F																						
ROBBERY 03 M	RAPE	02	М																						
AGGRAVATED ASSAULT 04 M			F																						
AGGRAVATED ASSAULT 04 M	ROBBERY	03	М																						
BURGLARY 05			F																						
BURGLARY 05	AGGRAVATED ASSAULT	04	М																						
LARCENY			F																						
LARGENY 66	BURGLARY	05	М											1						1		1			
MOTOR VEHICLE THEFT O7			F																						
MOTOR VEHICLE THEFT O7 M R R N R N N N N N N N N N	LARCENY	06	М																						
OTHER ASSAULTS 08			F																						
OTHER ASSAULTS 08	MOTOR VEHICLE THEFT	07	М											1						1	1				
ARSON 09 M 1 1 1 1 1 1 4 1 1 4 1 1 1 1 1 1 1 1 1			F																						
ARSON 09 M	OTHER ASSAULTS	08	М			1			1	1		2	1	1				1		8	3	3	5	1	
FORGERY 10 M F			F	1							1		1					1		4					
FORGERY 10	ARSON	09	М																						
FRAUD 11			F																						
FRAUD 11	FORGERY	10	М																						
F			F																						
EMBEZZLEMENT 12 M Image: square s	FRAUD	11	М																						
F 13 M 1 1 1 1 1 1 1 1 1			F																						
STOLEN PROPERTY 13 M I	EMBEZZLEMENT	12	М																						
VANDALISM			F																						
VANDALISM 14 M Image: Month of the content of the co	STOLEN PROPERTY	13	М									1								1			1		
WEAPONS			F																						
WEAPONS 15 M 1<	VANDALISM	14	М																						
PROSTITUTION 16 M Image: square of the content of th			F																						
PROSTITUTION 16 M F IIIIIIIIIIIIIIIIIIIIIIIIIIIIIIIIIIII	WEAPONS	15	М	1																1			1		
PROSTITUTION 16a M			F																						
F Image: Control of the co	PROSTITUTION	16	М																						
PROSTITUTION 16a M																									
	PROSTITUTION	16a																							
			F																						

									NOL,		18 Ye	ears of	age a	and ov	er									
										A	\GE											RACE		
CLASSIFICATIONS OF OFFENSES	UCR	SE X	18	19	20	21	22	23	24	25 29	30 34	35 39	40 44	45 49	50 54	55 59	60 64	65 OV	тот	WHT	BLK	IND	ASN	PAC
ASSISTING OR PROMOTING PROSTITUTION	16b	М																						
		F																						
PURCHASING PROSTITUTION	16c	М																						
ROSMONON	100	F																						
SEX OFFENSES	17	М																						
	''	F																						
DRUG/SALE/MAN	180	М									1								1			1		
	100	F									'								'			'		
NARCOTICS	180a										1								1			1		
	1000	F									'								'					
MARIJUANA	180b																							
	1000	F																						
SYNTHETIC NARC	180c																							
	1000	F																						
OTHER/NON-NARC	180d																							
	1.000	F																						
DRUG/POSSESSION	185	М																						
		F																						
NARCOTICS	185e																							
		F																						
MARIJUANA	185f	М																						
		F																						
SYNTHETIC NARC	185g																							
		F																						
OTHER/NON-NARC	185h																							
		F																						
GAMBLING	19	М																						
		F																						
BOOKMAKING	19a	М																						
		F																						
NUMBERS	19b	М																						
		F																						
OTHER GAMBLING	19c	М																						
		F																						
FAMILY/CHILD	20	М																						
		F																						
				•																				

			To rout or ago and oron																					
										Δ	GE											RACE		
CLASSIFICATIONS OF OFFENSES	UCR	SE X	18	19	20	21	22	23	24	25 29	30 34	35 39	40 44	45 49	50 54	55 59	60 64	65 OV	тот	WHT	BLK	IND	ASN	PAC
DRIVING INFLUENCE	21	М								1	1	3		1	1				7	6		2		
		F														1			1					
LIQUOR LAWS	22	М																						
		F																						
DRUNKENNESS	23	М																						
		F																						
DISORDERLY CONDUCT	24	М				1						1			1				3		1	5		
		F								1		2							3					
VAGRANCY	25	М																						
		F																						
ALL OTHER	26	М									1	1							2		1	1		
		F																						
SUSPICION	27	М																						
		F																						
HUMAN TRAFFICKING/COMMERCI																								
AL SEX ACTS	30	М																						
HUMAN		F																						
TRAFFICKING/INVOLUNTA RY SERVITUDE	31	М																						
		F																						
TOTAL BY SEX		М	1		1	1		1	1	1	6	6	3	1	2		1		25	10	6	16	1	
		F	1							2		3				1	1		8					
GRAND TOTAL			2		1	1		1	1	3	6	9	3	1	2	1	2		33	10	6	16	1	

RETURN A - MONTHLY RETURN OF OFFENSES KNOWN TO POLICE

(1)	(2)	(3)	(4)	(5)	(6)
Classification of Offense	Offenses Reported	Unfounded Offenses	Actual Offenses	Offenses Cleared	Juveniles Only
CRIMINAL HOMICIDE	•				
MURDER/NONNEG MANSLAUGHTER					
MANSLAUGHTER BY NEGLIGENCE					
TOTAL					
RAPE					
RAPE					
ATTEMPTS TO COMMIT RAPE					
TOTAL					
ROBBERY					
FIREARM		+			
KNIFE/CUTTING INSTRUMENT					+
OTHER DANGEROUS WEAPON		†			
STRONG-ARM (HANDS, FISTS)					
TOTAL					
ASSAULT					
FIREARM	1	1	1	1	+
KNIFE OR CUTTING INSTRUMENT	2		2	2	
OTHER DANGEROUS WEAPON	1		1	1	
HANDS, FIST, FEET, AGGRAVATED	2		2	2	
OTHER ASSAULTS - SIMPLE	12		12	9	
TOTAL	18		18	15	
BURGLARY		<u> </u>		-	
FORCIBLE ENTRY	1	+	1	1	
UNLAWFUL ENTRY - NO FORCE	2	+	2	1	
ATTEMPTED FORCIBLE ENTRY		+			1
TOTAL	3	+	3	2	
LARCENY-THEFT					+
THEFT (EV MOTOR VEHICLE)	10	1	9		
THEFT (EX MOTOR VEHICLE) TOTAL					1
MOTOR VEHICLE THEFT	10	1	9		+
		_			
AUTOS		_			
TRUCKS AND BUSES		_			
OTHER VEHICLES		_			
TOTAL					
GRAND TOTAL	31	1	30	17	

PROPERTY STOLEN BY CLASSIFICATION

CLASSIFICATION OF OFFENSES	NUMBER ACTUAL OFFENSES	VALUE OF PROPERTY STOLEN
MURDER/NONNEG MANSLAUGHTER		
RAPE		
ROBBERY		
HIGHWAY (STREET, ALLEYS, ETC.)		
COMMERCIAL HOUSE		
GAS OR SERVICE STATION		
CONVENIENCE STORE		
RESIDENCE		
BANK		
MISCELLANEOUS		
TOTAL ROBBERY		
BURGLARY		
RESIDENCE (DWELLING)		
NIGHT (6PM-6AM)		
DAY (6AM-6PM)	3	\$ 9,125
UNKNOWN		, ,
NON-RESIDENCE (STORE ETC.)		
NIGHT (6PM-6AM)		
DAY (6AM-6PM)		
UNKNOWN		
TOTAL BURGLARY	3	\$ 9,125
LARCENY-THEFT		, ,
\$200 AND OVER	3	\$ 5,950
\$50 TO \$200	2	\$ 255
UNDER \$50	4	\$ 10
TOTAL	9	\$ 6,215
6X. NATURE OF LARCENIES UNDER ITEM 6		, ,
POCKET-PICKING		
PURSE-SNATCHING		
SHOPLIFTING		
FROM MOTOR VEHICLE	3	\$ 525
MOTOR VEHICLE PARTS & ACCESSORIES		
BICYCLES	2	
FROM BUILDING(EX C&H)		
FROM COIN-OP MACHINES		
ALL OTHER	4	\$ 5,690
TOTAL LARCENY	9	\$ 6,215
MOTOR VEHICLE THEFT		\$ 5,210
STOLEN & RECOVERED LOCALLY		
STOLEN LOCALLY & RECOVERED OTHER		
TOTAL STOLEN OTHER & RECOVERED LOCAL		
STOLEN IN OTHER JURIS & RECOVERED LOCALLY		
TOTAL MOTOR VEHICLE THEFT		
GRAND TOTAL	12	\$ 15,340
GRAND TOTAL	12	\$ 15,540

PROPERTY BY TYPE AND VALUE

Type of Property	Monetary Value of Property	Stolen in Your Jurisdiction
(1)	STOLEN (2)	RECOVERED (3)
CURRENCY, NOTES, ETC.	\$ 4,575	
JEWELRY & PRECIOUS METALS		
CLOTHING AND FURS	\$ 150	
LOCALLY STOLEN MOTOR VEHICLE		
OFFICE EQUIPMENT		
TV, RADIOS, CAMERAS, ETC.		
FIREARMS		
HOUSEHOLD GOODS		
CONSUMABLE GOODS	\$ 10	
LIVESTOCK		
MISCELLANEOUS	\$ 10,605	\$ 3,150
GRAND TOTAL	\$ 15,340	\$ 3,150

AND STATE OF THE PROPERTY 10												18 Ye	ears of	age a	and ov	er									
MEANSHAMENT NOT THE STATE OF TH	CI ASSIFICATIONS OF		c-										l or	140	4-	E 0	l ee	60	65				RACE		
MANSALUFIER OF A F	OFFENSES	UCR	X	18	19	20	21	22	23	24	25 29		35 39		45 49	50 54		60 64		тот	WHT	BLK	IND	ASN	PAC
MANSALLIFIER BY COLLIERNOCE 7	MURDER/NONNEG MANSLAUGHTER	01A	М																						
RECLIGENCE OIB M F ORDINGTON			F																						
ROBBERY O3 M	MANSLAUGHTER BY NEGLIGENCE	01B	М																						
ROBBERY 03 M F			F																						
ACBRERY O3 M	RAPE	02	М																						
AGGRAVATED ASSAULT OF F			F																						
AGGRAVATED ASSAULT O4 M F F O5 M F F O6 M F F O7 M O7 M F O7 M O7 M F O7 M F	ROBBERY	03	М																						
BURGLARY OF MOTOR VEHICLE THEFT OF MOTOR VEHICLE THE			F																						
PARCENY OF THE PROPERTY OF THE PROPERT	AGGRAVATED ASSAULT	04	М								2	1	2	1	1					7	5	1	3		
ARCENY 06 M F N F N N N F N N N N N N N N N N N			F									1		1						2					
ARCENY 06	BURGLARY	05	М								1				1					2	2				
MOTOR VEHICLE THEFT OF MOTOR VEHICLE OF MOTOR VEHICLE THEFT OF MOTOR VEHICLE OF MOTOR VEHICL			F																						
MOTOR VEHICLE THEFT OF M FE	LARCENY	06	М																						
PROSTITUTION RESON REPORTED TO THER ASSAULTS REPORTED TO THE ASSAULTS REPORT TO THE ASSAULTS REPORTED TO THE ASSAULTS REPORTED TO THE ASSAULTS REPORTED TO THE ASSAULTS REPORTED TO THE ASSAULTS REPORT TO THE ASSAULTS REPORTED TO THE ASSAULTS REPORTED TO THE ASSAULTS REPORTED TO THE ASSAULTS REPORTED TO THE ASSAULTS REPORT TO THE ASSAULTS REPORTED TO THE ASSAULTS REPORTED TO THE ASSAULTS REPORTED TO THE ASSAULTS REPORTED TO THE ASSAULTS REPORT TO THE ASSAULTS REPORTED TO THE ASSAULTS REPORT TO THE ASSAUL			F																						
OTHER ASSAULTS 08	MOTOR VEHICLE THEFT	07	М																						
F 1 1 1 1 1 1 2 1 1 1 1 1 1 1 1 1 1 1 1			F																						
ARSON 09 M F	OTHER ASSAULTS	08	М				2		1			2	1							6	5	1	2		
FORGERY 10 M F			F		1						1									2					
FORGERY 10 M F S S S S S S S S S S S S S S S S S S	ARSON	09	М																						
FRAUD 11			F																						
FRAUD 11 M F	FORGERY	10	М																						
F			F																						
EMBEZZLEMENT 12 M	FRAUD	11	М																						
12			F																						
STOLEN PROPERTY	EMBEZZLEMENT	12	М																						
Name			F																						
VANDALISM 14 M F Image: Market of the content of t	STOLEN PROPERTY	13	М																						
NEAPONS			F																						
WEAPONS 15 M F Image: Market of the content of the	VANDALISM	14	М																						
PROSTITUTION 16a M			F																						
PROSTITUTION 16 M F IIIIIIIIIIIIIIIIIIIIIIIIIIIIIIIIIIII	WEAPONS	15	М																						
PROSTITUTION 16a M			F																						
PROSTITUTION 16a M I I I I I I I I I I I I I I I I I I	PROSTITUTION	16	М																						
			F																						
	PROSTITUTION	16a	М																						
			F																						

											18 Ye	ears of	age a	and ov	er									
01 4001510 4510 110 05		0.5			<u> </u>						GE	Los	۱ ۵	L 45		l	مما	05				RACE		
CLASSIFICATIONS OF OFFENSES	UCR	SE X	18	19	20	21	22	23	24	25 29	30 34	35 39	40 44	45 49	50 54	55 59	60 64	65 OV	тот	WHT	BLK	IND	ASN	PAC
ASSISTING OR PROMOTING																								
PROSTITUTION	16b	M																						
PURCHASING		F																						
PROSTITUTION	16c	М																						
OFY OFFINISE		F																						
SEX OFFENSES	17	М																						
DD110/041 F/8444		F																						
DRUG/SALE/MAN	180	М																						
		F																						
NARCOTICS	180a	М																						
		F																						
MARIJUANA	180b	М																						
		F																						
SYNTHETIC NARC	180c	М																						
		F																						
OTHER/NON-NARC	180d	М																						
		F																						
DRUG/POSSESSION	185	М																						
		F																						
NARCOTICS	185e	М																						
		F																						
MARIJUANA	185f	М																						
		F																						
SYNTHETIC NARC	185g	М																						
		F																						
OTHER/NON-NARC	185h	М																						
		F																						
GAMBLING	19	М																						
		F																						
BOOKMAKING	19a	М																						
		F																						
NUMBERS	19b	М																						
		F																						
OTHER GAMBLING	19c	М																						
		F																						
FAMILY/CHILD	20	М																						
		F																						

											10 10	a15 01	ago a	ina ov	0.									
										Α	GE											RACE		
CLASSIFICATIONS OF OFFENSES	UCR	SE X	18	19	20	21	22	23	24	25 29	30 34	35 39	40 44	45 49	50 54	55 59	60 64	65 OV	тот	WHT	BLK	IND	ASN	PAC
DRIVING INFLUENCE	21	М								2				3	2	3			10	8		5		
		F								3									3					
LIQUOR LAWS	22	М		1															1	1				
		F																						
DRUNKENNESS	23	М								4			3				1		8	8	1			
		F						1											1					
DISORDERLY CONDUCT	24	М												2		1			3	5	1			
		F		1										2					3	ŭ	·			
VAGRANCY	25	М												_					Ü					
	20	F																						
ALL OTHER	26	М				4				1	5	3	2						15	12		5		
	20	F				4				2	5	3							2	12		5		
SUSPICION	07									2									2					
	27	M																						
HUMAN		F																						
TRAFFICKING/COMMERCI AL SEX ACTS	30	М																						
		F																						
HUMAN TRAFFICKING/INVOLUNTA RY SERVITUDE	31	M																						
		F																						
TOTAL BY SEX		М		1		6		1		10	8	6	6	7	2	4	1		52	46	4	15		
		F		2				1		6	1		1	2					13					
GRAND TOTAL				3		6		2		16	9	6	7	9	2	4	1		65	46	4	15		

RETURN A - MONTHLY RETURN OF OFFENSES KNOWN TO POLICE

(1)	(2)	(3)	(4)	(5)	(6)
Classification of Offense	Offenses Reported	Unfounded Offenses	Actual Offenses	Offenses Cleared	Juveniles Only
CRIMINAL HOMICIDE					
MURDER/NONNEG MANSLAUGHTER					
MANSLAUGHTER BY NEGLIGENCE					
TOTAL					
RAPE					
RAPE	1		1		
ATTEMPTS TO COMMIT RAPE					
TOTAL	1		1		
ROBBERY					
FIREARM					
KNIFE/CUTTING INSTRUMENT					
OTHER DANGEROUS WEAPON					
STRONG-ARM (HANDS, FISTS)					
TOTAL					
ASSAULT					
FIREARM	1		1		
KNIFE OR CUTTING INSTRUMENT	3		3	1	
OTHER DANGEROUS WEAPON					
HANDS, FIST, FEET, AGGRAVATED	3		3	1	
OTHER ASSAULTS - SIMPLE	41		41	14	
TOTAL	48		48	16	
BURGLARY					
FORCIBLE ENTRY	5		5	2	
UNLAWFUL ENTRY - NO FORCE					
ATTEMPTED FORCIBLE ENTRY					
TOTAL	5		5	2	
LARCENY-THEFT					
THEFT (EX MOTOR VEHICLE)	19		19	4	
TOTAL	19		19	4	
MOTOR VEHICLE THEFT					
AUTOS	1		1		
TRUCKS AND BUSES					
OTHER VEHICLES					
TOTAL	1		1		
GRAND TOTAL	74		74	22	

PROPERTY STOLEN BY CLASSIFICATION

MURDER/NONNEG MANSLAUGHTER RAPE ROBBERY HIGHWAY (STREET, ALLEYS, ETC.) COMMERCIAL HOUSE GAS OR SERVICE STATION CONVENIENCE STORE	1	
ROBBERY HIGHWAY (STREET, ALLEYS, ETC.) COMMERCIAL HOUSE GAS OR SERVICE STATION	1	
HIGHWAY (STREET, ALLEYS, ETC.) COMMERCIAL HOUSE GAS OR SERVICE STATION		
COMMERCIAL HOUSE GAS OR SERVICE STATION		
GAS OR SERVICE STATION		
CONVENIENCE STORE		
00		
RESIDENCE		1
BANK	+	
MISCELLANEOUS		
TOTAL ROBBERY	,	
BURGLARY		
RESIDENCE (DWELLING)		
NIGHT (6PM-6AM)		
DAY (6AM-6PM)	2	\$ 1,700
UNKNOWN	1	, ,
NON-RESIDENCE (STORE ETC.)		
NIGHT (6PM-6AM)		
DAY (6AM-6PM)	1	
UNKNOWN	1	
TOTAL BURGLARY	, 5	\$ 1,700
LARCENY-THEFT		, , , , , ,
\$200 AND OVER	13	\$ 8,833
\$50 TO \$200	1	\$ 196
UNDER \$50	5	· ·
TOTAL		\$ 9,044
6X. NATURE OF LARCENIES UNDER ITEM 6		, , , ,
POCKET-PICKING	1	\$ 700
PURSE-SNATCHING		
SHOPLIFTING		
FROM MOTOR VEHICLE	2	\$ 200
MOTOR VEHICLE PARTS & ACCESSORIES		
BICYCLES		
FROM BUILDING(EX C&H)	5	\$ 4,500
FROM COIN-OP MACHINES		, ,
ALL OTHER	11	\$ 3,644
TOTAL LARCENY		
MOTOR VEHICLE THEFT	1	
STOLEN & RECOVERED LOCALLY		
STOLEN LOCALLY & RECOVERED OTHER		
TOTAL STOLEN OTHER & RECOVERED LOCAL		
STOLEN IN OTHER JURIS & RECOVERED LOCALLY		
TOTAL MOTOR VEHICLE THEFT	1	
GRAND TOTAL	26	\$ 10,744

PROPERTY BY TYPE AND VALUE

Type of Property	Monetary Value of Property	Stolen in Your Jurisdiction
(1)	STOLEN (2)	RECOVERED (3)
CURRENCY, NOTES, ETC.		
JEWELRY & PRECIOUS METALS		
CLOTHING AND FURS		
LOCALLY STOLEN MOTOR VEHICLE	\$ 1,750	
OFFICE EQUIPMENT		
TV, RADIOS, CAMERAS, ETC.	\$ 800	
FIREARMS		
HOUSEHOLD GOODS		
CONSUMABLE GOODS		
LIVESTOCK		
MISCELLANEOUS	\$ 8,194	
GRAND TOTAL	\$ 10,744	

											18 Ye	ears of	age a	and ov	er									
							1	1			GE		<u> </u>									RACE		
CLASSIFICATIONS OF OFFENSES	UCR	SE X	18	19	20	21	22	23	24	25 29	30 34	35 39	40 44	45 49	50 54	55 59	60 64	65 OV	тот	WHT	BLK	IND	ASN	PAC
MURDER/NONNEG MANSLAUGHTER	01A	М																						
		F																						
MANSLAUGHTER BY NEGLIGENCE	01B	М																						
		F																						
RAPE	02	М																						
		F																						
ROBBERY	03	М																						
		F																						
AGGRAVATED ASSAULT	04	М							1			1							2	1		2		
		F												1					1					
BURGLARY	05	М																						
		F																						
LARCENY	06	М		1															1			4		
		F							1				2						3					
MOTOR VEHICLE THEFT	07	М																		1				
		F									1								1					
OTHER ASSAULTS	08	М								1	3	2	7	4	1				18	15	1	9		
		F					1			1	5								7					
ARSON	09	М																						
		F																						
FORGERY	10	М		1															1			2		
		F							1										1					
FRAUD	11	М																						
		F																						
EMBEZZLEMENT	12	М																						
		F																						
STOLEN PROPERTY	13	М																						
		F																						
VANDALISM	14	М	1								1				1				3	1	1	2		
		F									1								1					
WEAPONS	15	М								1			1	2					4	4				
		F																						
PROOSTITUTION AND COMMERCIALIZED VICE	16	М																						
		F							L	L														
PROSTITUTION	16a	М																						
		F	L		L	L	L	L	L	L	L	L	L	L		L								

											18 Ye	ears of	age a	and ov	er									
01 4001510 4510110 05					<u> </u>				<u> </u>		GE	Los	۱ ۵	L 45		l	مما	05				RACE		
CLASSIFICATIONS OF OFFENSES	UCR	SE X	18	19	20	21	22	23	24	25 29	30 34	35 39	40 44	45 49	50 54	55 59	60 64	65 OV	тот	WHT	BLK	IND	ASN	PAC
ASSISTING OR PROMOTING																								
PROSTITUTION	16b	M																						
PURCHASING		F																						
PROSTITUTION	16c	M																						
SEX OFFENSES		F																						
SEX OFFENSES	17	M																						
DRUG/SALE/MAN		F																						
DRUG/SALE/MAN	180	M																						
NARCOTICS		F																						
NARCOTICS	180a																							
MARIJUANA		F																						
WARIJUANA	180b																							
SYNTHETIC NARC		F																						
STIVINETIC NARC	180c																							
OTHER/NON-NARC		F																						
OTHER/NON-NARC	180d																							
DRUG/ROSSESSION		F																						
DRUG/POSSESSION	185	M							2										2	1		1		
NAROOTIOS		F																						
NARCOTICS	185e																							
MARIJUANA		F																						
WARIJOANA	185f	M																						
SYNTHETIC NARC		F																						
STATILLIC NAKO	185g								1										1			1		
OTHER/NON-NARC		F																						
OTTENNON-NARO	185h								1										1	1				
GAMBLING		F																						
OAMBEING	19	M																						
BOOKMAKING	1.0	F																						
DOCKWIN WARRO	19a	M																						
NUMBERS	1	F																						
HOMBERO	19b	M																						
OTHER GAMBLING	40	F																						
O THE CAMPENSO	19c	M																						
FAMILY/CHILD		F																						
, , wile 1/Of fileD	20	M																						
		F																					2	

											10 10	a15 01	ago a	ina ov	0.									
										Δ	GE											RACE		
CLASSIFICATIONS OF OFFENSES	UCR	SE X	18	19	20	21	22	23	24	25 29	30 34	35 39	40 44	45 49	50 54	55 59	60 64	65 OV	тот	WHT	BLK	IND	ASN	PAC
DRIVING INFLUENCE	21	М				1	1		1	3	3			4		2		2	17	18		7		
		F				1	1	1	1	3			1						8					
LIQUOR LAWS	22	М																						
		F																						
DRUNKENNESS	23	М																						
		F																						
DISORDERLY CONDUCT	24	М								1	2								3	2		1		
		F																						
VAGRANCY	25	М																						
		F																						
ALL OTHER	26	М		2		2	1	1	3	12	3		19	6	1	2		1	53	49	2	20		
		F					1		3	3	8		1		1	1			18					
SUSPICION	27	М																						
		F																						
HUMAN TRAFFICKING/COMMERCI AL SEX ACTS	30	M																						
AL SEX ACTO	30	F																						
HUMAN		1																						
TRAFFICKING/INVOLUNTA RY SERVITUDE	31	М																						
		F																						
TOTAL BY SEX		М	1	4		3	2	1	7	18	12	3	27	16	3	4		3	104	92	4	48		
		F				1	3	1	6	7	15		4	1	1	1			40					
GRAND TOTAL			1	4		4	5	2	13	25	27	3	31	17	4	5		3	144	92	4	48		

RETURN A - MONTHLY RETURN OF OFFENSES KNOWN TO POLICE

(1)	(2)	(3)	(4)	(5)	(6)
Classification of Offense	Offenses Reported	Unfounded Offenses	Actual Offenses	Offenses Cleared	Juveniles Only
CRIMINAL HOMICIDE					
MURDER/NONNEG MANSLAUGHTER					
MANSLAUGHTER BY NEGLIGENCE					
TOTAL					
RAPE					
RAPE	9		9	6	
ATTEMPTS TO COMMIT RAPE	1	1			
TOTAL	10	1	9	6	
ROBBERY					
FIREARM	1		1		
KNIFE/CUTTING INSTRUMENT		1			
OTHER DANGEROUS WEAPON					
STRONG-ARM (HANDS, FISTS)					
TOTAL	1		1		
ASSAULT					
FIREARM	2		2	2	
KNIFE OR CUTTING INSTRUMENT	2		2	2	
OTHER DANGEROUS WEAPON	2		2	2	
HANDS, FIST, FEET, AGGRAVATED	16		16	16	
OTHER ASSAULTS - SIMPLE	68		68	64	2
TOTAL	90		90	86	2
BURGLARY					
FORCIBLE ENTRY					
UNLAWFUL ENTRY - NO FORCE	7		7	3	
ATTEMPTED FORCIBLE ENTRY					
TOTAL	7		7	3	
LARCENY-THEFT					
THEFT (EX MOTOR VEHICLE)	32	1	31	20	
TOTAL	32	1	31	20	
MOTOR VEHICLE THEFT	<u></u>				
AUTOS	4		4	1	
TRUCKS AND BUSES	2		2	2	
OTHER VEHICLES					
TOTAL	6		6	3	
GRAND TOTAL	146	2	144	118	2
GINAND TOTAL	1-10		1-7-7	110	

PROPERTY STOLEN BY CLASSIFICATION

CLASSIFICATION OF OFFENSES	NUMBER ACTUAL OFFENSES	VALUE OF PROPERTY STOLEN
MURDER/NONNEG MANSLAUGHTER		
RAPE	9	
ROBBERY		
HIGHWAY (STREET, ALLEYS, ETC.)		
COMMERCIAL HOUSE		
GAS OR SERVICE STATION		
CONVENIENCE STORE		
RESIDENCE	1	\$ 700
BANK		
MISCELLANEOUS		
TOTAL ROBBERY	1	\$ 700
BURGLARY		
RESIDENCE (DWELLING)		
NIGHT (6PM-6AM)	1	\$ 1,502
DAY (6AM-6PM)	2	\$ 250
UNKNOWN	1	\$ 720
NON-RESIDENCE (STORE ETC.)		
NIGHT (6PM-6AM)		
DAY (6AM-6PM)	1	\$ 900
UNKNOWN	2	
TOTAL BURGLARY	7	\$ 3,372
LARCENY-THEFT		
\$200 AND OVER	19	\$ 30,082
\$50 TO \$200	4	\$ 475
UNDER \$50	8	\$ 75
TOTAL	31	\$ 30,632
6X. NATURE OF LARCENIES UNDER ITEM 6		
POCKET-PICKING	1	\$ 300
PURSE-SNATCHING		
SHOPLIFTING	1	
FROM MOTOR VEHICLE		
MOTOR VEHICLE PARTS & ACCESSORIES		
BICYCLES		
FROM BUILDING(EX C&H)		
FROM COIN-OP MACHINES		
ALL OTHER	29	\$ 30,332
TOTAL LARCENY	31	\$ 30,632
MOTOR VEHICLE THEFT	6	\$ 53,500
STOLEN & RECOVERED LOCALLY	4	\$ 7,500
STOLEN LOCALLY & RECOVERED OTHER		
TOTAL STOLEN OTHER & RECOVERED LOCAL	4	\$ 7,500
STOLEN IN OTHER JURIS & RECOVERED LOCALLY		
TOTAL MOTOR VEHICLE THEFT	6	\$ 53,500
GRAND TOTAL	54	\$ 88,204

PROPERTY BY TYPE AND VALUE

Type of Property	Monetary Value of Property	Stolen in Your Jurisdiction
(1)	STOLEN (2)	RECOVERED (3)
CURRENCY, NOTES, ETC.	\$ 2,475	\$ 211
JEWELRY & PRECIOUS METALS	\$ 3,600	\$ 500
CLOTHING AND FURS	\$ 101	
LOCALLY STOLEN MOTOR VEHICLE	\$ 53,500	\$ 30,000
OFFICE EQUIPMENT		
TV, RADIOS, CAMERAS, ETC.	\$ 900	\$ 200
FIREARMS	\$ 920	\$ 720
HOUSEHOLD GOODS	\$ 2,960	
CONSUMABLE GOODS	\$ 1,260	
LIVESTOCK		
MISCELLANEOUS	\$ 22,488	\$ 349
GRAND TOTAL	\$ 88,204	\$ 31,980

											18 Ye	ears of	age a	and ov	er									
											GE											RACE		
CLASSIFICATIONS OF OFFENSES	UCR	SE X	18	19	20	21	22	23	24	25 29	30 34	35 39	40 44	45 49	50 54	55 59	60 64	65 OV	тот	WHT	BLK	IND	ASN	PAC
MURDER/NONNEG MANSLAUGHTER	01A	М																						
		F																						
MANSLAUGHTER BY NEGLIGENCE	01B	М																						
		F																						
RAPE	02	М								1		1			1				3	1		3		
		F										1							1					
ROBBERY	03	М									1								1	1				
		F																						
AGGRAVATED ASSAULT	04	М		1				1		3	3	4		1	2	1			16	3		17		
		F								4									4					
BURGLARY	05	М							1										1			1		
		F																						
LARCENY	06	М							1	1	2		1						5			8		
		F								2	1								3					
MOTOR VEHICLE THEFT	07	М								1				1					2			2		
		F																						
OTHER ASSAULTS	08	М		2		2				9	4	7	3		1	4	2		34	11		44		
		F		1	1	1	1	1	2	8	2	1			1		1	1	21					
ARSON	09	М																		1				
		F											1						1					
FORGERY	10	М																						
		F																						
FRAUD	11	М								1									1			1		
		F																						
EMBEZZLEMENT	12	М																						
		F																						
STOLEN PROPERTY	13	М										1							1	1				
		F																						
VANDALISM	14	М								4	4	2	2						12	2		14		
		F			1				1	2									4					
WEAPONS	15	М										1					1		2			2		
DD 0.00TIP: 171.011		F																						
PROOSTITUTION AND COMMERCIALIZED VICE	16	М																						
		F																						
PROSTITUTION	16a	М																						
		F																						

SISSISTIVION 106												18 Ye	ears of	age a	and ov	er							
OFFINESES UCH O 18 19 20 21 27 23 24 25 24 25 25 25 25 25 25 25 25 25 25 25 25 25																					RACE		
REMORTHURION 106		UCR		18	19	20	21	22	23	24	25 29		35 39		45 49	50 54		тот	WHT	BLK	IND	ASN	PAC
PROPERTION 196	ASSISTING OR PROMOTING PROSTITUTION	16b	М																				
RECOFFENSES 17 M			F																				
EX OFFENSES 17 M	PURCHASING PROSTITUTION	16c	М																				
RUGIPALEMAN 180 M F NARCOTICS 1800 M F NARLUANA 1800 M H H H H H H H H H H H H			F																				
RUGRALEMAN 1500 M	SEX OFFENSES	17														1	1	2			2		
NARCOTICS 1800 M			F																				
NARCOTICS 180a M F N MARUJUANA 1800 M F N M M	DRUG/SALE/MAN	180	М																				
MARIJUANA 1806 M F N F N N N N N N N N N N			F																				
MARIJUANA 1806 M F NOTHERNON-NARC 1806 M F NARCOTICS 1856 M M NARCOTICS 1856 M M NARCOTICS 1856 M M NARCOTICS 1856 M M N	NARCOTICS	180a	М																				
SYNTHETIC NARC 1806			F																				
SYNTHETIC NARC 1806 M	MARIJUANA	180b	М																				
THERNON-NARC 1804 M			F																				
THERINON-NARC 1804 M F F NARCOTICS 1856 M F F N SYNTHETIC NARC 1857 M F F N SYNTHETIC NARC 1858 M F F N SYNTHETIC NARC 1859 M F F N SYNTHETIC NARC 1850 M F SYNTHETIC NARC 1850 M F F N	SYNTHETIC NARC	180c	М																				
F			F																				
NARCOTICS 1856	OTHER/NON-NARC	180d	М																				
NARCOTICS 1856 M F MARIJUANA 1857 M F SYNTHETIC NARC 1859 M F OTHER/NON-NARC 1850 M F DOKMAKING 198 M F DOKMAKING 198 M F DOTHER GAMBLING 190 M F DOTHER GAMBLING 191 M F DOTHER GAMBLING 192 M F DOTHER GAMBLING 193 M F DOTHER GAMBLING 194 M F DOTHER GAMBLING 195 M F DOTHER GAMBLING 196 M F DOTHER GAMBLING 197 M F DOTHER GAMBLING 198 M F DOTHER GAMBLING 199 M F DOTHER GAMBLING 190 M F DOTHER GAMBLING 190 M F DOTHER GAMBLING 191 M F DOTHER GAMBLING 191 M F DOTHER GAMBLING 192 M DOTHER GAMBLING 193 M DOTHER GAMBLING 194 M DOTHER GAMBLING 195 M DOTHER GAMBLING 196 M DOTHER GAMBLING 197 M DOTHER GAMBLING 198 M DOTHER GAMBLING 190 M DOTHER GAMBLING 191 M DOTHER GAMBLING 191 M DOTHER GAMBLING 192 M DOTHER GAMBLING 193 M DOTHER GAMBLING 194 M DOTHER GAMBLING 195 M DOTHER GAMBLING 196 M DOTHER GAMBLING 197 M DOTHER GAMBLING 198 M DOTHER			F																				
NARCOTICS 185e	DRUG/POSSESSION	185	М								3	2						5			5		
MARIJUANA 1856 M F SYNTHETIC NARC 1859 M F SYNTHETIC NARC 1859 M F SOUTHERINON-NARC 1850 M F SOUTHERINON-NARC 1850 M F SAMBLING 19 M F SOUTHERINON-NARC 190 M F SOUTHERINON-NARC 191 M F SOUTHERINON-NARC 192 M F SOUTHERINON-NARC 193 M SOUTHERINON-NARC 194 M SOUTHERINON-NARC 195 M SOUTHERINON-NARC 196 M SOUTHERINON-NARC 197 M SOUTHERINON-NARC 198 M SOUTHERINON-NARC 199 M SOUTHERINON-NARC 190 M SOU			F												1			1					
MARIJUANA 1856 M F N M F N M M M R M M M M M M M M M M M M M M M	NARCOTICS	185e	М																				
SYNTHETIC NARC 1859 M			F																				
SYNTHETIC NARC 1859 M F S SYNTHETIC NARC 1859 M F S SAMBLING 19 M S SAMBLING 10 M	MARIJUANA	185f	М																				
OTHER/NON-NARC 185h M			F																				
OTHER/NON-NARC 185h M	SYNTHETIC NARC	185g	М																				
F			F																				
19	OTHER/NON-NARC	185h	М								3	2						5	1		5		
BOOKMAKING			F												1			1					
BOOKMAKING 19a M Image: Minimum of the property of t	GAMBLING	19	М																				
NUMBERS 19b M F			F																				
NUMBERS 19b M F	BOOKMAKING	19a	М																				
OTHER GAMBLING 19c M F 1 1 1 1 1 1 1 1 1 1 1 1 1 1 1 1 1 1			F																				
OTHER GAMBLING 19c M F I	NUMBERS	19b	М																				
FAMILY/CHILD 20 M 1			F																				
AMILY/CHILD 20 M 1	OTHER GAMBLING	19c	М																				
			F																				
	FAMILY/CHILD	20	М																		1		
		L	F								1							1					

				AGE															RACE					
CLASSIFICATIONS OF OFFENSES	UCR	SE X	18	19	20	21	22	23	24	25 29	30 34	35 39	40 44	45 49	50 54	55 59	60 64	65 OV	тот	WHT	BLK	IND	ASN	PAC
DRIVING INFLUENCE	21	М								4	2	2		2		2		1	13	3		12		
		F									1		1			_			2					
LIQUOR LAWS	22	М						1		1									2			2		
		F																	_					
DRUNKENNESS	23	М		1	4														5			5		
		F																						
DISORDERLY CONDUCT	24	М		1						2	1	3						1	8	1		9		
		F								1					1				2					
VAGRANCY	25	М																						
		F																						
ALL OTHER	26	М				1		2		12	12	12	6	2	7		8	10	72	15		78		
		F		1	5	1				4	6	3			1				21					
SUSPICION	27	М																						
		F																						
HUMAN TRAFFICKING/COMMERCI AL SEX ACTS	30	M																						
		F																						
HUMAN TRAFFICKING/INVOLUNTA RY SERVITUDE	31	M																						
		F																						
TOTAL BY SEX		М		5	4	3		4	2	42	31	33	12	6	12	7	12	12	185	40		206		
		F		2	7	2	1	1	3	22	10	5	2	1	3		1	1	61					
GRAND TOTAL				7	11	5	1	5	5	64	41	38	14	7	15	7	13	13	246	40		206		

			AGE									RACE		
CLASSIFICATIONS OF OFFENSES	UCR	SEX	Under 10	10-12	13-14	15	16	17	тот	WHT	BLK	IND	ASN	PAC
MURDER/NONNEG MANSLAUGHTER	01A	М												
		F												
MANSLAUGHTER BY NEGLIGENCE	01B	М												
		F												
RAPE	02	М												
		F												
ROBBERY	03	М												
		F												
AGGRAVATED ASSAULT	04	М	1						1	1		1		
		F			1	1			2					
BURGLARY	05	М												
		F												
LARCENY	06	М												
		F												
MOTOR VEHICLE THEFT	07	М												
		F												
OTHER ASSAULTS	08	М		2					2			2		
		F												
ARSON	09	М												
		F												
FORGERY	10	М												
		F												
FRAUD	11	М												
		F												
EMBEZZLEMENT	12	М												
		F												
STOLEN PROPERTY	13	М												
		F												
VANDALISM	14	М	1						1			1		
		F												
WEAPONS	15	M												
		F												
PROSTITUTION	16	M												
		F												
PROSTITUTION	16a	M												
	"	F												
		<u> </u>		<u> </u>										

	under	io real	rs of age	,										
		AGE										RACE		
CLASSIFICATIONS OF OFFENSES	UCR	SEX	Under 10	10-12	13-14	15	16	17	тот	WHT	BLK	IND	ASN	PAC
ASSISTING OR PROMOTING PROSTITUTION	16b	М												
		F												
PURCHASING PROSTITUTION	16c	М												
		F												
SEX OFFENSES	17	М												
		F												
DRUG/SALE/MAN	180	М												
		F												
NARCOTICS	180a	М												
		F												
MARIJUANA	180b	М												
		F												
SYNTHETIC NARC	180c	М												
		F												
OTHER/NON-NARC	180d	M												
	1.000	F												
DRUG/POSSESSION	185	М										1		
Shoon Godesolon	100	F		1					1			·		
NARCOTICS	185e	М		'					'					
TWINGO FIGO	1000	F												
MARIJUANA	185f	М												
WARROW TO	1001	F												
SYNTHETIC NARC	185g													
OTHER DESIGNATION OF THE PROPERTY OF THE PROPE	1009	F												
OTHER/NON-NARC	185h											1		
OTTENNONNANO	10011	F		1					1					
GAMBLING	19	М		1					'					
GAINBLING	19	F												
POOLANTAN	40													
BOOKMAKING	19a	M												
NUMPERO		F												
NUMBERS	19b	M												
OTHER CAMPUNIC	<u> </u>	F												
OTHER GAMBLING	19c	M												
		F												
FAMILY/CHILD	20	М												
		F												

					AC	3E						RACE		
CLASSIFICATIONS OF OFFENSES	UCR	SEX	Under 10	10-12	13-14	15	16	17	тот	WHT	BLK	IND	ASN	PAC
DRIVING INFLUENCE	21	М												
		F												
LIQUOR LAWS	22	М												
		F												
DRUNKENNESS	23	М										1		
		F			1				1					
DISORDERLY CONDUCT	24	М												
		F												
VAGRANCY	25	М												
		F												
ALL OTHER	26	М		1					1			1		
		F												
SUSPICION	27	М												
		F												
CURFEW	28	М												
		F												
RUN-AWAYS	29	М												
		F												
HUMAN TRAFFICKING/COMMERCIAL SEX ACTS	30	М												
		F												
HUMAN TRAFFICKING/INVOLUNTARY SERVITUDE	31	М												
		F												
TOTAL BY SEX		М	2	3					5	1		7		
		F		1	2	1			4					
GRAND TOTAL			2	4	2	1			9	1		7		

MONTHLY RETURN OF ARSON OFFENSES KNOWN TO LAW ENFORCEMENT

1	2	3	4	5	6	7	8
PROPERTY CLASSIFICATION	Offenses Reported or Known to Police (Include Unfounded and attempts)	Unfounded, i.e. False or Baseless Complaints	Number of Actual Offenses (Column 2 Minus Column 3) (Include Attempts)	Total Offenses Cleared by Arrest or Exceptional Means (Include Column 6)	Number of Clearances Involving Only Persons Under 18 Years of Age	Offenses Where Structures Uninhabited, Abandoned, or not Normally in Use	Estimated Value of Property Damage
STRUCTURAL							
A. Single Occupancy Residential: Houses, Townhouses, Duplexes, etc.	1		1	1			\$2,000
B. Other Residential: Apartments, Tenements, Flats, Hotels, Motels, Inns, Dormitories, Boarding Houses, etc.							
C. Storage: Barns, Garages, Warehouses, etc.							
D. Industrial/Manufacturing:							
E. Other Commercial: Stores, Restaurants, Offices, etc.							
F. Community/Public: Churches, Jails, Schools, Colleges, Hosptials, etc.							
G. All Other Structure: Out Buildings, Monuments, Buildings Under Constructions, etc.							
TOTAL STRUCTURAL	1		1	1			\$2,000
MOBILE							
H. Motor Vehicles: Automoblies, Trucks, Buses, Motorcycles, etc. UCR Definition							
I. Other Mobile Property: Trailers, Recreational Vehicles, Airplanes, Boats, etc.							
TOTAL MOBILE							
OTHER							
J. TOTAL OTHER Crops, Timber, Fences, Signs, etc.	_	_	_	_	_	_	
TOTAL OTHER							
GRAND TOTAL	1		1	1			\$2,000

RETURN A - MONTHLY RETURN OF OFFENSES KNOWN TO POLICE

(1)	(2)	(3)	(4)	(5)	(6)
Classification of Offense	Offenses Reported	Unfounded Offenses	Actual Offenses	Offenses Cleared	Juveniles Only
CRIMINAL HOMICIDE					
MURDER/NONNEG MANSLAUGHTER	4		4	8	
MANSLAUGHTER BY NEGLIGENCE					
TOTAL	4		4	8	
RAPE					
RAPE	21		21	5	1
ATTEMPTS TO COMMIT RAPE					
TOTAL	21		21	5	1
ROBBERY					
FIREARM	10	1	9	4	
KNIFE/CUTTING INSTRUMENT	6		6	6	
OTHER DANGEROUS WEAPON	4		4	1	
STRONG-ARM (HANDS, FISTS)	26	2	24	12	2
TOTAL	46	3	43	23	2
ASSAULT					
FIREARM	25		25	19	
KNIFE OR CUTTING INSTRUMENT	31	3	28	18	1
OTHER DANGEROUS WEAPON	42	1	41	27	1
HANDS, FIST, FEET, AGGRAVATED	31		31	21	
OTHER ASSAULTS - SIMPLE	364	37	327	194	10
TOTAL	493	41	452	279	12
BURGLARY					
FORCIBLE ENTRY	57		57	13	1
UNLAWFUL ENTRY - NO FORCE	50	4	46	4	
ATTEMPTED FORCIBLE ENTRY	13	5	8		
TOTAL	120	9	111	17	1
LARCENY-THEFT					
THEFT (EX MOTOR VEHICLE)	1111	22	1089	281	11
TOTAL	1111	22	1089	281	11
MOTOR VEHICLE THEFT					
AUTOS	119	4	115	26	5
TRUCKS AND BUSES	28	1	28	9	
OTHER VEHICLES	11	1	11	1	
TOTAL	158	4	154	36	5
GRAND TOTAL	1953	79	1874	649	32

PROPERTY STOLEN BY CLASSIFICATION

CLASSIFICATION OF OFFENSES	NUMBER ACTUAL OFFENSES	VALUE OF PROPERTY STOLEN
MURDER/NONNEG MANSLAUGHTER	4	
RAPE	21	
ROBBERY		
HIGHWAY (STREET, ALLEYS, ETC.)	9	\$ 7,491
COMMERCIAL HOUSE		
GAS OR SERVICE STATION	2	\$ 562
CONVENIENCE STORE	1	
RESIDENCE	8	\$ 1,137
BANK	1	
MISCELLANEOUS	22	\$ 23,586
TOTAL ROBBERY	43	\$ 32,776
BURGLARY		
RESIDENCE (DWELLING)		
NIGHT (6PM-6AM)	21	\$ 4,721
DAY (6AM-6PM)	20	\$ 46,074
UNKNOWN	15	\$ 40,343
NON-RESIDENCE (STORE ETC.)		
NIGHT (6PM-6AM)	11	\$ 11,174
DAY (6AM-6PM)	18	\$ 34,311
UNKNOWN	26	\$ 74,667
TOTAL BURGLARY	111	\$ 211,290
LARCENY-THEFT		
\$200 AND OVER	431	\$ 624,324
\$50 TO \$200	289	\$ 32,297
UNDER \$50	369	\$ 4,965
TOTAL	1089	\$ 661,586
6X. NATURE OF LARCENIES UNDER ITEM 6		
POCKET-PICKING	2	\$ 500
PURSE-SNATCHING	9	\$ 3,430
SHOPLIFTING	339	\$ 58,844
FROM MOTOR VEHICLE	211	\$ 159,330
MOTOR VEHICLE PARTS & ACCESSORIES	15	\$ 9,802
BICYCLES	92	\$ 44,760
FROM BUILDING(EX C&H)	161	\$ 113,325
FROM COIN-OP MACHINES		
ALL OTHER	260	\$ 271,595
TOTAL LARCENY	1089	\$ 661,586
MOTOR VEHICLE THEFT	154	\$ 1,097,371
STOLEN & RECOVERED LOCALLY	123	\$ 726,219
STOLEN LOCALLY & RECOVERED OTHER	5	\$ 26,000
TOTAL STOLEN OTHER & RECOVERED LOCAL	128	\$ 752,219
STOLEN IN OTHER JURIS & RECOVERED LOCALLY		, , , , , , ,
TOTAL MOTOR VEHICLE THEFT	154	\$ 1,097,371
GRAND TOTAL	1422	

PROPERTY BY TYPE AND VALUE

Type of Property	Monetary Value of Property	Stolen in Your Jurisdiction
(1)	STOLEN (2)	RECOVERED (3)
CURRENCY, NOTES, ETC.	\$ 169,359	\$ 1,817
JEWELRY & PRECIOUS METALS	\$ 116,914	\$ 16,271
CLOTHING AND FURS	\$ 38,656	\$ 5,427
LOCALLY STOLEN MOTOR VEHICLE	\$ 1,155,564	\$ 958,819
OFFICE EQUIPMENT	\$ 80,732	\$ 12,076
TV, RADIOS, CAMERAS, ETC.	\$ 38,177	\$ 3,858
FIREARMS	\$ 50,640	\$ 10,041
HOUSEHOLD GOODS	\$ 14,320	\$ 298
CONSUMABLE GOODS	\$ 15,253	\$ 7,040
LIVESTOCK	\$ 2,025	\$ 100
MISCELLANEOUS	\$ 321,383	\$ 50,658
GRAND TOTAL	\$ 2,003,023	\$ 1,066,405

LAW ENFORCEMENT OFFICERS KILLED OR ASSAULTED

		Ту	pe of V	/eapon				Туре	of Assig	nment			
	Total		Knife or other	Other	Hands, fists,	Two-	One-o		Detect special		Otl	her	Officer
	assaults by weapon	Firearm	cutting instru- ment	danger -ous weapon	feet, etc.	officer vehicle	Alone	Asst	Alone	Ast	Alone	Asst	assaults cleared
Type of activity	А	В	С	D	Е	F	G	Н	- 1	J	K	L	М
Responding to disturbance calls (family quarrels, person with firearm, etc.	3				3			3					3
2. Burglaries in progress or pursuing burglary suspects	1				1			1					1
3. Robberies in progress or pursuing robbery suspects													
4. Attempting other arrests	5			1	4			4	1				3
5. Civil disorder (riot, mass disobedience, etc.)													
6. Handling, transporting, custody of prisoners													
7. Investigating suspicious persons or circumstances	3		1		2		2	1					3
8. Ambush – no warning													
9. Mentally deranged													
10. Traffic pursuits and stops	2			1	1			2					1
11. All other	2				2			2					2
12. TOTAL (1-11)	16		1	2	13		2	13	1				13
13. Number with person injury	15		1	2	12								
14. Number without personal injury	1				1								

15. Time of assaults	12 AM	2 AM	4 AM	6 AM	8 AM	10 AM	NOON	2 PM	4 PM	6 PM	8 PM	10 PM	UNK
	1	4		2	2		2	1	1			3	

											18 Ye	ears of	age a	and ov	er									
					•						GE		<u> </u>	<u> </u>								RACE		
CLASSIFICATIONS OF OFFENSES	UCR	SE X	18	19	20	21	22	23	24	25 29	30 34	35 39	40 44	45 49	50 54	55 59	60 64	65 OV	тот	WHT	BLK	IND	ASN	PAC
MURDER/NONNEG MANSLAUGHTER	01A	М		1		1	1					1							4	6	1	1		
		F						2				2							4					
MANSLAUGHTER BY NEGLIGENCE	01B	М																						
		F																						
RAPE	02	М									1								1			1		
		F																						
ROBBERY	03	М	1		2			1		6	7	3		1	1				22	13	2	7	1	
		F									1								1					
AGGRAVATED ASSAULT	04	М	1	2	1	3		1	1	11	6	3	5	6	4	3	1	1	49	20	13	26		
		F				1				3	1		2		2	1			10					
BURGLARY	05	М				1			2	3	1	1							8	5	3			
		F																						
LARCENY	06	М	7	3	1	2	2	1	2	44	12	21	1	7	4	8	2	2	119	123	16	72	3	
		F	1	1	2	1	5	4	1	18	17	15	10	6	9	3	2		95					
MOTOR VEHICLE THEFT	07	М	1	2	1			3	1	10	3	2							23	16	2	13	1	
		F					1	2		2	2	1	1						9					
OTHER ASSAULTS	08	М	3	5	1	2	4	2	5	22	23	16	11	8	7	7	1	4	121	67	28	82	3	
		F	1	2		3	3	2	2	11	14	12	3	1	3	1	1		59					
ARSON	09	М												1					1	2				
		F													1				1					
FORGERY	10	М				1			1	5		2	1	9	1				20	26	8	4		
		F						1		2	8	5	2						18					
FRAUD	11	М		1				1	2	2	1	1	1		1	1			11	16	1	2		
		F			1					2	2	2	1						8					
EMBEZZLEMENT	12	М	2	2						1			1						6	5	2	2		
		F								1		1	1						3					
STOLEN PROPERTY	13	М																						
		F																						
VANDALISM	14	М	2		1				3	7	3	4	1	2				1	24	12	2	20		
		F			1	1			1	2	3		2						10					
WEAPONS	15	М		1	1	1	2		1	12	1	2	1			1			23	12	8	4	2	
		F					1				2								3					
PROOSTITUTION AND COMMERCIALIZED VICE	16	М																						
		F																						
PROSTITUTION	16a	М																						
		F																						
	<u> </u>	<u> </u>	L		I	Ь	L	L	L			ı		ı	.									

								•	.02,		18 Ye	ears of	age a	nd ov	er									
					_			_			GE	_		_			_					RACE		
CLASSIFICATIONS OF OFFENSES	UCR	SE X	18	19	20	21	22	23	24	25 29	30 34	35 39	40 44	45 49	50 54	55 59	60 64	65 OV	тот	WHT	BLK	IND	ASN	PAC
ASSISTING OR PROMOTING PROSTITUTION	16b	М																						
T ROOM ON	100	F																						
PURCHASING																								
PROSTITUTION	16c	M																						
SEX OFFENSES	l	F												_				_						
OLX OTTENOES	17	M				1				4	2	2	4	3	1	2	1	2	22	11	1	11		
DRUG/SALE/MAN	100	F									1								1					
D110 0,0712271117111	180	M								1									1	1	1			
NARCOTICS	400	F								1									1					
	180a	M F								1									1		1			
MARIJUANA	180b																			1				
	1000	F								1									1	'				
SYNTHETIC NARC	180c									'									'					
	1000	F																						
OTHER/NON-NARC	180d																							
		F																						
DRUG/POSSESSION	185	М	1					1	2	3	5	1	2	1					16	17	1	6		
		F			1		1	1			1	3		1					8					
NARCOTICS	185e	М						1	2	2	2		2						9	8	1	5		
		F			1		1	1			1	1							5					
MARIJUANA	185f	М																						
		F																						
SYNTHETIC NARC	185g	М																						
		F																						
OTHER/NON-NARC	185h	М	1							1	3	1		1					7	9		1		
		F										2		1					3					
GAMBLING	19	М																						
		F																						
BOOKMAKING	19a	М																						
		F																						
NUMBERS	19b	М																						
		F																						
OTHER GAMBLING	19c	М																						
		F																						
FAMILY/CHILD	20	М									1	1					1		3	2		3		
		F								1			1						2					

											10 10	a15 01	ugo c	and ov	<u>.</u>									
					AGE																	RACE		
CLASSIFICATIONS OF OFFENSES	UCR	SE X	18	19	20	21	22	23	24	25 29	30 34	35 39	40 44	45 49	50 54	55 59	60 64	65 OV	тот	WHT	BLK	IND	ASN	PAC
DRIVING INFLUENCE	21	М	4		4	11	8	3	3	31	23	14	9	5	9	7		1	132	109	32	46	5	
		F	1	1	1	3	5	1	4	11	9	9	5	2	6	2			60					
LIQUOR LAWS	22	М	1				1			4	1	2	1	4	2	2	4	1	23	4	2	25		
		F									1	2	1	2			1	1	8					
DRUNKENNESS	23	М																						
		F																						
DISORDERLY CONDUCT	24	М		1	1				1	13	13	3	2	1	2	2	2		41	15	6	38		
		F				1	1			5	8		1			1		1	18					
VAGRANCY	25	М																						
		F																						
ALL OTHER	26	М	3	1	4	6		5	2	40	44	28	22	20	9	32	9	4	229	115	41	163	3	
		F	2	•	·	5	2		4	14	27	9	16	3	8	2		1	93				,	
SUSPICION	27	М	_			Ü	_					Ü	.0	Ü	Ü	_			00					
		F																						
HUMAN TRAFFICKING/COMMERCI																								
AL SEX ACTS	30	М																						
		F																						
HUMAN TRAFFICKING/INVOLUNTA RY SERVITUDE	31	М																						
		F																						
TOTAL BY SEX		М	26	19	17	29	18	18	26	219	147	107	62	68	41	65	21	16	899	597	170	526	18	
		F	5	4	6	15	19	13	12	73	97	61	46	15	29	10	4	3	412					
GRAND TOTAL			31	23	23	44	37	31	38	292	244	168	108	83	70	75	25	19	1311	597	170	526	18	

NASLAUGHTER BY NEGLIGENCE O1B M F O1A M F O1A M F O1B M F O1A M F O1A M F O1A M F O1B M F O1A M F O1B M F O1A M F O1A M F O1A M F O1A M O1A O1A O1A O1A O1A O1A		under	lo real	s or age	.										
LASSIFICATION OF OFFENES UCR SEX 10 10-12 13-16 15 16 17 TOT WHT BLK IND ASN PACE URDERNONNEG MANSLAUGHTER O1A M						AC	3E						RACE		
F 1 1 1 1 1 1 1 1 1	CLASSIFICATIONS OF OFFENSES	UCR	SEX	Under 10	10-12	13-14	15	16	17	тот	WHT	BLK	IND	ASN	PAC
ANSLAUGHTER BY NEGLIGENCE O1B M	MURDER/NONNEG MANSLAUGHTER	01A	М												
F 1 1 1 1 1 1 1 1 1			F												
F 1 1 1 1 1 1 1 1 1	MANSI ALIGHTER BY NEGLIGENCE	01B	М												
APE O2 M	WAR AND THE SEASON OF THE SEAS	"													
F	DADE.	-													
NOBERY OBSERY OB	RAPE	02													
F 1 1 1 1 2 2 2 2 3 3 2 3 3 2 3 3		+													
GRAVATED ASSAULT 04	ROBBERY	03							2	2		2	1		
F N N N N N N N N N		-	F			1				1					
NURGLARY 05	AGGRAVATED ASSAULT	04	М		2				2	4	2		2		
F			F												
ARCENY 66 M 1 3 6 3 2 15 8 1 7 1 FF 0 0 1 1 1 2 3 3 3 2 15 NOTOR VEHICLE THEFT 77 M 0 1 1 2 3 3 3 3 2 1 FF 0 1 3 2 1 4 8 6 4 4 2 NOTHER ASSAULTS 88 M 1 7 1 2 1 4 8 6 4 4 2 FF 1 3 2 1 1 1 8 6 4 4 2 RSON 99 M 1 0 1 0 0 0 0 0 0 0 0 0 0 0 0 0 0 0 0	BURGLARY	05	М		1	1				2			2		
F			F												
OTOR VEHICLE THEFT	LARCENY	06	М		1	3	6	3	2	15	8	1	7	1	
F			F					1	1	2					
F	MOTOR VEHICLE THEFT	07	М				1	2		3		3	2		
THER ASSAULTS 08															
F 1 3 2 1 1 8	OTHER ASSAULTS	00				1	0		4			4	4		
RSON 09 M F	OTHER ASSAULTS	08									6	4	4	2	
F		+			1	3	2	1	1	8					
10	ARSON	09	М												
F		+	F												
TANDALISM 15	FORGERY	10	М												
F			F												
Marie Mari	FRAUD	11	М						1	1		1			
F			F												
TOLEN PROPERTY 13	EMBEZZLEMENT	12	М												
F			F												
F	STOLEN PROPERTY	13	М												
YANDALISM 14 M 1 1 1 1 VEAPONS 15 M 2 2 1 1 PROSTITUTION 16 M Image: Contraction of the contraction															
F	VANDALISM	14				1				1			1		
VEAPONS	VANDALIGIVI	14													
F															
PROSTITUTION 16 M F	WEAPONS	15							2	2		1	1		
PROSTITUTION 16a M 100 100 100 100 100 100 100 100 100 1		+	F												
PROSTITUTION 16a M 16a M	PROSTITUTION	16	М												
		1	F												
F F	PROSTITUTION	16a	М												
			F												

	under	TO TEAT	rs or age											
			Under		AC							RACE		
CLASSIFICATIONS OF OFFENSES	UCR	SEX	10	10-12	13-14	15	16	17	тот	WHT	BLK	IND	ASN	PAC
ASSISTING OR PROMOTING PROSTITUTION	16b	М												
		F												
PURCHASING PROSTITUTION	16c	М												
		F												
SEX OFFENSES	17	М			1	1	1		3	3			1	
		F			1				1					
DRUG/SALE/MAN	180	М												
		F												
NARCOTICS	180a	М												
		F												
MARIJUANA	180b													
WANDOANA	1805	F												
0.0.7.1.7.0.1.1.0.0	100													
SYNTHETIC NARC	180c													
		F												
OTHER/NON-NARC	180d													
		F												
DRUG/POSSESSION	185	М		1	3	1	3	1	9	7	1	3		
		F			1		1		2					
NARCOTICS	185e	М		1	2		3		6	5		2		
		F					1		1					
MARIJUANA	185f	М									1			
		F			1				1					
SYNTHETIC NARC	185g	М												
		F												
OTHER/NON-NARC	185h	М			1	1		1	3	2		1		
		F												
GAMBLING	19	M												
GAMBLING	13	F												
	+													
BOOKMAKING	19a	M												
		F												
NUMBERS	19b	М												
		F												
OTHER GAMBLING	19c	М												
		F												
FAMILY/CHILD	20	М												
		F												
· · · · · · · · · · · · · · · · · · ·														

			3 or ago		AC	3E						RACE		
CLASSIFICATIONS OF OFFENSES	UCR	SEX	Under 10	10-12	13-14	15	16	17	тот	WHT	BLK	IND	ASN	PAC
DRIVING INFLUENCE	21	М						1	1	2				
		F					1		1					
LIQUOR LAWS	22	М												
		F												
DRUNKENNESS	23	М												
		F												
DISORDERLY CONDUCT	24	М												
		F												
VAGRANCY	25	М												
		F												
ALL OTHER	26	М		1				1	2	2				
		F												
SUSPICION	27	М												
		F												
CURFEW	28	М												
		F												
RUN-AWAYS	29	М												
		F												
HUMAN TRAFFICKING/COMMERCIAL SEX ACTS	30	М												
		F												
HUMAN TRAFFICKING/INVOLUNTARY SERVITUDE	31	М												
		F												
TOTAL BY SEX		М		6	10	11	10	16	53	30	13	23	4	
		F		1	6	2	6	2	17					
GRAND TOTAL				7	16	13	16	18	70	30	13	23	4	

MONTHLY RETURN OF ARSON OFFENSES KNOWN TO LAW ENFORCEMENT

1	2	3	4	5	6	7	8
PROPERTY CLASSIFICATION	Offenses Reported or Known to Police (Include Unfounded and attempts)	Unfounded, i.e. False or Baseless Complaints	Number of Actual Offenses (Column 2 Minus Column 3) (Include Attempts)	Total Offenses Cleared by Arrest or Exceptional Means (Include Column 6)	Number of Clearances Involving Only Persons Under 18 Years of Age	Offenses Where Structures Uninhabited, Abandoned, or not Normally in Use	Estimated Value of Property Damage
STRUCTURAL							
A. Single Occupancy Residential: Houses, Townhouses, Duplexes, etc.							
B. Other Residential: Apartments, Tenements, Flats, Hotels, Motels, Inns, Dormitories, Boarding Houses, etc.	2		2				\$125,050
C. Storage: Barns, Garages, Warehouses, etc.	1		1				\$3,750
D. Industrial/Manufacturing:							
E. Other Commercial: Stores, Restaurants, Offices, etc.	1		1				\$3
F. Community/Public: Churches, Jails, Schools, Colleges, Hosptials, etc.							
G. All Other Structure: Out Buildings, Monuments, Buildings Under Constructions, etc.							
TOTAL STRUCTURAL	4		4				\$128,803
MOBILE							
H. Motor Vehicles: Automoblies, Trucks, Buses, Motorcycles, etc. UCR Definition							
I. Other Mobile Property: Trailers, Recreational Vehicles, Airplanes, Boats, etc.							
TOTAL MOBILE							
OTHER							
J. TOTAL OTHER Crops, Timber, Fences, Signs, etc.							
TOTAL OTHER							
GRAND TOTAL	4		4				\$128,803

RETURN A - MONTHLY RETURN OF OFFENSES KNOWN TO POLICE

(1)	(2)	(3)	(4)	(5)	(6)
Classification of Offense	Offenses Reported	Unfounded Offenses	Actual Offenses	Offenses Cleared	Juveniles Only
CRIMINAL HOMICIDE					
MURDER/NONNEG MANSLAUGHTER					
MANSLAUGHTER BY NEGLIGENCE					
TOTAL					
RAPE					
RAPE					
ATTEMPTS TO COMMIT RAPE					
TOTAL					
ROBBERY					
FIREARM					
KNIFE/CUTTING INSTRUMENT					
OTHER DANGEROUS WEAPON					
STRONG-ARM (HANDS, FISTS)					
TOTAL					
ASSAULT					
FIREARM					
KNIFE OR CUTTING INSTRUMENT					
OTHER DANGEROUS WEAPON					
HANDS, FIST, FEET, AGGRAVATED	2		2	2	
OTHER ASSAULTS - SIMPLE	1		1	1	
TOTAL	3		3	3	
BURGLARY					
FORCIBLE ENTRY					
UNLAWFUL ENTRY - NO FORCE					
ATTEMPTED FORCIBLE ENTRY					
TOTAL					
LARCENY-THEFT					
THEFT (EX MOTOR VEHICLE)	17	4	13	4	
TOTAL	17	4	13	4	
MOTOR VEHICLE THEFT					
AUTOS	4	1	3	3	
TRUCKS AND BUSES					
OTHER VEHICLES					
TOTAL	4	1	3	3	
GRAND TOTAL	24	5	19	10	

PROPERTY STOLEN BY CLASSIFICATION

CLASSIFICATION OF OFFENSES	NUMBER ACTUAL OFFENSES	VALUE OF PROPERTY STOLEN
MURDER/NONNEG MANSLAUGHTER		
RAPE		
ROBBERY		
HIGHWAY (STREET, ALLEYS, ETC.)		
COMMERCIAL HOUSE		
GAS OR SERVICE STATION		
CONVENIENCE STORE		
RESIDENCE		
BANK		
MISCELLANEOUS		
TOTAL ROBBERY		
BURGLARY		
RESIDENCE (DWELLING)		
NIGHT (6PM-6AM)		
DAY (6AM-6PM)		
UNKNOWN		
NON-RESIDENCE (STORE ETC.)		
NIGHT (6PM-6AM)		
DAY (6AM-6PM)		
UNKNOWN		
TOTAL BURGLARY		
LARCENY-THEFT		
\$200 AND OVER	9	\$ 57,550
\$50 TO \$200	2	\$ 290
UNDER \$50	2	\$ 53
TOTAL	13	\$ 57,893
6X. NATURE OF LARCENIES UNDER ITEM 6		
POCKET-PICKING		
PURSE-SNATCHING		
SHOPLIFTING	1	\$ 13
FROM MOTOR VEHICLE	1	\$ 500
MOTOR VEHICLE PARTS & ACCESSORIES	1	\$ 2,280
BICYCLES		
FROM BUILDING(EX C&H)	8	\$ 53,910
FROM COIN-OP MACHINES		
ALL OTHER	2	\$ 1,190
TOTAL LARCENY	13	\$ 57,893
MOTOR VEHICLE THEFT	3	\$ 29,400
STOLEN & RECOVERED LOCALLY	3	+ -7.55
STOLEN LOCALLY & RECOVERED OTHER		
TOTAL STOLEN OTHER & RECOVERED LOCAL	3	
STOLEN IN OTHER JURIS & RECOVERED LOCALLY		
TOTAL MOTOR VEHICLE THEFT	3	\$ 29,400
GRAND TOTAL	16	\$ 87,293
OR TOTAL	10	Ψ O1,200

PROPERTY BY TYPE AND VALUE

Type of Property	Monetary Value of Property	Stolen in Your Jurisdiction
(1)	STOLEN (2)	RECOVERED (3)
CURRENCY, NOTES, ETC.	\$ 2,355	
JEWELRY & PRECIOUS METALS	\$ 50,114	
CLOTHING AND FURS	\$ 500	
LOCALLY STOLEN MOTOR VEHICLE	\$ 29,400	\$ 29,400
OFFICE EQUIPMENT	\$ 400	\$ 400
TV, RADIOS, CAMERAS, ETC.	\$ 420	
FIREARMS		
HOUSEHOLD GOODS	\$ 1,013	\$ 13
CONSUMABLE GOODS	\$ 521	
LIVESTOCK		
MISCELLANEOUS	\$ 2,570	\$ 100
GRAND TOTAL	\$ 87,293	\$ 29,913

Type of Assignment

LAW ENFORCEMENT OFFICERS KILLED OR ASSAULTED

Type of Weapon

	Total assaults by weapon	Firearm	Knife or other cutting instru- ment	Other danger -ous weapon	Hands, fists, feet, etc.	Two- officer vehicle	One-o veh Alone		Detect special Alone	ive or assign. Ast	Ot	her	Officer assault cleared
Type of activity	Α	В	С	D	Е	F	G	Н	- I	J	K	L	М
Responding to disturbance calls (family quarrels, person with firearm, etc.	3				3			2				1	3
2. Burglaries in progress or pursuing burglary suspects													
3. Robberies in progress or pursuing robbery suspects													
4. Attempting other arrests													
5. Civil disorder (riot, mass disobedience, etc.)													
6. Handling, transporting, custody of prisoners													
7. Investigating suspicious persons or circumstances													
8. Ambush – no warning													
9. Mentally deranged													
10. Traffic pursuits and stops													
11. All other													
12. TOTAL (1-11)	3				3			2				1	3
13. Number with person injury	2				2								
14. Number without personal injury	1				1								
15. Time of assaults	12 AM	2 AM	4 AM	6 AM	8 AM	10 AM	NOON	2 PM	4 PM	6 PM	8 PM	10 PM	UNK

15. Time of assaults	12 AM	2 AM	4 AM	6 AM	8 AM	10 AM	NOON	2 PM	4 PM	6 PM	8 PM	10 PM	UNK
	1		2										

											18 Ye	ears of	age a	ind ov	er									
				1	•		1	1			GE		l			l	l				ı	RACE		
CLASSIFICATIONS OF OFFENSES	UCR	SE X	18	19	20	21	22	23	24	25 29	30 34	35 39	40 44	45 49	50 54	55 59	60 64	65 OV	тот	WHT	BLK	IND	ASN	PAC
MURDER/NONNEG MANSLAUGHTER	01A	М																						
		F																						
MANSLAUGHTER BY NEGLIGENCE	01B	М																						
		F																						
RAPE	02	М																						
		F																						
ROBBERY	03	М																						
		F																						
AGGRAVATED ASSAULT	04	М								1									1	1				
		F																						
BURGLARY	05	М																						
		F																						
LARCENY	06	М			1														1	1				
		F																						
MOTOR VEHICLE THEFT	07	М																						
		F																						
OTHER ASSAULTS	08	М										1							1	1				
		F																						
ARSON	09	М																						
		F																						
FORGERY	10	М																						
		F																						
FRAUD	11	М																						
		F																						
EMBEZZLEMENT	12	М																						
		F																						
STOLEN PROPERTY	13	М																				1		
		F						1											1					
VANDALISM	14	М																						
		F																						
WEAPONS	15	М										2							2	1			1	
		F																						
PROOSTITUTION AND COMMERCIALIZED VICE	16	М																						
		F																						
PROSTITUTION	16a	М																						
		F		1																				

											18 Ye	ears of	age a	and ov	er									
											GE							0.7				RACE		
CLASSIFICATIONS OF OFFENSES	UCR	SE X	18	19	20	21	22	23	24	25 29	30 34	35 39	40 44	45 49	50 54	55 59	60 64	65 OV	тот	WHT	BLK	IND	ASN	PAC
ASSISTING OR PROMOTING																								
PROSTITUTION	16b	M																						
PURCHASING		F																						
PROSTITUTION	16c	М																						
OFY OFFENORO		F																						
SEX OFFENSES	17	М																						
DDUG/OAL E/MAAN		F																						
DRUG/SALE/MAN	180	М																						
NARROTIOS		F																						
NARCOTICS	180a																							
MARIJIANA		F																						
MARIJUANA	180b																							
0.017.157.0.14.0.0		F																						
SYNTHETIC NARC	180c																							
	-	F																						
OTHER/NON-NARC	180d	М																						
		F																						
DRUG/POSSESSION	185	М								1	1								2	1	1			
		F																						
NARCOTICS	185e	М																						
	-	F																						
MARIJUANA	185f	М																						
		F																						
SYNTHETIC NARC	185g	М								1	1								2	1	1			
		F																						
OTHER/NON-NARC	185h																							
		F																						
GAMBLING	19	М																						
		F																						
BOOKMAKING	19a	М																						
	_	F																						
NUMBERS	19b	М																						
	_	F																						
OTHER GAMBLING	19c	М																						
	_	F																						
FAMILY/CHILD	20	М																						
		F																						

										Δ	GE	010 01	<u> </u>									RACE		
CLASSIFICATIONS OF OFFENSES	UCR	SE X	18	19	20	21	22	23	24	25 29	30 34	35 39	40 44	45 49	50 54	55 59	60 64	65 OV	тот	WHT	BLK	IND	ASN	PAC
DRIVING INFLUENCE	21	М							1	3	1		1		1	1	2		10	9	1			
		F																						
LIQUOR LAWS	22	М																						
	,	F																						
DRUNKENNESS	23	М																				1		
	,	F									1								1					
DISORDERLY CONDUCT	24	М														1			1	1		1		
	ľ	F										1							1					
VAGRANCY	25	М																						
		F																						
ALL OTHER	26	М			1		1			2	4	3	3	1		2	2		19	15	1	11		
		F								2	2	3		1					8					
SUSPICION	27	М																						
		F																						
HUMAN TRAFFICKING/COMMERCI AL SEX ACTS	30	M																						
		F																						
HUMAN TRAFFICKING/INVOLUNTA RY SERVITUDE	31	M																						
		F																						
TOTAL BY SEX		М			2		1		1	7	6	6	4	1	1	4	4		37	30	3	14	1	
		F						1		2	3	4		1					11					
GRAND TOTAL					2		1	1	1	9	9	10	4	2	1	4	4		48	30	3	14	1	

RETURN A - MONTHLY RETURN OF OFFENSES KNOWN TO POLICE

CRIMINAL HOMICIDE MURDER/NONNEG MANSLAUGHTER MANSLAUGHTER BY NEGLIGENCE TOTAL RAPE RAPE ATTEMPTS TO COMMIT RAPE TOTAL ROBBERY	Offenses Reported	Unfounded Offenses	Actual Offenses	Offenses Cleared	Juveniles Only
MURDER/NONNEG MANSLAUGHTER MANSLAUGHTER BY NEGLIGENCE TOTAL RAPE RAPE ATTEMPTS TO COMMIT RAPE TOTAL ROBBERY					
MANSLAUGHTER BY NEGLIGENCE TOTAL RAPE RAPE ATTEMPTS TO COMMIT RAPE TOTAL ROBBERY					
RAPE RAPE ATTEMPTS TO COMMIT RAPE TOTAL ROBBERY					
RAPE RAPE ATTEMPTS TO COMMIT RAPE TOTAL ROBBERY					
RAPE ATTEMPTS TO COMMIT RAPE TOTAL ROBBERY					
ATTEMPTS TO COMMIT RAPE TOTAL ROBBERY					
TOTAL					
ROBBERY					
		+			
FIREARM					
KNIFE/CUTTING INSTRUMENT					
OTHER DANGEROUS WEAPON					
STRONG-ARM (HANDS, FISTS)					
TOTAL					
ASSAULT					
FIREARM					
KNIFE OR CUTTING INSTRUMENT					
OTHER DANGEROUS WEAPON	1		1		
HANDS, FIST, FEET, AGGRAVATED	3	1	2	1	
OTHER ASSAULTS - SIMPLE	5		5	1	
TOTAL	9	1	8	2	
BURGLARY					
FORCIBLE ENTRY	3		3		
UNLAWFUL ENTRY - NO FORCE					
ATTEMPTED FORCIBLE ENTRY	1		1		
TOTAL	4		4		
LARCENY-THEFT					
THEFT (EX MOTOR VEHICLE)	12		12		
TOTAL	12	1	12		
MOTOR VEHICLE THEFT					
AUTOS		 			
TRUCKS AND BUSES		 			
OTHER VEHICLES					
TOTAL					
GRAND TOTAL	25	1	24	2	

PROPERTY STOLEN BY CLASSIFICATION

CLASSIFICATION OF OFFENSES	NUMBER ACTUAL OFFENSES	VALUE OF PROPERTY STOLEN
MURDER/NONNEG MANSLAUGHTER		
RAPE		
ROBBERY		
HIGHWAY (STREET, ALLEYS, ETC.)		
COMMERCIAL HOUSE		
GAS OR SERVICE STATION		
CONVENIENCE STORE		
RESIDENCE		
BANK		
MISCELLANEOUS		
TOTAL ROBBERY		
BURGLARY		
RESIDENCE (DWELLING)		
NIGHT (6PM-6AM)		
DAY (6AM-6PM)	1	
UNKNOWN	2	\$ 5,000
NON-RESIDENCE (STORE ETC.)		
NIGHT (6PM-6AM)		
DAY (6AM-6PM)		
UNKNOWN	1	
TOTAL BURGLARY	4	\$ 5,000
LARCENY-THEFT		
\$200 AND OVER	5	\$ 7,580
\$50 TO \$200		
UNDER \$50	7	\$ 29
TOTAL	12	\$ 7,609
6X. NATURE OF LARCENIES UNDER ITEM 6		
POCKET-PICKING		
PURSE-SNATCHING		
SHOPLIFTING	1	\$ 6
FROM MOTOR VEHICLE	3	\$ 2
MOTOR VEHICLE PARTS & ACCESSORIES		
BICYCLES		
FROM BUILDING(EX C&H)	4	\$ 2,170
FROM COIN-OP MACHINES	1	\$ 11
ALL OTHER	3	\$ 5,420
TOTAL LARCENY	12	\$ 7,609
MOTOR VEHICLE THEFT		
STOLEN & RECOVERED LOCALLY		
STOLEN LOCALLY & RECOVERED OTHER		
TOTAL STOLEN OTHER & RECOVERED LOCAL		
STOLEN IN OTHER JURIS & RECOVERED LOCALLY		
TOTAL MOTOR VEHICLE THEFT		
GRAND TOTAL	16	\$ 12,609

PROPERTY BY TYPE AND VALUE

Type of Property	Monetary Value of Property	Stolen in Your Jurisdiction
(1)	STOLEN (2)	RECOVERED (3)
CURRENCY, NOTES, ETC.	\$ 23	
JEWELRY & PRECIOUS METALS		
CLOTHING AND FURS		
LOCALLY STOLEN MOTOR VEHICLE		
OFFICE EQUIPMENT		
TV, RADIOS, CAMERAS, ETC.		
FIREARMS	\$ 1,260	
HOUSEHOLD GOODS		
CONSUMABLE GOODS	\$6	
LIVESTOCK		
MISCELLANEOUS	\$ 11,320	
GRAND TOTAL	\$ 12,609	

AARSULAUCHTER BY O18 M												18 Ye	ears of	age a	and ov	er									
Marke Prior Note Marke Prior	OLASSIFICATIONS OF		6 -		1	ı	<u> </u>	1	1	Ι			مدا	L 40	l 45		Lee		0.5				RACE		
MANSALUGHTER OFF OFF OFF OFF OFF OFF OFF O	OFFENSES	UCR	X	18	19	20	21	22	23	24	25 29		35 39		45 49	50 54		60 64		тот	WHT	BLK	IND	ASN	PAC
MANSALAGHER BY RESULCENCE RAPE OZ M F COBBERY OZ M F OZ M OZ OZ	MURDER/NONNEG MANSLAUGHTER	01A	М																						
RECLIGENCE OIS M F OIS M F OIS M OIS M			F																						
RAPE 102 M	MANSLAUGHTER BY NEGLIGENCE	01B	М																						
ROBBERY 03 M F			F																						
ROBBERY 03 M F 0 0 0 N F 0 0 0 N F 0 0 0 0 N F 0 0 0 0	RAPE	02	М																						
AGGRAVATED ASSAULT 04 M F 05 M F 06 M F 07 M M M M M M M M M M M M M			F																						
AGGRAVATED ASSAULT 04	ROBBERY	03	М																						
BURGLARY 06 M F 07 M MOTOR VEHICLE THEFT 07 M F 08 M M 1 1 1 1 1 1 1 1 1 1 1 1 1 1 1 1 1			F																						
BURGLARY 06	AGGRAVATED ASSAULT	04	М										1	1						2	1		1		
ARSON 09 M			F																						
ARCENY 06	BURGLARY	05	М																						
MOTOR VEHICLE THEFT			F																						
MOTOR VEHICLE THEFT 07 M F	LARCENY	06	М											1						1	1				
F			F																						
OTHER ASSAULTS 08	MOTOR VEHICLE THEFT	07	М																						
FORGERY 10 M			F																						
ARSON 09 M F	OTHER ASSAULTS	08	М								1	1								2	2		1		
FORGERY 10 M F			F													1				1					
FORGERY 10 M F F M F M F M F M F M F M F M F M F	ARSON	09	М																						
FRAUD 11			F																						
FRAUD 11	FORGERY	10	М																						
F			F																						
EMBEZZLEMENT 12 M Image: street of the s	FRAUD	11	М																						
Total Property			F																						
STOLEN PROPERTY 13	EMBEZZLEMENT	12	М																						
Name			F																						
VANDALISM 14 M Image: Month of the content of the co	STOLEN PROPERTY	13	М																						
N			F																						
M	VANDALISM	14	М																						
PROSTITUTION 16a M			F																						
PROSTITUTION 16 M F IIIIIIIIIIIIIIIIIIIIIIIIIIIIIIIIIIII	WEAPONS	15	М																						
PROSTITUTION 16a M			F																						
PROSTITUTION 16a M I I I I I I I I I I I I I I I I I I	PROSTITUTION	16	М																						
			F																						
	PROSTITUTION	16a	М																						
			F																						

											18 Ye	ears of	age a	and ov	er									
OLACCIFICATIONS OF		0.5			l	Г	1		Π		GE	Lac	L 40	l 45		Lee	L 60	C.E.				RACE		
CLASSIFICATIONS OF OFFENSES	UCR	SE X	18	19	20	21	22	23	24	25 29	30 34	35 39	40 44	45 49	50 54	55 59	60 64	65 OV	тот	WHT	BLK	IND	ASN	PAC
ASSISTING OR PROMOTING	405																							
PROSTITUTION	16b	М																						
PURCHASING		F																						
PROSTITUTION	16c	M																						
SEX OFFENSES		F																						
ISEX OF ENGLS	17	M																						
DRUG/SALE/MAN		F																						
DRUG/SALE/WAN	180	M			1														1	1				
NARCOTICS	l	F																						
WARGOTIGG	180a				1														1	1				
MARIJUANA	ļ	F																						
WARTOOANA	180b																							
SYNTHETIC NARC		F																						
STATILITO NAKO	180c																							
OTHER/NON-NARC		F																						
OTTENNON-NARO	180d																							
DRUG/POSSESSION		F																						
DRUG/FU33E33ION	185	M																						
NARCOTICS	l	F																						
NARCOTICO	185e																							
MARIJUANA		F																						
W/ WWOO/WV	185f	M																						
SYNTHETIC NARC		F																						
	185g																							
OTHER/NON-NARC	4051	F																						
	185h	M F																						
GAMBLING	19																							
	19	M F																						
BOOKMAKING	100																							
	19a	M F																						
NUMBERS	19b																							
-	190	M F																						
OTHER GAMBLING	19c	М																						
	190	F																						
FAMILY/CHILD	20																							
	20	M F																						
		LF																						

			To Teals of age and over																					
											GE											RACE		
CLASSIFICATIONS OF OFFENSES	UCR	SE X	18	19	20	21	22	23	24	25 29	30 34	35 39	40 44	45 49	50 54	55 59	60 64	65 OV	тот	WHT	BLK	IND	ASN	PAC
DRIVING INFLUENCE	21	М						1		1			1				2	1	6	6		1		
		F	1																1					
LIQUOR LAWS	22	М																						
		F																						
DRUNKENNESS	23	М																						
		F																						
DISORDERLY CONDUCT	24	М																						
		F																						
VAGRANCY	25	М																						
		F																						
ALL OTHER	26	М										1							1	2				
		F									1								1					
SUSPICION	27	М																						
		F																						
HUMAN TRAFFICKING/COMMERCI AL SEX ACTS	30	M																						
THE GEXTION	30	F																						
HUMAN		1																						
TRAFFICKING/INVOLUNTA RY SERVITUDE	31	М																						
		F																						
TOTAL BY SEX		М			1			1		2	1	2	3				2	1	13	13		3		
		F	1								1				1				3					
GRAND TOTAL			1		1			1		2	2	2	3		1		2	1	16	13		3		

RETURN A - MONTHLY RETURN OF OFFENSES KNOWN TO POLICE

(1)	(2)	(3)	(4)	(5)	(6)
Classification of Offense	Offenses Reported	Unfounded Offenses	Actual Offenses	Offenses Cleared	Juveniles Only
CRIMINAL HOMICIDE					
MURDER/NONNEG MANSLAUGHTER					
MANSLAUGHTER BY NEGLIGENCE					
TOTAL					
RAPE					
RAPE					
ATTEMPTS TO COMMIT RAPE					
TOTAL					
ROBBERY					
FIREARM					
KNIFE/CUTTING INSTRUMENT					
OTHER DANGEROUS WEAPON					
STRONG-ARM (HANDS, FISTS)	2		2		
TOTAL	2		2		
ASSAULT					
FIREARM	2		2	2	
KNIFE OR CUTTING INSTRUMENT					
OTHER DANGEROUS WEAPON	3		3	1	
HANDS, FIST, FEET, AGGRAVATED	5		5		
OTHER ASSAULTS - SIMPLE	24		24	8	
TOTAL	34		34	11	
BURGLARY					
FORCIBLE ENTRY	15		15	4	
UNLAWFUL ENTRY - NO FORCE	7		7	1	
ATTEMPTED FORCIBLE ENTRY	2		2		
TOTAL	24		24	5	
LARCENY-THEFT					
THEFT (EX MOTOR VEHICLE)	182		182	16	
TOTAL	182		182	16	
MOTOR VEHICLE THEFT					
AUTOS	11	1	10	1	
TRUCKS AND BUSES		†			
OTHER VEHICLES		1			
TOTAL	11	1	10	1	
GRAND TOTAL	253	1	252	33	

PROPERTY STOLEN BY CLASSIFICATION

CLASSIFICATION OF OFFENSES	NUMBER ACTUAL OFFENSES	VALUE OF PROPERTY STOLEN
MURDER/NONNEG MANSLAUGHTER		
RAPE		
ROBBERY		
HIGHWAY (STREET, ALLEYS, ETC.)	1	
COMMERCIAL HOUSE		
GAS OR SERVICE STATION		
CONVENIENCE STORE		
RESIDENCE	1	
BANK		
MISCELLANEOUS		
TOTAL ROBBERY	2	
BURGLARY		
RESIDENCE (DWELLING)		
NIGHT (6PM-6AM)		
DAY (6AM-6PM)	4	\$ 22,181
UNKNOWN	9	\$ 5,314
NON-RESIDENCE (STORE ETC.)		4 0,011
NIGHT (6PM-6AM)	1	\$ 1,511
DAY (6AM-6PM)	2	\$ 7,575
UNKNOWN	8	\$ 18,595
TOTAL BURGLARY	24	\$ 55,176
LARCENY-THEFT		Ψ 00,170
\$200 AND OVER	75	\$ 159,285
\$50 TO \$200	52	\$ 5,247
UNDER \$50	55	\$ 1,550
TOTAL	182	\$ 166,082
6X. NATURE OF LARCENIES UNDER ITEM 6	102	\$ 100,002
POCKET-PICKING	1	\$ 110
PURSE-SNATCHING	'	\$110
SHOPLIFTING	42	¢ 2 206
FROM MOTOR VEHICLE	42 56	\$ 2,296 \$ 32,578
MOTOR VEHICLE MOTOR VEHICLE PARTS & ACCESSORIES	9	
BICYCLES FROM BUILDING/FX COLUN	6	\$ 3,080
FROM BUILDING(EX C&H) FROM COIN-OP MACHINES	33	\$ 111,821
	0.5	\$45.004
ALL OTHER	35	\$ 15,291
TOTAL LARCENY	182	\$ 166,082
MOTOR VEHICLE THEFT	10	\$ 69,530
STOLEN & RECOVERED LOCALLY	12	
STOLEN LOCALLY & RECOVERED OTHER	2	
TOTAL STOLEN OTHER & RECOVERED LOCAL	14	
STOLEN IN OTHER JURIS & RECOVERED LOCALLY		
TOTAL MOTOR VEHICLE THEFT	10	\$ 69,530
GRAND TOTAL	218	\$ 290,788

PROPERTY BY TYPE AND VALUE

Type of Property	Monetary Value of Property Stolen in Your Jurisdiction	
(1)	STOLEN (2)	RECOVERED (3)
CURRENCY, NOTES, ETC.	\$ 108,653	\$ 406
JEWELRY & PRECIOUS METALS	\$ 8,900	\$ 1,280
CLOTHING AND FURS	\$ 5,952	\$ 1,180
LOCALLY STOLEN MOTOR VEHICLE	\$ 75,600	\$ 46,500
OFFICE EQUIPMENT	\$ 50	
TV, RADIOS, CAMERAS, ETC.	\$ 914	\$ 11
FIREARMS	\$ 6,834	\$ 1,500
HOUSEHOLD GOODS	\$ 2,171	\$ 56
CONSUMABLE GOODS	\$ 4,722	\$ 93
LIVESTOCK		
MISCELLANEOUS	\$ 76,992	\$ 16,745
GRAND TOTAL	\$ 290,788	\$ 67,771

											18 Ye	ears of	age a	and ov	er									
CI ACCIFICATIONS OF		<u></u>									GE	Lac	40			Lee	L cc	C.F				RACE		
CLASSIFICATIONS OF OFFENSES	UCR	SE X	18	19	20	21	22	23	24	25 29	30 34	35 39	40 44	45 49	50 54	55 59	60 64	65 OV	тот	WHT	BLK	IND	ASN	PAC
MURDER/NONNEG MANSLAUGHTER	01A	М																						
		F																						
MANSLAUGHTER BY NEGLIGENCE	01B	М																						
		F																						
RAPE	02	М																						
		F																						
ROBBERY	03	М																						
		F																						
AGGRAVATED ASSAULT	04	М								3			1	3	1			1	9	9		1		
		F								1									1					
BURGLARY	05	М								4	1		2	1				1	9	12				
		F								1				2					3					
LARCENY	06	М	2		3					11	3	4		4	1	1			29	37	1	2		
		F								4	3		2	1				1	11					
MOTOR VEHICLE THEFT	07	М								4	1								5	6				
		F												1					1					
OTHER ASSAULTS	08	М			2	1		1	1	1	1	1	1	2	1	3			15	16		5		
		F		1						3			1	1					6					
ARSON	09	М																						
		F																						
FORGERY	10	М								1									1	3				
		F			1				1										2					
FRAUD	11	М									1	1							2	4				
		F	1							1									2					
EMBEZZLEMENT	12	М																						
		F																						
STOLEN PROPERTY	13	М																						
		F																						
VANDALISM	14	М								1									1	2				
		F										1							1					
WEAPONS	15	М										1							1	1				
		F																						
PROSTITUTION	16	М																						
		F																						
PROSTITUTION	16a	М																						
		F																						
					I					I				I		I	I							

											18 Ye	ears of	age a	and ov	er									
OLACOIFICATIONS OF		0.5			ı	Г	1		l		GE	Lac	L 40	l 45		l cc	L 60	C.E.			l	RACE		
CLASSIFICATIONS OF OFFENSES	UCR	SE X	18	19	20	21	22	23	24	25 29	30 34	35 39	40 44	45 49	50 54	55 59	60 64	65 OV	тот	WHT	BLK	IND	ASN	PAC
ASSISTING OR PROMOTING	405																							
PROSTITUTION	16b	М																						
PURCHASING		F																						
PROSTITUTION	16c	М																						
SEX OFFENSES		F																						
SEX OFFENSES	17	М																						
DRUG/SALE/MAN		F																						
DRUG/SALE/MAN	180	М									2								2	2				
NARCOTICS		F																						
NARCOTICS	180a										1								1	1				
MARIJUANA		F																						
MARIJUANA	180b										1								1	1				
SYNTHETIC NARC		F																						
SYNTHETIC NARC	180c																							
OTUED ALON MADO		F																						
OTHER/NON-NARC	180d																							
		F																						
DRUG/POSSESSION	185	М								2	1	2	1		2				8	12				
		F						1		1			1	1					4					
NARCOTICS	185e	М								1	1								2	2				
	-	F																						
MARIJUANA	185f	М																						
		F																						
SYNTHETIC NARC	185g	М								1		2	1		2				6	9				
		F						1					1	1					3					
OTHER/NON-NARC	185h																			1				
		F								1									1					
GAMBLING	19	М																						
		F																						
BOOKMAKING	19a	М																						
	_	F																						
NUMBERS	19b	М																						
	_	F																						
OTHER GAMBLING	19c	М																						
	_	F																						
FAMILY/CHILD	20	М																						
		F																						

										A	GE											RACE		
CLASSIFICATIONS OF OFFENSES	UCR	SE X	18	19	20	21	22	23	24	25 29	30 34	35 39	40 44	45 49	50 54	55 59	60 64	65 OV	тот	WHT	BLK	IND	ASN	PAC
DRIVING INFLUENCE	21	М			1	2	2	1		3	8	5	1	3	5	3	3	2	39	47		5		
		F								4	1	1	2	2	2	1			13					
LIQUOR LAWS	22	М			1	1													2	2				
		F																						
DRUNKENNESS	23	М																						
		F																						
DISORDERLY CONDUCT	24	М									2				1				3	5				
		F												1			1		2					
VAGRANCY	25	М																						
		F																						
ALL OTHER	26	М		1	1		1	2	1	4	6		2	2		1	1		22	32	1	6		
		F			1	2			1	3	4	2	1	2				1	17					
SUSPICION	27	М																						
		F																						
HUMAN TRAFFICKING/COMMERCI																								
AL SEX ACTS	30	M																						
HUMAN		F																						
TRAFFICKING/INVOLUNTA RY SERVITUDE	31	М																						
		F																						
TOTAL BY SEX		М	2	1	8	4	3	4	2	34	26	14	8	15	11	8	4	4	148	190	2	19		
		F	1	1	2	2		1	2	18	8	4	7	11	2	1	1	2	63					
GRAND TOTAL			3	2	10	6	3	5	4	52	34	18	15	26	13	9	5	6	211	190	2	19		

					AC	3E						RACE		
CLASSIFICATIONS OF OFFENSES	UCR	SEX	Under 10	10-12	13-14	15	16	17	тот	WHT	BLK	IND	ASN	PAC
MURDER/NONNEG MANSLAUGHTER	01A	М												
		F												
MANSLAUGHTER BY NEGLIGENCE	01B	М												
		F												
RAPE	02	М												
		F												
ROBBERY	03	М												
		F												
AGGRAVATED ASSAULT	04	М												
		F												
BURGLARY	05	М												
		F												
LARCENY	06	М												
		F												
MOTOR VEHICLE THEFT	07	М												
		F												
OTHER ASSAULTS	08	М				1			1	2				
		F		1					1					
ARSON	09	М												
		F												
FORGERY	10	М												
		F												
FRAUD	11	М												
		F												
EMBEZZLEMENT	12	М												
		F												
STOLEN PROPERTY	13	M _												
		F												
VANDALISM	14	M												
WE A DON'S	1.5	F												
WEAPONS	15	М												
DBOSTITI ITION	10	F												
PROSTITUTION	16	M												
DDOSTITI ITION	160	F												
PROSTITUTION	16a	M												
		F	<u> </u>				L							

					AC	3E						RACE		
CLASSIFICATIONS OF OFFENSES	UCR	SEX	Under 10	10-12	13-14	15	16	17	тот	WHT	BLK	IND	ASN	PAC
ASSISTING OR PROMOTING PROSTITUTION	16b	М												
		F												
PURCHASING PROSTITUTION	16c	М												
		F												
SEX OFFENSES	17	М												
		F												
DRUG/SALE/MAN	180	М												
		F												
NARCOTICS	180a	М												
		F												
MARIJUANA	180b	М												
		F												
SYNTHETIC NARC	180c	М												
		F												
OTHER/NON-NARC	180d	М												
		F												
DRUG/POSSESSION	185	М												
		F												
NARCOTICS	185e	М												
		F												
MARIJUANA	185f	М												
		F												
SYNTHETIC NARC	185g	М												
		F												
OTHER/NON-NARC	185h	М												
		F												
GAMBLING	19	М												
		F												
BOOKMAKING	19a	М												
		F												
NUMBERS	19b	М												
		F												
OTHER GAMBLING	19c	М												
		F												
FAMILY/CHILD	20	М												
		F												

					AC	3E						RACE		
CLASSIFICATIONS OF OFFENSES	UCR	SEX	Under 10	10-12	13-14	15	16	17	тот	WHT	BLK	IND	ASN	PAC
DRIVING INFLUENCE	21	М						1	1	1				
		F												
LIQUOR LAWS	22	М												
		F												
DRUNKENNESS	23	М												
		F												
DISORDERLY CONDUCT	24	М												
		F												
VAGRANCY	25	М												
		F												
ALL OTHER	26	М												
		F												
SUSPICION	27	М												
		F												
CURFEW	28	М												
		F												
RUN-AWAYS	29	М												
		F												
HUMAN TRAFFICKING/COMMERCIAL SEX ACTS	30	М												
		F												
HUMAN TRAFFICKING/INVOLUNTARY SERVITUDE	31	М												
		F												
TOTAL BY SEX		М				1		1	2	3				
		F		1					1					
GRAND TOTAL				1		1		1	3	3				<u> </u>

RETURN A - MONTHLY RETURN OF OFFENSES KNOWN TO POLICE

(1)	(2)	(3)	(4)	(5)	(6)
Classification of Offense	Offenses Reported	Unfounded Offenses	Actual Offenses	Offenses Cleared	Juveniles Only
CRIMINAL HOMICIDE					
MURDER/NONNEG MANSLAUGHTER	1		1	1	
MANSLAUGHTER BY NEGLIGENCE	1		1		
TOTAL	2		2	1	
RAPE					
RAPE	45	4	41	17	3
ATTEMPTS TO COMMIT RAPE					
TOTAL	45	4	41	17	3
ROBBERY					
FIREARM	1		1	1	
KNIFE/CUTTING INSTRUMENT	3		3	2	
OTHER DANGEROUS WEAPON	6		6	5	
STRONG-ARM (HANDS, FISTS)	30	3	27	17	
TOTAL	40	3	37	25	
ASSAULT					
FIREARM	17	2	15	10	1
KNIFE OR CUTTING INSTRUMENT	40	1	39	31	2
OTHER DANGEROUS WEAPON	96	6	90	64	3
HANDS, FIST, FEET, AGGRAVATED	43	2	41	27	1
OTHER ASSAULTS - SIMPLE	652	36	616	438	21
TOTAL	848	47	801	570	28
BURGLARY					
FORCIBLE ENTRY	149	2	147	36	1
UNLAWFUL ENTRY - NO FORCE	143	3	140	34	
ATTEMPTED FORCIBLE ENTRY	7		7	1	
TOTAL	299	5	294	71	1
LARCENY-THEFT					
THEFT (EX MOTOR VEHICLE)	1169	44	1125	231	7
TOTAL	1169	44	1125	231	7
MOTOR VEHICLE THEFT					
AUTOS	82	10	72	22	
TRUCKS AND BUSES	54	3	51	20	
OTHER VEHICLES	9	1	8	1	
TOTAL	145	14	131	43	
GRAND TOTAL	2548	117	2431	958	39

PROPERTY STOLEN BY CLASSIFICATION

CLASSIFICATION OF OFFENSES	NUMBER ACTUAL OFFENSES	VALUE OF PROPERTY STOLEN
MURDER/NONNEG MANSLAUGHTER	1	
RAPE	41	
ROBBERY		
HIGHWAY (STREET, ALLEYS, ETC.)	14	\$ 2,678
COMMERCIAL HOUSE	6	\$ 802
GAS OR SERVICE STATION		
CONVENIENCE STORE	2	\$ 350
RESIDENCE	8	\$ 17,360
BANK	3	\$ 843
MISCELLANEOUS	4	\$ 3,003
TOTAL ROBBERY	37	\$ 25,036
BURGLARY		
RESIDENCE (DWELLING)		
NIGHT (6PM-6AM)	45	\$ 175,188
DAY (6AM-6PM)	39	\$ 106,787
UNKNOWN	37	\$ 123,689
NON-RESIDENCE (STORE ETC.)		
NIGHT (6PM-6AM)	102	\$ 234,717
DAY (6AM-6PM)	27	\$ 9,587
UNKNOWN	44	\$ 73,939
TOTAL BURGLARY	294	\$ 723,907
LARCENY-THEFT		
\$200 AND OVER	534	\$ 552,164
\$50 TO \$200	281	\$ 28,370
UNDER \$50	310	\$ 44,439
TOTAL	1125	\$ 624,973
6X. NATURE OF LARCENIES UNDER ITEM 6		
POCKET-PICKING	6	\$ 1,635
PURSE-SNATCHING		
SHOPLIFTING	191	\$ 30,040
FROM MOTOR VEHICLE	241	\$ 160,796
MOTOR VEHICLE PARTS & ACCESSORIES	87	\$ 17,254
BICYCLES	92	\$ 47,465
FROM BUILDING(EX C&H)	202	\$ 175,000
FROM COIN-OP MACHINES	23	\$ 11,692
ALL OTHER	283	\$ 181,091
TOTAL LARCENY	1125	\$ 624,973
MOTOR VEHICLE THEFT	131	\$ 453,903
STOLEN & RECOVERED LOCALLY	129	
STOLEN LOCALLY & RECOVERED OTHER		
TOTAL STOLEN OTHER & RECOVERED LOCAL	129	
STOLEN IN OTHER JURIS & RECOVERED LOCALLY		
TOTAL MOTOR VEHICLE THEFT	131	\$ 453,903
GRAND TOTAL	1629	\$ 1,827,819

PROPERTY BY TYPE AND VALUE

Type of Property	Monetary Value of Property	Stolen in Your Jurisdiction
(1)	STOLEN (2)	RECOVERED (3)
CURRENCY, NOTES, ETC.	\$ 83,465	\$ 665
JEWELRY & PRECIOUS METALS	\$ 135,332	\$ 3,323
CLOTHING AND FURS	\$ 167,230	\$ 14,396
LOCALLY STOLEN MOTOR VEHICLE	\$ 593,300	\$ 542,600
OFFICE EQUIPMENT	\$ 8,898	\$ 1,500
TV, RADIOS, CAMERAS, ETC.	\$ 30,549	\$ 4,270
FIREARMS	\$ 83,909	\$ 20,756
HOUSEHOLD GOODS	\$ 28,362	\$ 5,650
CONSUMABLE GOODS	\$ 31,248	\$ 2,981
LIVESTOCK	\$ 40	
MISCELLANEOUS	\$ 665,486	\$ 92,712
GRAND TOTAL	\$ 1,827,819	\$ 688,853

LAW ENFORCEMENT OFFICERS KILLED OR ASSAULTED

		Ту	pe of V	Veapon				Type	of Assig	ınment			
	Total		Knife or other	Other	Hands, fists,	Two-	One-o	fficer icle	Detect special	tive or assign.	Ot	her	Officer
	assaults by weapon	Firearm	cutting instru- ment	danger -ous weapon	feet, etc.	officer vehicle	Alone	Asst	Alone	Ast	Alone	Asst	assaults cleared
Type of activity	А	В	С	D	Е	F	G	Н	_	J	K	L	М
Responding to disturbance calls (family quarrels, person with firearm, etc.	49	1		2	46		8	41					48
2. Burglaries in progress or pursuing burglary suspects													
3. Robberies in progress or pursuing robbery suspects													
4. Attempting other arrests	7	2		1	4		3	4					6
5. Civil disorder (riot, mass disobedience, etc.)													
6. Handling, transporting, custody of prisoners	2				2		1	1					2
7. Investigating suspicious persons or circumstances	1				1			1					1
8. Ambush – no warning													
9. Mentally deranged	1				1			1					
10. Traffic pursuits and stops	1				1			1					
11. All other	2				2	1		1					2
12. TOTAL (1-11)	63	3		3	57	1	12	50					59
13. Number with person injury	18			1	17								
14. Number without personal injury	45	3		2	40	1							

15. Time of assaults	12 AM	2 AM	4 AM	6 AM	8 AM	10 AM	NOON	2 PM	4 PM	6 PM	8 PM	10 PM	UNK
	12	4		4	1	3	5	5	10	6	8	5	

											18 Ye	ears of	age a	and ov	er				l					
										_	GE											RACE		
CLASSIFICATIONS OF OFFENSES	UCR	SE X	18	19	20	21	22	23	24	25 29	30 34	35 39	40 44	45 49	50 54	55 59	60 64	65 OV	тот	WHT	BLK	IND	ASN	PAC
MURDER/NONNEG MANSLAUGHTER	01A	М																						
		F																						
MANSLAUGHTER BY NEGLIGENCE	01B	М																						
		F																						
RAPE	02	М														1	1		2		1	1		
		F																						
ROBBERY	03	М						1	2	6	1	4			3				17	10		7		1
		F												1					1					
AGGRAVATED ASSAULT	04	М			1	3			2	15	10	8	8	5	4	3	2		61	31	1	46	3	1
		F								3	4	6	4	2		2			21					
BURGLARY	05	М							1	2	1	5	2	2	2				15	11		11		
		F							1	1	1	4							7					
LARCENY	06	М			1	2	3	6	2	28	13	15	9	9	4	4			96	74	7	59	1	
		F		1				2		13	10	8	3	3	2	3			45					
MOTOR VEHICLE THEFT	07	М					1		2	2	6	1	3		1				16	14		6		
		F								1	2	1							4					
OTHER ASSAULTS	08	М	2	5	2	2	4	4	5	47	31	27	18	10	16	6	5	1	185	121	8	128	2	6
		F	2	1	2	2	3	2	2	13	11	11	10	12	6	3			80					
ARSON	09	М																						
		F																						
FORGERY	10	М								1									1	1		1		
		F								1									1					
FRAUD	11	М							2	1	3	2	1	2		1			12	9		8		
		F							2		1			1		1			5					
EMBEZZLEMENT	12	М																					1	
		F										1							1					
STOLEN PROPERTY	13	М											2						2	3		1		
		F							1		1								2					
VANDALISM	14	М	1	2	3				2	9	7	7	5	1		1			38	31	2	23	2	
		F	1						1	7	5	4		1		1			20					
WEAPONS	15	М		1	1		1		3	1	2	2	1	1	1			1	15	13		3		
		F										1							1					
PROOSTITUTION AND COMMERCIALIZED VICE	16	М																						
		F	L^{-}		L^{-}	L^{-}		L^{-}	\bigsqcup	$oxedsymbol{oxedsymbol{oxed}}$	\bigsqcup	L^{-}	$oxedsymbol{oxedsymbol{oxed}}$			L^{-}								
PROSTITUTION	16a	М																						
		F		1																				

									,		18 Ye	ears of	age a	and ov	er									
					_		_				GE			_								RACE		
CLASSIFICATIONS OF OFFENSES	UCR	SE X	18	19	20	21	22	23	24	25 29	30 34	35 39	40 44	45 49	50 54	55 59	60 64	65 OV	тот	WHT	BLK	IND	ASN	PAC
ASSISTING OR PROMOTING																								
PROSTITUTION	16b	M																						
PURCHASING		F																						
PROSTITUTION	16c	М																						
		F																						
SEX OFFENSES	17	М							2		2	1			1	1			7	2		7		
		F									1		1						2					
DRUG/SALE/MAN	180	М								1	1	1		1	1				5	5		1		
		F						1											1					
NARCOTICS	180a	М									1	1		1					3	2		1		
		F																						
MARIJUANA	180b	М																		1				
		F						1											1					
SYNTHETIC NARC	180c	М																						
		F																						
OTHER/NON-NARC	180d	М								1					1				2	2				
		F																						
DRUG/POSSESSION	185	М	2						2	4	5	3		4	4	5	4	1	34	15	2	28		1
		F						1		2	3	2		1		1		2	12					
NARCOTICS	185e	М									1								1	2				
		F								1									1					
MARIJUANA	185f	М	2						2	4	4	3		4	4	5	4	1	33	11	2	28		1
		F	_							1	2			1		1		2	9					
SYNTHETIC NARC	185g										_	_						_	ŭ					
	loog	F																						
OTHER/NON-NARC	185h																			2				
	10311	F						1			1								2	2				
GAMBLING	10							'			'													
	19	M F																						
BOOKMAKING	40																							
	19a	М																						
NUMBERS		F																						
NOWIDENS	19b	M																						
OTHER CAMPUNG		F																						
OTHER GAMBLING	19c	М																						
		F																						
FAMILY/CHILD	20	М																						
		F																						

													ago a									DAGE		
CLASSIFICATIONS OF		SE								25	GE 30	35	40	45	50	55	60	65				RACE		
OFFENSES	UCR	X	18	19	20	21	22	23	24	29	34	39	44	49	54	59	64	ον	тот	WHT	BLK	IND	ASN	PAC
DRIVING INFLUENCE	21	М	2	1	3	11	1	6	4	30	18	17	8	5	7	9	2	4	128	147	4	33	4	2
		F	2	2		2	3	2	2	16	11	4	6	2	5	4	1		62					
LIQUOR LAWS	22	М	7	4	1		1	1	8	19	27	40	24	22	21	28	8	6	217	59	2	207	1	4
		F		1						4	1	8	12	11	8	7	2	2	56					
DRUNKENNESS	23	М																						
		F																						
DISORDERLY CONDUCT	24	М					1		3	7	5	2	5	2	1	3	1		30	17	1	21		1
		F						1		2	3	1	1	2					10					
VAGRANCY	25	М																						
		F																						
ALL OTHER	26	М	2	3	5	3	5	9	14	85	108	75	37	28	35	19	12	4	444	377	23	244	5	7
		F	1		1		1	3	3	46	56	45	20	14	16	5		1	212					
SUSPICION	27	М																						
		F																						
HUMAN TRAFFICKING/COMMERCI																								
AL SEX ACTS	30	М																						
HUMAN		F																						
TRAFFICKING/INVOLUNTA RY SERVITUDE	31	М																						
		F																						
TOTAL BY SEX		М	16	16	17	21	17	27	54	258	240	210	123	92	101	81	35	17	1325	940	51	835	19	23
		F	6	5	3	4	7	12	12	109	110	96	57	50	37	27	3	5	543					
GRAND TOTAL			22	21	20	25	24	39	66	367	350	306	180	142	138	108	38	22	1868	940	51	835	19	23

					AC	3E						RACE		
CLASSIFICATIONS OF OFFENSES	UCR	SEX	Under 10	10-12	13-14	15	16	17	тот	WHT	BLK	IND	ASN	PAC
MURDER/NONNEG MANSLAUGHTER	01A	М												
		F												
MANSLAUGHTER BY NEGLIGENCE	01B	М												
		F												
RAPE	02	М			2	1			3	2		1		
		F												
ROBBERY	03	М												
		F												
AGGRAVATED ASSAULT	04	М			3		3		6	3	1	4		
		F		1		1			2					
BURGLARY	05	М					1	1	2	2				
		F												
LARCENY	06	М			3		3	2	8	6		4	1	
		F				1		2	3					
MOTOR VEHICLE THEFT	07	М												
		F												
OTHER ASSAULTS	08	М		1	5	3	7		16	15		10		1
		F			3	5	1	1	10					
ARSON	09	М		1					1	1				
		F												
FORGERY	10	М												
		F												
FRAUD	11	М					1		1	1				
		F												
EMBEZZLEMENT	12	М						1	1					1
		F												
STOLEN PROPERTY	13	М												
		F												
VANDALISM	14	М	1	1	2				4	3	2	1		
		F			1			1	2					
WEAPONS	15	М		2		3		1	6	2	1	3		
		F												
PROSTITUTION	16	М												
		F												
PROSTITUTION	16a	М												
		F												

	under	io real	s or age	,										
					AC	3E						RACE		
CLASSIFICATIONS OF OFFENSES	UCR	SEX	Under 10	10-12	13-14	15	16	17	тот	WHT	BLK	IND	ASN	PAC
ASSISTING OR PROMOTING PROSTITUTION	16b	М												
		F												
DUDCHASING DEOSTITUTION	160													
PURCHASING PROSTITUTION	16c	М												
		F												
SEX OFFENSES	17	М						1	1	1				
		F												
DRUG/SALE/MAN	180	М					2		2	1		1		
		F												
NARCOTICS	180a	М												
		F												
MARIJUANA	180b	М					2		2	1		1		
MANDONIA	1005									<u>'</u>		, i		
		F												
SYNTHETIC NARC	180c	М												
		F												
OTHER/NON-NARC	180d	М												
		F												
DRUG/POSSESSION	185	М		1		4	3	1	9	7		1	2	1
		F		2					2					
NARCOTICS	185e	М												
		F												
MADUHIANA	4056			4		4	_		0	7		4	0	4
MARIJUANA	185f	М		1		4	3	1	9	7		1	2	1
		F		2					2					
SYNTHETIC NARC	185g	М												
		F												
OTHER/NON-NARC	185h	М												
		F												
GAMBLING	19	М												
		F												
BOOKMAKING	19a	М												
	154	F												
NUMBER OF THE PROPERTY OF THE														
NUMBERS	19b	М												
		F												
OTHER GAMBLING	19c	М												
		F												
FAMILY/CHILD	20	М												
		F												
	•		-											

			3 or age		AC	3E						RACE		
CLASSIFICATIONS OF OFFENSES	UCR	SEX	Under 10	10-12	13-14	15	16	17	тот	WHT	BLK	IND	ASN	PAC
DRIVING INFLUENCE	21	М					1	1	2	2	1			
		F						1	1					
LIQUOR LAWS	22	М					1		1	2		1	1	
		F				1	2		3					
DRUNKENNESS	23	М												
		F												
DISORDERLY CONDUCT	24	М												
		F												
VAGRANCY	25	М												
		F												
ALL OTHER	26	М				1	3	6	10	11	1	2		
		F			2	1		1	4					
SUSPICION	27	М												
		F												
CURFEW	28	М												
		F												
RUN-AWAYS	29	М												
		F												
HUMAN TRAFFICKING/COMMERCIAL SEX ACTS	30	М												
		F												
HUMAN TRAFFICKING/INVOLUNTARY SERVITUDE	31	М												
		F												
TOTAL BY SEX		М	1	6	15	12	25	14	73	59	6	28	4	3
		F		3	6	9	3	6	27					
GRAND TOTAL			1	9	21	21	28	20	100	59	6	28	4	3

MONTHLY RETURN OF ARSON OFFENSES KNOWN TO LAW ENFORCEMENT

1	2	3	4	5	6	7	8
PROPERTY CLASSIFICATION	Offenses Reported or Known to Police (Include Unfounded and attempts)	Unfounded, i.e. False or Baseless Complaints	Number of Actual Offenses (Column 2 Minus Column 3) (Include Attempts)	Total Offenses Cleared by Arrest or Exceptional Means (Include Column 6)	Number of Clearances Involving Only Persons Under 18 Years of Age	Offenses Where Structures Uninhabited, Abandoned, or not Normally in Use	Estimated Value of Property Damage
STRUCTURAL							
A. Single Occupancy Residential: Houses, Townhouses, Duplexes, etc.							
B. Other Residential: Apartments, Tenements, Flats, Hotels, Motels, Inns, Dormitories, Boarding Houses, etc.	2		2				\$26,000
C. Storage: Barns, Garages, Warehouses, etc.							
D. Industrial/Manufacturing:							
E. Other Commercial: Stores, Restaurants, Offices, etc.							
F. Community/Public: Churches, Jails, Schools, Colleges, Hosptials, etc.	1		1	1			\$10,000
G. All Other Structure: Out Buildings, Monuments, Buildings Under Constructions, etc.							
TOTAL STRUCTURAL	3		3	1			\$36,000
MOBILE							
H. Motor Vehicles: Automoblies, Trucks, Buses, Motorcycles, etc. UCR Definition	3	1	2				\$500
I. Other Mobile Property: Trailers, Recreational Vehicles, Airplanes, Boats, etc.							
TOTAL MOBILE	3	1	2				\$500
OTHER							
J. TOTAL OTHER Crops, Timber, Fences, Signs, etc.							
TOTAL OTHER							
GRAND TOTAL	6	1	5	1			\$36,500

RETURN A - MONTHLY RETURN OF OFFENSES KNOWN TO POLICE

(1)	(2)	(3)	(4)	(5)	(6)
Classification of Offense	Offenses Reported	Unfounded Offenses	Actual Offenses	Offenses Cleared	Juveniles Only
CRIMINAL HOMICIDE					
MURDER/NONNEG MANSLAUGHTER	1		1	1	
MANSLAUGHTER BY NEGLIGENCE					
TOTAL	1		1	1	
RAPE					
RAPE	24	5	19	6	4
ATTEMPTS TO COMMIT RAPE					
TOTAL	24	5	19	6	4
ROBBERY					
FIREARM					
KNIFE/CUTTING INSTRUMENT	1		1	1	
OTHER DANGEROUS WEAPON					
STRONG-ARM (HANDS, FISTS)					
TOTAL	1		1	1	
ASSAULT					
FIREARM	7		7	7	
KNIFE OR CUTTING INSTRUMENT	5		5	4	1
OTHER DANGEROUS WEAPON	17	1	16	8	3
HANDS, FIST, FEET, AGGRAVATED	14	1	13	10	
OTHER ASSAULTS - SIMPLE	151	14	137	80	1
TOTAL	194	16	178	109	5
BURGLARY					
FORCIBLE ENTRY	36		36	9	
UNLAWFUL ENTRY - NO FORCE	11		11	5	
ATTEMPTED FORCIBLE ENTRY	2		2		
TOTAL	49		49	14	
LARCENY-THEFT					
THEFT (EX MOTOR VEHICLE)	483	21	462	147	2
TOTAL	483	21	462	147	2
MOTOR VEHICLE THEFT					
AUTOS	40	3	37	11	1
TRUCKS AND BUSES	7	1	6	2	
OTHER VEHICLES	7		7	1	
TOTAL	54	4	50	14	1
GRAND TOTAL	806	46	760	292	12

PROPERTY STOLEN BY CLASSIFICATION

CLASSIFICATION OF OFFENSES	NUMBER ACTUAL OFFENSES	VALUE OF PROPERTY STOLEN
MURDER/NONNEG MANSLAUGHTER	1	
RAPE	19	
ROBBERY		
HIGHWAY (STREET, ALLEYS, ETC.)		
COMMERCIAL HOUSE	1	
GAS OR SERVICE STATION		
CONVENIENCE STORE		
RESIDENCE		
BANK		
MISCELLANEOUS		
TOTAL ROBBERY	1	
BURGLARY		
RESIDENCE (DWELLING)		
NIGHT (6PM-6AM)	8	\$ 36,590
DAY (6AM-6PM)	12	\$ 10,397
UNKNOWN		
NON-RESIDENCE (STORE ETC.)		
NIGHT (6PM-6AM)	8	\$ 230
DAY (6AM-6PM)	21	\$ 16,874
UNKNOWN		
TOTAL BURGLARY	49	\$ 64,091
LARCENY-THEFT		
\$200 AND OVER	68	\$ 87,314
\$50 TO \$200	59	\$ 5,527
UNDER \$50	335	\$ 1,361
TOTAL	462	\$ 94,202
6X. NATURE OF LARCENIES UNDER ITEM 6		
POCKET-PICKING	1	\$ 500
PURSE-SNATCHING	9	\$ 7,805
SHOPLIFTING	206	\$ 13,818
FROM MOTOR VEHICLE	48	\$ 38,093
MOTOR VEHICLE PARTS & ACCESSORIES	16	\$ 1,189
BICYCLES	16	\$ 4,840
FROM BUILDING(EX C&H)	73	\$ 14,816
FROM COIN-OP MACHINES	2	
ALL OTHER	91	\$ 13,141
TOTAL LARCENY	462	\$ 94,202
MOTOR VEHICLE THEFT	50	\$ 145,988
STOLEN & RECOVERED LOCALLY	15	
STOLEN LOCALLY & RECOVERED OTHER	2	
TOTAL STOLEN OTHER & RECOVERED LOCAL	17	
STOLEN IN OTHER JURIS & RECOVERED LOCALLY	4	
TOTAL MOTOR VEHICLE THEFT	50	\$ 145,988
GRAND TOTAL	582	\$ 304,281

PROPERTY BY TYPE AND VALUE

Type of Property	Monetary Value of Property	Stolen in Your Jurisdiction
(1)	STOLEN (2)	RECOVERED (3)
CURRENCY, NOTES, ETC.	\$ 2,174	\$ 93
JEWELRY & PRECIOUS METALS	\$ 9,400	\$ 1,700
CLOTHING AND FURS	\$ 1,351	\$ 309
LOCALLY STOLEN MOTOR VEHICLE	\$ 138,040	\$ 112,300
OFFICE EQUIPMENT	\$ 7,724	\$ 3,800
TV, RADIOS, CAMERAS, ETC.	\$ 1,967	
FIREARMS	\$ 2,415	
HOUSEHOLD GOODS	\$ 375	
CONSUMABLE GOODS	\$ 16,368	\$ 1,203
LIVESTOCK		
MISCELLANEOUS	\$ 124,467	\$ 43,053
GRAND TOTAL	\$ 304,281	\$ 162,458

LAW ENFORCEMENT OFFICERS KILLED OR ASSAULTED

		Ту	pe of V	/eapon				Туре	of Assig	ınment			
	Total assaults by weapon	Firearm	Knife or other cutting instru- ment	Other danger -ous weapon	Hands, fists, feet, etc.	Two- officer vehicle	One-o veh Alone		Detect special Alone		Oti	ner Asst	Officer assaults cleared
Type of activity	A	В	С	D	Е	F	G	Н	I	J	K	L	М
Responding to disturbance calls (family quarrels, person with firearm, etc.													
2. Burglaries in progress or pursuing burglary suspects													
3. Robberies in progress or pursuing robbery suspects													
4. Attempting other arrests													
5. Civil disorder (riot, mass disobedience, etc.)													
6. Handling, transporting, custody of prisoners	1				1			1					1
7. Investigating suspicious persons or circumstances													
8. Ambush – no warning													
9. Mentally deranged													
10. Traffic pursuits and stops													
11. All other													
12. TOTAL (1-11)	1				1			1					1
13. Number with person injury													
14. Number without personal injury	1				1								
15. Time of assaults	12 AM	2 AM	4 AM	6 AM	8 AM	10 AM	NOON	2 PM	4 PM	6 PM	8 PM	10 PM	UNK

15. Time of assaults	12 AM	2 AM	4 AM	6 AM	8 AM	10 AM	NOON	2 PM	4 PM	6 PM	8 PM	10 PM	UNK
							1						

											18 Ye	ears of	age a	and ov	er									
										_	GE											RACE		
CLASSIFICATIONS OF OFFENSES	UCR	SE X	18	19	20	21	22	23	24	25 29	30 34	35 39	40 44	45 49	50 54	55 59	60 64	65 OV	тот	WHT	BLK	IND	ASN	PAC
MURDER/NONNEG MANSLAUGHTER	01A	М									1								1	1				
		F																						
MANSLAUGHTER BY NEGLIGENCE	01B	М																						
		F																						
RAPE	02	М	1																1	1				
		F																						
ROBBERY	03	М		1		1													2	1		1		
		F																						
AGGRAVATED ASSAULT	04	М					1	2		4		2	1			1		1	12	12		3		
		F	1									1						1	3					
BURGLARY	05	М	1							3		2	1		3				10	8		6		
		F	1								2			1					4					
LARCENY	06	М	3	1		4	6		4	15	10	19	10	1	3	3	1	1	81	111		26		
		F	1			1	1	3		19	16	5	3	2	3	1	1		56					
MOTOR VEHICLE THEFT	07	М		1	1			2		2	1	2	2						11	9		3		
		F												1					1					
OTHER ASSAULTS	08	М		2		1	1		1	5	4	4	5	4	1		2		30	26	2	18	1	
		F	2	1					1	2	4	4		2		1			17					
ARSON	09	М																						
		F																						
FORGERY	10	М																		1				
		F											1						1					
FRAUD	11	M																						
		F																						
EMBEZZLEMENT	12	M																						
		F																						
STOLEN PROPERTY	13	М													1				1	1				
		F																						
VANDALISM	14	М		2					1	3	3	1		1		2	1		14	15		7		
		F	2							2	1	2	1						8					
WEAPONS	15	М	3			2		1		1	1			1					9	7		2		
PROOSTITUTION AND		F																						
COMMERCIALIZED VICE	16	М																						
		F																						
PROSTITUTION	16a	М																						
		F																						

										JLX F	18 Ye	ears of	age a	and ov	er									
										A	\GE											RACE		
CLASSIFICATIONS OF OFFENSES	UCR	SE X	18	19	20	21	22	23	24	25 29	30 34	35 39	40 44	45 49	50 54	55 59	60 64	65 OV	тот	WHT	BLK	IND	ASN	PAC
ASSISTING OR PROMOTING PROSTITUTION	16b	М																						
		F																						
PURCHASING	40																							
PROSTITUTION	16c	М																						
SEX OFFENSES		F																	,					
OLX OF LINES	17	М										1							1			1		
DRUG/SALE/MAN	100	F								4	4								2	2		4		
	180	М								1	1								2	2		1		
NARCOTICS	180a	F									1								1					
	160a	M F																						
MARIJUANA	180b	М																						
	1000	F																						
SYNTHETIC NARC	180c									1	1								2	2		1		
	1000	F								'	1								1			'		
OTHER/NON-NARC	180d										'								'					
	1000	F																						
DRUG/POSSESSION	185	М	4	4		2	1			2	6	1	2			1			23	36	1	1		
	105	F	1	2	1		'			3	2	2	2	1	1				15	. 30	'	'		
NARCOTICS	185e		'	2	'					J				'	'				10					
	1000	F																						
MARIJUANA	185f	М	3	2						1									6	10				
	1001		1		1					<u> </u>									4	10				
SYNTHETIC NARC	185g		1	2	'						2		2						5	7	1	1		
	loog	F								1	1	2	_						4		·	·		
OTHER/NON-NARC	185h			2		2	1			1	4	1				1			12	19				
	100	F		_		_				2	1	·	2	1	1				7					
GAMBLING	19	М											_						,					
		F																						
BOOKMAKING	19a	М																						
		F																						
NUMBERS	19b	М																						
		F																						
OTHER GAMBLING	19c	М																						
		F																						
FAMILY/CHILD	20	М											1						1	2		1		
		F									1			1					2					
L	1		<u> </u>	1			<u> </u>		ı	ı	<u> </u>	1							_					

										10 10	u10 01	age a	ina ov	·.									
									Α	GE											RACE		
UCR	SE X	18	19	20	21	22	23	24	25 29	30 34	35 39	40 44	45 49	50 54	55 59	60 64	65 OV	тот	WHT	BLK	IND	ASN	PAC
21	М		1	1	1	1	1	3	4	3	6	2	3	1	2	1		30	41	1	10		
	F	1		1		1	1	2		5	4		2	2	1		2	22					
22	М																						
	F																						
23	М																						
	F																						
24	М					1			1				1		2			5	4		2		
	F										1							1					
25	М																						
	F																						
26	М	2	4	1	4	3	2	4	24	23	18	13	6	10	5	7		126	148		42	1	
	F	2					3	12	13	20	9	1	2	1	1		1	65					
27	М																						
	F																						
30	М																						
31	M																						
	М	14	16	3	15	14	8	13	65	53	56	37	17	19	16	12	2	360	426	4	124	2	
	F															1	4						
		25	19	5	16	16	15	28	104	105	84	45	29	26	20	13	6	556	426	4	124	2	
	21 22 23 24 25 26	UCR X 21 M F F 23 M F F 24 M F M F M F F 30 M F M F M F M M F M F M F M F M F M M	UCR X 18 21 M	UCR X 18 19 21 M 1 1 22 M I 1 23 M I I 24 M I I 25 M I I 26 M 2 4 F 2 I 30 M I F I I 31 M I I F I I I I I I I I I I I I I I I I I I I I I I I I I I I I I I I I I I I I I I I I I I I I I I I I I I I<	UCR X 18 19 20 21 M I I I 22 M I I I 23 M I I I 24 M I I I 25 M I I I 26 M I I I 27 M I I I 30 M I I I 30 M I I I 31 I I I	UCR X 18 19 20 21 21 M 1 1 1 22 M I I I 23 M I I I 24 M I I I 25 M I I I I 26 M I I I I 26 M I I I I 27 M I I I I 30 M I I I I 30 M I I I I 31 M I I I I I 31 M I	UCR X 18 19 20 21 22 1 1 1 1 1 1 1 1 1 1 1 1 1 1 1 1 1 1 1 1 1 1 1 1 2 M 1 1 1 1 1 2 M 1	UCR X 18 19 20 21 22 23 21 M 1 <t< td=""><td>UCR X 18 19 20 21 22 23 24 21 M I 1 1 1 1 1 3 22 M I <t< td=""><td>UCR XE 18 19 20 21 22 23 24 29 21 M 1 1 1 1 1 1 3 4 22 M 1 1 1 1 1 2 1 22 M 1 1 1 1 2 1 3 M 1 1 1 1 2 1 4 M 1 1 1 1 2 1 2 M 1</td><td>UCR SE 18 19 20 21 22 23 24 25 30 21 M 1 1 1 1 1 1 3 4 29 30 21 M 1 1 1 1 1 3 4 3 22 M 1 1 1 1 1 1 2 1 5 22 M 1 1 1 1 2 1 5 23 M 1</td><td>UCK Residual 18 19 20 21 22 23 24 25 34 35 21 M 10 1 1 1 1 1 3 24 25 34 35 22 M 1 1 1 1 1 1 2 1 5 4 22 M 1</td><td>UCR SE 19 20 21 22 23 24 25 34 35 404 21 M I 11 11 11 1 1 2 23 24 25 34 35 40 21 M I 1 1 1 1 2 5 4 2 22 M I I 1 1 2 I 5 4 1 23 M I</td><td>OCK 38 19 20 21 22 23 24 25 34 35 44 45 21 M 7 1</td><td>UCR SE 18 19 20 21 22 23 24 25 34 35 40 45 56 21 M </td><td> Note</td><td>UCR 54 18 19 20 21 22 23 24 25 34 35 44 45 54 55 66 21 18 19 20 21 22 23 34 35 40 45 50 56 64 21 18 1 10 1</td><td> Note</td><td> Note 1</td><td> Note</td><td> Note</td><td> Note</td><td> Note</td></t<></td></t<>	UCR X 18 19 20 21 22 23 24 21 M I 1 1 1 1 1 3 22 M I <t< td=""><td>UCR XE 18 19 20 21 22 23 24 29 21 M 1 1 1 1 1 1 3 4 22 M 1 1 1 1 1 2 1 22 M 1 1 1 1 2 1 3 M 1 1 1 1 2 1 4 M 1 1 1 1 2 1 2 M 1</td><td>UCR SE 18 19 20 21 22 23 24 25 30 21 M 1 1 1 1 1 1 3 4 29 30 21 M 1 1 1 1 1 3 4 3 22 M 1 1 1 1 1 1 2 1 5 22 M 1 1 1 1 2 1 5 23 M 1</td><td>UCK Residual 18 19 20 21 22 23 24 25 34 35 21 M 10 1 1 1 1 1 3 24 25 34 35 22 M 1 1 1 1 1 1 2 1 5 4 22 M 1</td><td>UCR SE 19 20 21 22 23 24 25 34 35 404 21 M I 11 11 11 1 1 2 23 24 25 34 35 40 21 M I 1 1 1 1 2 5 4 2 22 M I I 1 1 2 I 5 4 1 23 M I</td><td>OCK 38 19 20 21 22 23 24 25 34 35 44 45 21 M 7 1</td><td>UCR SE 18 19 20 21 22 23 24 25 34 35 40 45 56 21 M </td><td> Note</td><td>UCR 54 18 19 20 21 22 23 24 25 34 35 44 45 54 55 66 21 18 19 20 21 22 23 34 35 40 45 50 56 64 21 18 1 10 1</td><td> Note</td><td> Note 1</td><td> Note</td><td> Note</td><td> Note</td><td> Note</td></t<>	UCR XE 18 19 20 21 22 23 24 29 21 M 1 1 1 1 1 1 3 4 22 M 1 1 1 1 1 2 1 22 M 1 1 1 1 2 1 3 M 1 1 1 1 2 1 4 M 1 1 1 1 2 1 2 M 1	UCR SE 18 19 20 21 22 23 24 25 30 21 M 1 1 1 1 1 1 3 4 29 30 21 M 1 1 1 1 1 3 4 3 22 M 1 1 1 1 1 1 2 1 5 22 M 1 1 1 1 2 1 5 23 M 1	UCK Residual 18 19 20 21 22 23 24 25 34 35 21 M 10 1 1 1 1 1 3 24 25 34 35 22 M 1 1 1 1 1 1 2 1 5 4 22 M 1	UCR SE 19 20 21 22 23 24 25 34 35 404 21 M I 11 11 11 1 1 2 23 24 25 34 35 40 21 M I 1 1 1 1 2 5 4 2 22 M I I 1 1 2 I 5 4 1 23 M I	OCK 38 19 20 21 22 23 24 25 34 35 44 45 21 M 7 1	UCR SE 18 19 20 21 22 23 24 25 34 35 40 45 56 21 M	Note	UCR 54 18 19 20 21 22 23 24 25 34 35 44 45 54 55 66 21 18 19 20 21 22 23 34 35 40 45 50 56 64 21 18 1 10 1	Note	Note 1	Note	Note	Note	Note

					AC	3E						RACE		
CLASSIFICATIONS OF OFFENSES	UCR	SEX	Under 10	10-12	13-14	15	16	17	тот	WHT	BLK	IND	ASN	PAC
MURDER/NONNEG MANSLAUGHTER	01A	М												
		F												
MANSLAUGHTER BY NEGLIGENCE	01B	М												
		F												
RAPE	02	М		1					1	1				
		F												
ROBBERY	03	М												
		F												
AGGRAVATED ASSAULT	04	М			1			1	2	2				
		F												
BURGLARY	05	М						1	1	1				
		F												
LARCENY	06	М						1	1	1		1		
		F						1	1					
MOTOR VEHICLE THEFT	07	М												
		F												
OTHER ASSAULTS	08	М												
		F												
ARSON	09	М												
		F												
FORGERY	10	М				1			1	1				
		F												
FRAUD	11	М												
		F												
EMBEZZLEMENT	12	М												
		F												
STOLEN PROPERTY	13	М												
		F												
VANDALISM	14	М												
		F												
WEAPONS	15	М												
		F												
PROSTITUTION	16	М												
		F												
PROSTITUTION	16a	М												
		F												

					AC	3E						RACE		
CLASSIFICATIONS OF OFFENSES	UCR	SEX	Under 10	10-12	13-14	15	16	17	тот	WHT	BLK	IND	ASN	PAC
ASSISTING OR PROMOTING PROSTITUTION	16b	М												
		F												
PURCHASING PROSTITUTION	16c	М												
		F												
SEX OFFENSES	17	М												
		F												
DRUG/SALE/MAN	180	М												
		F												
NARCOTICS	180a	М												
		F												
MARIJUANA	180b	М												
		F												
SYNTHETIC NARC	180c	М												
		F												
OTHER/NON-NARC	180d	М												
		F												
DRUG/POSSESSION	185	М			1	1			2	3				
		F			1				1					
NARCOTICS	185e	М												
		F												
MARIJUANA	185f	М			1	1			2	3				
		F			1				1					
SYNTHETIC NARC	185g	М												
		F												
OTHER/NON-NARC	185h	М												
		F												
GAMBLING	19	М												
		F												
BOOKMAKING	19a	М												
		F												
NUMBERS	19b	М												
		F												
OTHER GAMBLING	19c	M												
		F												
FAMILY/CHILD	20	М												
		F												

					AC	3E						RACE		
CLASSIFICATIONS OF OFFENSES	UCR	SEX	Under 10	10-12	13-14	15	16	17	тот	WHT	BLK	IND	ASN	PAC
DRIVING INFLUENCE	21	М												
		F												
LIQUOR LAWS	22	М												
		F												
DRUNKENNESS	23	М												
		F												
DISORDERLY CONDUCT	24	М												
		F												
VAGRANCY	25	М												
		F												
ALL OTHER	26	М												
		F												
SUSPICION	27	М												
		F												
CURFEW	28	М												
		F												
RUN-AWAYS	29	М												
		F												
HUMAN TRAFFICKING/COMMERCIAL SEX ACTS	30	М												
		F												
HUMAN TRAFFICKING/INVOLUNTARY SERVITUDE	31	М												
		F												
TOTAL BY SEX		М		1	2	2		3	8	9		1		
		F			1			1	2					
GRAND TOTAL				1	3	2		4	10	9		1		

RETURN A - MONTHLY RETURN OF OFFENSES KNOWN TO POLICE

(1)	(2)	(3)	(4)	(5)	(6)
Classification of Offense	Offenses Reported	Unfounded Offenses	Actual Offenses	Offenses Cleared	Juveniles Only
CRIMINAL HOMICIDE					
MURDER/NONNEG MANSLAUGHTER	1		1	1	
MANSLAUGHTER BY NEGLIGENCE					
TOTAL	1		1	1	
RAPE					
RAPE	6		6	1	
ATTEMPTS TO COMMIT RAPE					
TOTAL	6		6	1	
ROBBERY					
FIREARM					
KNIFE/CUTTING INSTRUMENT					
OTHER DANGEROUS WEAPON					
STRONG-ARM (HANDS, FISTS)	5	1	4	2	
TOTAL	5	1	4	2	
ASSAULT					
FIREARM	2	1	1	1	
KNIFE OR CUTTING INSTRUMENT	4		4	2	
OTHER DANGEROUS WEAPON	6		6	6	1
HANDS, FIST, FEET, AGGRAVATED	3		3	3	
OTHER ASSAULTS - SIMPLE	96		96	92	7
TOTAL	111	1	110	104	8
BURGLARY					
FORCIBLE ENTRY	15		15	11	
UNLAWFUL ENTRY - NO FORCE	23		23	3	
ATTEMPTED FORCIBLE ENTRY					
TOTAL	38		38	14	
LARCENY-THEFT					
THEFT (EX MOTOR VEHICLE)	351	3	348	104	13
TOTAL	351	3	348	104	13
MOTOR VEHICLE THEFT					
AUTOS	10		10	5	3
TRUCKS AND BUSES	6	1	6	4	3
OTHER VEHICLES	8		8	3	3
TOTAL	24	1	24	12	9
GRAND TOTAL	536	5	531	238	30

PROPERTY STOLEN BY CLASSIFICATION

BANK MISCELLANEOUS TOTAL ROBBERY 4 \$1,50 BURGLARY RESIDENCE (DWELLING) NIGHT (6PM-6AM) 8 \$5,14 DAY (6AM-6PM) 10 \$4,87 UNKNOWN 10 \$40,81 NON-RESIDENCE (STORE ETC.) NIGHT (6PM-6AM) 11 \$36,53 DAY (6AM-6PM) 11 TOTAL BURGLARY 38 \$6,73 LARCENY-THEFT \$200 AND OVER 156 \$172,05 \$50 TO \$200 93 \$9,89 UNDER \$50 99 \$2,06 UNDER \$50 99 \$2,06 SOLINGER \$50 99 99 99 99 99 99 99 99 99 99 99 99 99	CLASSIFICATION OF OFFENSES	NUMBER ACTUAL OFFENSES	VALUE OF PROPERTY STOLEN
ROBBERY HIGHWAY (STREET, ALLEYS, ETC.) COMMERCIAL HOUSE GAS OR SERVICE STATION CONVENIENCE STORE RESIDENCE 1 1 \$1,50 BANK MISCELLANEOUS TOTAL ROBBERY 4 \$1,50 BURGLARY RESIDENCE (DWELLING) NIGHT (6PM-6AM) DAY (6AM-6PM) 10 \$4,87 UNKNOWN 4 \$40,81 NON-RESIDENCE (STORE ETC.) NIGHT (6PM-6AM) 11 \$36,53 DAY (6AM-6PM) 12 UNKNOWN 13 \$40,64 UNKNOWN 14 \$36,53 DAY (6AM-6PM) 15 \$70,05 DAY (6AM-6PM) 16 \$172,05 DAY (6AM-6PM) 17 UNKNOWN 18 \$10,00 DAY (6AM-6PM) 19 \$16,61 DAY (6AM-6PM) 10 \$1,00 DAY (6AM-6PM) 11 \$30,00 DAY (6AM-6PM) 11 \$30,00 DAY (6AM-6PM) 11 \$30,00 DAY (6AM-6PM) 11 \$30,00 DAY (6AM-6PM) 12 \$30,00 DAY (6AM-6PM) 13 \$36,53 DAY (6AM-6PM) 14 \$36,53 DAY (6AM-6PM) 15 \$172,05 DAY (6AM-6PM) 16 \$172,05 DAY (6AM-6PM) 17 \$30,00 DAY (6AM-6PM) 18 \$183,95 DAY (6AM-6PM) 19 \$16,61 DAY (6AM-6PM) 19 \$16,61 DAY (6AM-6PM) 10 \$1,00 DAY (6AM-6PM) 11 \$30,00 DAY (6AM-6PM) 11 \$30,00 DAY (6AM-6PM) 12 \$30,00 DAY (6AM-6PM) 13 \$30,00 DAY (6AM-6PM) 14 \$30,00 DAY (6AM-6PM) 15 \$172,05 DAY (6AM-6PM) 16 \$172,05 DAY (6AM-6PM) 17 \$30,00 DAY (6AM-6PM) 18 \$183,95 DAY (6AM-6PM) 19 \$16,61 DAY (6AM-6PM) 10 \$10,00 DAY (6AM-6PM) 10 \$1,00 DAY (6AM	MURDER/NONNEG MANSLAUGHTER	1	
HIGHWAY (STREET, ALLEYS, ETC.) COMMERCIAL HOUSE CASA OR SERVICE STATION CONVENIENCE STORE 1 \$1,50 RESIDENCE 1 \$1,50 BANK	RAPE	6	
COMMERCIAL HOUSE GAS OR SERVICE STATION CONVENIENCE STATION RESIDENCE BANK MISCELLANEOUS TOTAL ROBBERY BURGLARY RESIDENCE (DWELLING) NIGHT (GPM-6AM) DAY (6AM-6PM) 10 \$4.87 UNKNOWN 10 10 \$4.87 UNKNOWN 11 4 \$36.53 DAY (6AM-6PM) 11 4 \$36.53 DAY (6AM-6PM) 11 1 \$36.53 DAY (6AM-6PM) 12 1 1 \$36.53 DAY (6AM-6PM) 13 1 \$36.53 DAY (6AM-6PM) 14 1 \$36.53 DAY (6AM-6PM) 15 16 16 \$172.05 DAY (6AM-6PM) 16 16 \$172.05 DAY (6AM-6PM) 17 1 \$36.53 DAY (6AM-6PM) 18 183.99 DAY (6AM-6PM) 19 1 \$36.53 DAY (6AM-6PM) 10 1 \$36.53 DAY (ROBBERY		
GAS OR SERVICE STATION CONVENIENCE STORE RESIDENCE BANK MISCELLANEOUS TOTAL ROBBERY BURGLARY RESIDENCE (DWELLING) NIGHT (6PM-6AM) DAY (6AM-6PM) UNKNOWN 10 \$4,87 NIGHT (6PM-6AM) DAY (6AM-6PM) 11 \$30,53 DAY (6AM-6PM) 12 \$36,53 DAY (6AM-6PM) 14 \$36,53 DAY (6AM-6PM) 15 UNKNOWN 16 \$4,87 TOTAL BURGLARY S50 TO \$200 TOTAL S60 X. NATURE OF LARCENIES UNDER ITEM 6 POCKET-PICKING POCKET-PICKING SHOPLIFTING SHOPLIF	HIGHWAY (STREET, ALLEYS, ETC.)		
CONVENIENCE STORE RESIDENCE BANK MISCELLANEOUS 2 TOTAL ROBBERY 4 \$1,50 BURGLARY RESIDENCE (DWELLING) NIGHT (BPM-6AM) DAY (6AM-6PM) 10 \$4,87 UNKNOWN 10 NON-RESIDENCE (STORE ETC.) NIGHT (BPM-6AM) DAY (6AM-6PM) 11 UNKNOWN 14 \$36,53 DAY (6AM-6PM) 15 UNKNOWN 16 TOTAL BURGLARY 38 \$87,36 LARCENY-THEFT \$200 AND OVER 550 TO \$200 93 \$9,88 UNDER \$50 99 \$2,05 \$6X. NATURE OF LARCENIES UNDER ITEM 6 POCKET-PICKING PURSE-SNATCHING SHOPLIFTING 97 \$16,61 FROM MOTOR VEHICLE PARTS & ACCESSORIES 36 BICYCLES MOTOR VEHICLE PARTS & ACCESSORIES 31 BICYCLES FROM BUILDING(EX C&H) FROM COIN-OP MACHINES ALL OTHER MOTOR VEHICLE THEFT 24 STOLEN & RECOVERED LOCALLY STOLEN IN OTHER JURIS & RECOVERED LOCAL TOTAL STOLEN IN OTHER JURIS & RECOVERED LOCALLY TOTAL STOLEN OTHER THEFT 24 \$194,17 STOLEN IN OTHER JURIS & RECOVERED LOCALLY TOTAL MOTOR VEHICLE THEFT 24 \$194,17	COMMERCIAL HOUSE		
RESIDENCE 1 1 \$1,50 BANK MISCELLANEOUS 2 TOTAL ROBBERY 4 \$1,50 BURGLARY RESIDENCE (DWELLING) NICHT (6PM-6AM) 8 \$5,14 DAY (6AM-6PM) 10 \$4,87 UNKNOWN 4 \$4,081 NON-RESIDENCE (STORE ETC.) NIGHT (6PM-6AM) 11 \$36,53 DAY (6AM-6PM) 11 UNKNOWN 11 1 UNKNOWN 11 1 TOTAL BURGLARY 38 \$87,36 LARCENY-THEFT 200 AND OVER 156 \$172,05 S50 TO \$200 99 \$2,00 UNDER \$50 99 \$2,00 UNDER \$50 99 \$2,00 SOLAND OVER 156 \$183,99 BOX. NATURE OF LARCENIES UNDER ITEM 6 POCKET-PICKING 1 \$32 PURSE-SINATCHING SHOPLIFTING 97 \$16,61 FROM MOTOR VEHICLE AT \$3 \$25,68 MOTOR VEHICLE PARTS & ACCESSORIES 3 \$9,30 BICYCLES 25 \$7,83 FROM BUILDING(EX C&H) 108 \$94,00 FROM COIN-OP MACHINES 2 \$1,06 ALL OTHER 69 \$37,54 STOLEN & RECOVERED LOCALLY STOLEN LOCALLY & RECOVERED LOCALLY STOLEN IN OTHER JURIS & RECOVERED LOCALLY STOLEN IN OTHER JURIS & RECOVERED LOCALLY STOLEN IN OTHER JURIS & RECOVERED LOCALLY TOTAL MOTOR VEHICLE THEFT 24 \$194,17	GAS OR SERVICE STATION		
BANK MISCELLANEOUS TOTAL ROBBERY 4 \$1,50 BURGLARY RESIDENCE (DWELLING) NIGHT (6PM-6AM)	CONVENIENCE STORE	1	
MISCELLANEOUS 2	RESIDENCE	1	\$ 1,500
TOTAL ROBBERY 4	BANK		
BURGLARY RESIDENCE (DWELLING) NIGHT (6PM-6AM) A \$ \$ \$,5,14 DAY (6AM-6PM) 10 \$ 4,87 UNKNOWN 4 \$ 40,81 NON-RESIDENCE (STORE ETC.) NIGHT (6PM-6AM) 11 \$ 36,53 NON-RESIDENCE (STORE ETC.) NIGHT (6PM-6AM) 12 UNKNOWN 13 TOTAL BURGLARY 14 \$ 36,53 LARCENY-THEFT \$200 AND OVER \$50 TO \$200 93 \$ 9,88 UNDER \$50 99 \$ 2,05 \$50 TO \$200 99 \$ 2,05 \$6X. NATURE OF LARCENIES UNDER ITEM 6 POCKET-PICKING POCKET-PICKING POCKET-PICKING SHOPLIFTING SHOPLIFTING FROM MOTOR VEHICLE 43 \$ 25,68 MOTOR VEHICLE PARTS & ACCESSORIES BICYCLES FROM BUILDING(EX C&H) FROM COIN-OP MACHINES ALL OTHER TOTAL LARCENY 34 \$ 183,99 MOTOR VEHICLE THEFT TOTAL LARCENY 34 \$ 184,17 STOLEN & RECOVERED LOCALLY STOLEN IN OTHER JURIS & RECOVERED LOCALLY TOTAL MOTOR VEHICLE THEFT 24 \$ 194,17 TOTAL STOLEN IN OTHER JURIS & RECOVERED LOCALLY TOTAL MOTOR VEHICLE THEFT 24 \$ 194,17	MISCELLANEOUS	2	
RESIDENCE (DWELLING) NIGHT (6PM-6AM) NIGHT (6PM-6AM) DAY (6AM-6PM) UNKNOWN NON-RESIDENCE (STORE ETC.) NIGHT (6PM-6AM) DAY (6AM-6PM) 14 \$ 36,53 DAY (6AM-6PM) 11 \$ 36,53 DAY (6AM-6PM) UNKNOWN 11 TOTAL BURGLARY SEQUENCY THEFT SEQUENCY THE SEQUENCY TH	TOTAL ROBBERY	4	\$ 1,500
NIGHT (6PM-6AM) 8 \$ 5,14 DAY (6AM-6PM) 10 \$ 4,87 UNKNOWN 4 \$ 40,81 NON-RESIDENCE (STORE ETC.) NIGHT (6PM-6AM) 14 \$ 36,53 DAY (6AM-6PM) 1 UNKNOWN 1 LARCENY-THEFT \$200 AND OVER 156 \$ 172,05 \$50 TO \$200 93 \$ 9,88 UNDER \$50 99 \$ 2,05 6X. NATURE OF LARCENIES UNDER ITEM 6 POCKET-PICKING 1 \$ 32 PURSE-SNATCHING 1 \$ 32 SHOPLIFTING 97 \$ 16,61 FROM MOTOR VEHICLE 43 \$ 25,69 MOTOR VEHICLE PARTS & ACCESSORIES 3 \$ 93 BICYCLES 25 \$ 7,83 FROM BUILDING(EX C&H) 108 \$ 94,00 FROM COIN-OP MACHINES 2 \$ 1,05 ALL OTHER 69 \$ 37,54 TOTAL SRECOVERED LOCALLY 40	BURGLARY		
DAY (6AM-6PM) 10 \$4,87 UNKNOWN 4 \$40,81 NON-RESIDENCE (STORE ETC.) NIGHT (6PM-6AM) 14 \$36,53 DAY (6AM-6PM) 11 UNKNOWN 1 1 UNKNOWN 1 1 TOTAL BURGLARY 38 \$87,36 LARCENY-THEFT 38 \$156 \$172,05 \$50 TO \$200 93 \$9,88 UNDER \$50 99 \$2,05 SO TO \$200 93 \$9,88 UNDER \$50 99 \$2,05 AND ATURE OF LARCENIES UNDER ITEM 6 POCKET-PICKING 1 \$32 PURSE-SNATCHING 97 \$16,61 FROM MOTOR VEHICLE ARTS & ACCESSORIES 3 \$93 BICYCLES 25 \$7,83 FROM BUILDING(EX C&H) 108 \$94,00 FROM COIN-OP MACHINES 2 \$1,05 ALL OTHER 69 \$37,54 TOTAL LARCENY 348 \$183,99 MOTOR VEHICLE THEFT 24 \$194,17 STOLEN & RECOVERED LOCALLY STOLEN IN OTHER JURIS & RECOVERED LOCALLY STOLEN IN OTHER JURIS & RECOVERED LOCALLY TOTAL MOTOR VEHICLE THEFT 24 \$194,17	RESIDENCE (DWELLING)		
UNKNOWN 4 \$ 4,81 NON-RESIDENCE (STORE ETC.) NIGHT (6PM-6AM) 14 \$ 36,53 DAY (6AM-6PM) 1 1 UNKNOWN 1 1 TOTAL BURGLARY 38 \$ 87,36 LARCENY-THEFT 5200 AND OVER 156 \$ 172,05 \$50 TO \$200 93 \$ 9,88 UNDER \$50 99 \$ 2,05 TOTAL 348 \$ 183,99 6X. NATURE OF LARCENIES UNDER ITEM 6 POCKET-PICKING 1 \$ 32 PURSE-SNATCHING 97 \$ 16,61 FROM MOTOR VEHICLE PARTS & ACCESSORIES 3 \$ 9.3 BICYCLES 25 \$ 7,83 FROM BUILDING(EX C&H) 108 \$ 94,00 FROM COIN-OP MACHINES 2 \$ 11,05 ALL OTHER 6 69 \$ 37,54 MOTOR VEHICLE THEFT 24 \$ 194,17 STOLEN IN OTHER JURIS & RECOVERED LOCALLY 5 TOTAL AMOTOR VEHICLE NOTHER & RECOVERED LOCALLY 5 TOTAL STOLEN IN OTHER JURIS & RECOVERED LOCALLY 5 TOTAL MOTOR VEHICLE THEFT 24 \$ 194,17	NIGHT (6PM-6AM)	8	\$ 5,146
NON-RESIDENCE (STORE ETC.) NIGHT (6PM-6AM) DAY (6AM-6PM) UNKNOWN 1 TOTAL BURGLARY 38 \$ 87,36 LARCENY-THEFT \$200 AND OVER \$50 TO \$200 93 \$ 9,88 UNDER \$50 99 \$ 2,05 TOTAL 348 \$ 183,98 6X. NATURE OF LARCENIES UNDER ITEM 6 POCKET-PICKING POCKET-PICKING SHOPLIFTING SHOPLIFTING FROM MOTOR VEHICLE MOTOR VEHICLE PARTS & ACCESSORIES BICYCLES \$ 25 \$ 7,33 FROM BUILDING(EX C&H) FROM COIN-OP MACHINES ALL OTHER MOTOR VEHICLE THEFT TOTAL LARCENY 40 STOLEN & RECOVERED LOCALLY STOLEN IN OTHER & RECOVERED LOCALLY STOLEN IN OTHER JURIS & RECOVERED LOCALLY TOTAL MOTOR VEHICLE THEFT TOTAL MOTOR VEHICLE THEFT TOTAL MOTOR VEHICLE THEFT TOTAL STOLEN OTHER & RECOVERED LOCALLY TOTAL MOTOR VEHICLE THEFT TOTAL STOLEN OTHER & RECOVERED LOCALLY TOTAL MOTOR VEHICLE THEFT TOTAL STOLEN OTHER & RECOVERED LOCALLY TOTAL MOTOR VEHICLE THEFT 24 \$ 194,17	DAY (6AM-6PM)	10	\$ 4,874
NIGHT (6PM-6AM)	UNKNOWN	4	\$ 40,810
DAY (6AM-6PM) 1 UNKNOWN 1 TOTAL BURGLARY 38 \$87,36 LARCENY-THEFT \$200 AND OVER 156 \$172,05 \$50 TO \$200 93 \$9,88 UNDER \$50 99 \$2,05 EXAMPLE OF LARCENIES UNDER ITEM 6 POCKET-PICKING 1 \$32 PURSE-SNATCHING SHOPLIFTING 97 \$16,61 FROM MOTOR VEHICLE 43 \$25,69 MOTOR VEHICLE PARTS & ACCESSORIES 3 \$93 BICYCLES 25 \$7,83 FROM BUILDING(EX C&H) 108 \$94,00 FROM COIN-OP MACHINES 2 \$1,05 ALL OTHER 50 \$1,05 ALL OTHER 50 \$1,05 MOTOR VEHICLE THEFT 50 STOLEN & RECOVERED LOCALLY 50 STOLEN IN OTHER JURIS & RECOVERED LOCALL STOLEN IN OTHER JURIS & RECOVERED LOCALLY 50 STOLEN IN OTHER JURIS & RECOVERED LOCALLY 50 TOTAL MOTOR VEHICLE THEFT 24 \$194,17	NON-RESIDENCE (STORE ETC.)		
UNKNOWN	NIGHT (6PM-6AM)	14	\$ 36,534
TOTAL BURGLARY 38	DAY (6AM-6PM)	1	
LARCENY-THEFT \$200 AND OVER \$156 \$172,05 \$50 TO \$200 93 \$9,88 UNDER \$50 99 \$2,05 TOTAL 348 \$183,99 6X. NATURE OF LARCENIES UNDER ITEM 6 POCKET-PICKING POCKET-PICKING PURSE-SNATCHING SHOPLIFTING 97 \$16,61 FROM MOTOR VEHICLE 43 \$25,69 MOTOR VEHICLE PARTS & ACCESSORIES BICYCLES FROM BUILDING(EX C&H) FROM COIN-OP MACHINES ALL OTHER TOTAL LARCENY 348 \$183,99 MOTOR VEHICLE THEFT 24 \$194,17 STOLEN & RECOVERED LOCALLY STOLEN IN OTHER & RECOVERED LOCAL STOLEN IN OTHER JURIS & RECOVERED LOCALLY TOTAL MOTOR VEHICLE THEFT 24 \$194,17	UNKNOWN	1	
\$200 AND OVER	TOTAL BURGLARY	38	\$ 87,364
\$50 TO \$200 93 \$ 9,88 UNDER \$50 99 \$ 2,05 TOTAL 348 \$ 183,99 6X. NATURE OF LARCENIES UNDER ITEM 6	LARCENY-THEFT		
UNDER \$50 TOTAL 348 \$ 183,99 6X. NATURE OF LARCENIES UNDER ITEM 6 POCKET-PICKING 1 \$ 32 PURSE-SNATCHING 97 \$ 16,61 FROM MOTOR VEHICLE 43 \$ 25,69 MOTOR VEHICLE PARTS & ACCESSORIES 25 \$ 7,83 FROM BUILDING(EX C&H) 108 \$ 94,00 FROM COIN-OP MACHINES 2 \$ 1,05 ALL OTHER 69 \$ 37,54 TOTAL LARCENY 348 \$ 183,99 MOTOR VEHICLE THEFT 24 \$ 194,17 STOLEN & RECOVERED LOCALLY 40 STOLEN IN OTHER JURIS & RECOVERED LOCALLY TOTAL MOTOR VEHICLE THEFT 24 \$ 194,17	\$200 AND OVER	156	\$ 172,052
TOTAL 348 \$ 183,99 6X. NATURE OF LARCENIES UNDER ITEM 6 POCKET-PICKING 1 \$ 32 PURSE-SNATCHING 97 \$ 16,61 SHOPLIFTING 97 \$ 16,61 FROM MOTOR VEHICLE 43 \$ 25,69 MOTOR VEHICLE PARTS & ACCESSORIES 3 \$ 93 BICYCLES 25 \$ 7,83 FROM BUILDING(EX C&H) 108 \$ 94,00 FROM COIN-OP MACHINES 2 \$ 1,05 ALL OTHER 69 \$ 37,54 TOTAL LARCENY 348 \$ 183,99 MOTOR VEHICLE THEFT 24 \$ 194,17 STOLEN & RECOVERED LOCALLY 40 STOLEN IN OTHER & RECOVERED LOCALLY 40 STOLEN IN OTHER & RECOVERED LOCALLY TOTAL MOTOR VEHICLE THEFT 24 \$ 194,17	\$50 TO \$200	93	\$ 9,892
6X. NATURE OF LARCENIES UNDER ITEM 6 1 \$ 32 POCKET-PICKING 1 \$ 32 PURSE-SNATCHING 97 \$ 16,61 SHOPLIFTING 97 \$ 16,61 FROM MOTOR VEHICLE 43 \$ 25,69 MOTOR VEHICLE PARTS & ACCESSORIES 3 \$ 93 BICYCLES 25 \$ 7,83 FROM BUILDING(EX C&H) 108 \$ 94,00 FROM COIN-OP MACHINES 2 \$ 1,05 ALL OTHER 69 \$ 37,54 MOTOR VEHICLE THEFT 24 \$ 194,17 STOLEN & RECOVERED LOCALLY 40 STOLEN LOCALLY & RECOVERED OTHER 40 TOTAL STOLEN OTHER & RECOVERED LOCALLY 40 STOLEN IN OTHER JURIS & RECOVERED LOCALLY 40 STOLEN IN OTHER JURIS & RECOVERED LOCALLY 40	UNDER \$50	99	\$ 2,051
POCKET-PICKING PURSE-SNATCHING SHOPLIFTING SHOPLIFTING SHOTOR VEHICLE MOTOR VEHICLE PARTS & ACCESSORIES BICYCLES FROM BUILDING(EX C&H) FROM COIN-OP MACHINES ALL OTHER TOTAL LARCENY STOLEN & RECOVERED LOCALLY STOLEN LOCALLY & RECOVERED LOCALLY TOTAL MOTOR VEHICLE THEFT TOTAL MOTOR VEHICLE THEFT TOTAL STOLEN OTHER & RECOVERED LOCALLY TOTAL MOTOR VEHICLE THEFT TOTAL MOTOR VEHICLE THEFT TOTAL STOLEN OTHER & RECOVERED LOCALLY TOTAL MOTOR VEHICLE THEFT TOTAL MOTOR VEHICLE THEFT TOTAL STOLEN OTHER & RECOVERED LOCALLY TOTAL MOTOR VEHICLE THEFT 24 \$ 194,17	TOTAL	348	\$ 183,995
PURSE-SNATCHING 97 \$ 16,61 SHOPLIFTING 97 \$ 16,61 FROM MOTOR VEHICLE 43 \$ 25,69 MOTOR VEHICLE PARTS & ACCESSORIES 3 \$ 93 BICYCLES 25 \$ 7,83 FROM BUILDING(EX C&H) 108 \$ 94,00 FROM COIN-OP MACHINES 2 \$ 1,05 ALL OTHER 69 \$ 37,54 MOTOR VEHICLE THEFT 24 \$ 194,17 STOLEN & RECOVERED LOCALLY 40 STOLEN LOCALLY & RECOVERED OTHER 40 TOTAL STOLEN OTHER & RECOVERED LOCALLY 40 STOLEN IN OTHER JURIS & RECOVERED LOCALLY 40 TOTAL MOTOR VEHICLE THEFT 24 \$ 194,17	6X. NATURE OF LARCENIES UNDER ITEM 6		
SHOPLIFTING 97 \$ 16,61 FROM MOTOR VEHICLE 43 \$ 25,69 MOTOR VEHICLE PARTS & ACCESSORIES 3 \$ 93 BICYCLES 25 \$ 7,83 FROM BUILDING(EX C&H) 108 \$ 94,00 FROM COIN-OP MACHINES 2 \$ 1,05 ALL OTHER 69 \$ 37,54 MOTOR VEHICLE THEFT 24 \$ 194,17 STOLEN & RECOVERED LOCALLY 40 STOLEN LOCALLY & RECOVERED OTHER 40 STOLEN IN OTHER & RECOVERED LOCALLY 40 STOLEN IN OTHER JURIS & RECOVERED LOCALLY 40 STOLEN IN OTHER JURIS & RECOVERED LOCALLY 40	POCKET-PICKING	1	\$ 325
FROM MOTOR VEHICLE 43 \$ 25,69 MOTOR VEHICLE PARTS & ACCESSORIES 3 \$ 93 BICYCLES 25 \$ 7,83 FROM BUILDING(EX C&H) 108 \$ 94,00 FROM COIN-OP MACHINES 2 \$ 1,05 ALL OTHER 69 \$ 37,54 TOTAL LARCENY 348 \$ 183,99 MOTOR VEHICLE THEFT 24 \$ 194,17 STOLEN & RECOVERED LOCALLY 40 STOLEN LOCALLY & RECOVERED LOCAL 40 STOLEN IN OTHER & RECOVERED LOCALLY 40 STOLEN IN OTHER JURIS & RECOVERED LOCALLY 40 TOTAL MOTOR VEHICLE THEFT 24 \$ 194,17	PURSE-SNATCHING		
MOTOR VEHICLE PARTS & ACCESSORIES 3 \$ 93 BICYCLES 25 \$ 7,83 FROM BUILDING(EX C&H) 108 \$ 94,00 FROM COIN-OP MACHINES 2 \$ 1,05 ALL OTHER 69 \$ 37,54 TOTAL LARCENY 348 \$ 183,99 MOTOR VEHICLE THEFT 24 \$ 194,17 STOLEN & RECOVERED LOCALLY 40 40 STOLEN LOCALLY & RECOVERED LOCAL 40 40 STOLEN IN OTHER & RECOVERED LOCALLY TOTAL MOTOR VEHICLE THEFT 24 \$ 194,17	SHOPLIFTING	97	\$ 16,615
BICYCLES 25 \$ 7,83 FROM BUILDING(EX C&H) 108 \$ 94,00 FROM COIN-OP MACHINES 2 \$ 1,05 ALL OTHER 69 \$ 37,54 MOTOR VEHICLE THEFT 24 \$ 194,17 STOLEN & RECOVERED LOCALLY 40 STOLEN LOCALLY & RECOVERED OTHER 40 TOTAL STOLEN OTHER & RECOVERED LOCAL 40 STOLEN IN OTHER JURIS & RECOVERED LOCALLY 40 TOTAL MOTOR VEHICLE THEFT 24 \$ 194,17	FROM MOTOR VEHICLE	43	\$ 25,692
BICYCLES 25 \$ 7,83 FROM BUILDING(EX C&H) 108 \$ 94,00 FROM COIN-OP MACHINES 2 \$ 1,05 ALL OTHER 69 \$ 37,54 MOTOR VEHICLE THEFT 24 \$ 194,17 STOLEN & RECOVERED LOCALLY 40 STOLEN LOCALLY & RECOVERED OTHER 40 TOTAL STOLEN OTHER & RECOVERED LOCAL 40 STOLEN IN OTHER JURIS & RECOVERED LOCALLY 40 TOTAL MOTOR VEHICLE THEFT 24 \$ 194,17	MOTOR VEHICLE PARTS & ACCESSORIES	3	\$ 930
FROM BUILDING(EX C&H) 108 \$ 94,00 FROM COIN-OP MACHINES 2 \$ 1,05 ALL OTHER 69 \$ 37,54 TOTAL LARCENY 348 \$ 183,99 MOTOR VEHICLE THEFT 24 \$ 194,17 STOLEN & RECOVERED LOCALLY 40 STOLEN LOCALLY & RECOVERED LOCAL 40 STOLEN OTHER & RECOVERED LOCALLY 40 STOLEN IN OTHER JURIS & RECOVERED LOCALLY 40 TOTAL MOTOR VEHICLE THEFT 24 \$ 194,17	BICYCLES	25	
FROM COIN-OP MACHINES 2 \$ 1,05 ALL OTHER 69 \$ 37,54 TOTAL LARCENY 348 \$ 183,99 MOTOR VEHICLE THEFT 24 \$ 194,17 STOLEN & RECOVERED LOCALLY 40 40 STOLEN LOCALLY & RECOVERED LOCAL 40 40 STOLEN IN OTHER & RECOVERED LOCALLY 40 40 STOLEN IN OTHER JURIS & RECOVERED LOCALLY 40 40 TOTAL MOTOR VEHICLE THEFT 24 \$ 194,17			
ALL OTHER 69 \$ 37,54 TOTAL LARCENY 348 \$ 183,99 MOTOR VEHICLE THEFT 24 \$ 194,17 STOLEN & RECOVERED LOCALLY 40 STOLEN LOCALLY & RECOVERED OTHER TOTAL STOLEN OTHER & RECOVERED LOCAL 40 STOLEN IN OTHER JURIS & RECOVERED LOCALLY TOTAL MOTOR VEHICLE THEFT 24 \$ 194,17			
TOTAL LARCENY 348 \$ 183,99	ALL OTHER		\$ 37,542
MOTOR VEHICLE THEFT 24 \$ 194,17 STOLEN & RECOVERED LOCALLY 40 STOLEN LOCALLY & RECOVERED OTHER TOTAL STOLEN OTHER & RECOVERED LOCAL 40 STOLEN IN OTHER JURIS & RECOVERED LOCALLY TOTAL MOTOR VEHICLE THEFT 24 \$ 194,17			
STOLEN & RECOVERED LOCALLY STOLEN LOCALLY & RECOVERED OTHER TOTAL STOLEN OTHER & RECOVERED LOCAL STOLEN IN OTHER JURIS & RECOVERED LOCALLY TOTAL MOTOR VEHICLE THEFT 24 \$ 194,17			\$ 194,175
STOLEN LOCALLY & RECOVERED OTHER TOTAL STOLEN OTHER & RECOVERED LOCAL STOLEN IN OTHER JURIS & RECOVERED LOCALLY TOTAL MOTOR VEHICLE THEFT 24 \$ 194,17			\$.5.,170
TOTAL STOLEN OTHER & RECOVERED LOCAL STOLEN IN OTHER JURIS & RECOVERED LOCALLY TOTAL MOTOR VEHICLE THEFT 24 \$ 194,17		10	
STOLEN IN OTHER JURIS & RECOVERED LOCALLY TOTAL MOTOR VEHICLE THEFT 24 \$ 194,17		40	
TOTAL MOTOR VEHICLE THEFT 24 \$ 194,17		10	
		24	\$ 194 175
GRAND I (1 4221 \$ 467 03	GRAND TOTAL	422	

PROPERTY BY TYPE AND VALUE

Type of Property	Monetary Value of Property	Stolen in Your Jurisdiction
(1)	STOLEN (2)	RECOVERED (3)
CURRENCY, NOTES, ETC.	\$ 66,453	\$ 3,748
JEWELRY & PRECIOUS METALS	\$ 71,365	\$ 11,365
CLOTHING AND FURS	\$ 16,714	\$ 981
LOCALLY STOLEN MOTOR VEHICLE	\$ 161,175	\$ 168,175
OFFICE EQUIPMENT	\$ 7,152	\$ 1,550
TV, RADIOS, CAMERAS, ETC.	\$ 4,455	\$ 100
FIREARMS	\$ 8,850	\$ 1,100
HOUSEHOLD GOODS	\$ 3,736	\$ 291
CONSUMABLE GOODS	\$ 9,917	\$ 1,575
LIVESTOCK	\$ 350	\$ 350
MISCELLANEOUS	\$ 116,867	\$ 23,638
GRAND TOTAL	\$ 467,034	\$ 212,873

LAW ENFORCEMENT OFFICERS KILLED OR ASSAULTED

		Ту	/pe of V	Veapon				Туре	of Assig	nment			
	Total		Knife or other	Other	Hands, fists,	Two-	One-o		Detect special		Oti	her	Officer
	assaults by weapon	Firearm	cutting instru- ment	danger -ous weapon	feet, etc.	officer vehicle	Alone	Asst	Alone	Ast	Alone	Asst	assaults cleared
Type of activity	Α	В	С	D	Е	F	G	Н	1	J	K	L	М
Responding to disturbance calls (family quarrels, person with firearm, etc.	1			1			1						1
2. Burglaries in progress or pursuing burglary suspects													
3. Robberies in progress or pursuing robbery suspects													
4. Attempting other arrests													
5. Civil disorder (riot, mass disobedience, etc.)													
6. Handling, transporting, custody of prisoners													
7. Investigating suspicious persons or circumstances													
8. Ambush – no warning													
9. Mentally deranged													
10. Traffic pursuits and stops													
11. All other	1				1		1						
12. TOTAL (1-11)	2			1	1		2						1
13. Number with person injury	1			1									
14. Number without personal injury	1				1]							
15. Time of assaults	12 AM	2 AM	4 AM	6 AM	8 AM	10 AM	NOON	2 PM	4 PM	6 PM	8 PM	10 PM	UNK

15. Time of assaults	12 AM	2 AM	4 AM	6 AM	8 AM	10 AM	NOON	2 PM	4 PM	6 PM	8 PM	10 PM	UNK
				1							1		

OFFENSES UCR X 18 19 20 21 22 23 24 29 34	35 40 45 50 55 60 65 39 44 49 54 59 64 OV	TOT WHT	BLK	IND 1	ASN	PAC
OFFENSES UCR X 18 19 20 21 22 23 24 29 34 MURDER/NONNEG MANSLAUGHTER BY NEGLIGENCE 01B M I	39 44 49 54 59 64 OV 1	1	BLK		ASN	PAC
MANSLAUGHTER 01A F 01B M 01B M 01B M 01B M 01B 01B	1			1		
MANSLAUGHTER BY NEGLIGENCE 01B M F		1 1				
NEGLIGENCE O1B F O1B C O		1 1				
RAPE 02		1 1				
F		1 1				
ROBBERY 03 M F 04 M 1 1 1 2 AGGRAVATED ASSAULT 04 M 1 1 1 1 1 1 1 1 BURGLARY 05 M 1 1 F 1 1 2 1 4 1 F 1 1 LARCENY 06 M 1 1 4 1 2 2 3 11 4 F 07 M F 08 M 2 2 3 11 3 10 9 F 1 1 2 2 3 3 3 40000000000000000000000000000000						
F						
AGGRAVATED ASSAULT 04 M 1 1 1 1 1 1 2 BURGLARY 05 M 1 1 2 4 1 1 LARCENY 06 M 1 1 4 1 2 2 4 1 1 LARCENY 06 M 1 1 4 1 2 2 3 11 4 6 10 MOTOR VEHICLE THEFT 07 M F 08 M 2 2 3 1 3 10 9 F 11 2 2 3 3 4 4 4 4 4 4 5 6 7 8 8 8 8 8 8 8 8 8 8 8 8	1 1 1	2 2				
F N N N N N N N N N	1 1 1 1					
BURGLARY 05 M		8 6		5		
F 1 1 2 2 3 11 4 1 2 2 3 11 4 1 3 6 10 1 1 1 1 1 1 1 1	1	3				
LARCENY 06 M 1 1 4 1 2 2 3 11 4 F 0 2 2 1 1 3 6 10 MOTOR VEHICLE THEFT 07 M 0	1 1	10 7		5		
F 2 2 1 1 3 6 10 MOTOR VEHICLE THEFT 07 M 1 3 10 9 OTHER ASSAULTS 08 M 2 2 3 3 1 3 10 9 F 1 2 2 3 3 3	1	2				
MOTOR VEHICLE THEFT 07 M 1 1 3 1 1 1 1 1 1 1 1 1 1 1 1 1 1 1 1	4 1 2 5 2 2	45 50		40	1	
OTHER ASSAULTS 08	7 7 1 3 3	46				
OTHER ASSAULTS 08 M 2 2 3 1 3 10 9 F 1 2 2 3 3		4 2		2		
F 1 2 2 3 3						
ADOM	10 9 8 3 7 1	68 61	3	24	2	
ARSON 09 M	5 3 1 2	22				
" "						
F						
FORGERY 10 M 1		1 1				
F						
FRAUD 11 M 1	1	2 3		1		
F 2		2				
EMBEZZLEMENT 12 M						
F						
STOLEN PROPERTY 13 M						
F						
VANDALISM 14 M 1 1 1 1 1 3	1 2 2	12 13	1	2	2	
F 1 1 1 1	1 1 1	6				
WEAPONS 15 M 1 1 1 1		1 1				
F						
PROSTITUTION 16 M						
F						
PROSTITUTION 16a M						
F						

											18 Ye	ears of	age a	and ov	er									
OLA COLFICATIONS OF		6 -		1		1	1		Π		GE	Lac	L 40	l 45		Lee	L 60	C.E.				RACE	l	
CLASSIFICATIONS OF OFFENSES	UCR	SE X	18	19	20	21	22	23	24	25 29	30 34	35 39	40 44	45 49	50 54	55 59	60 64	65 OV	тот	WHT	BLK	IND	ASN	PAC
ASSISTING OR PROMOTING	405																							
PROSTITUTION	16b	M																						
PURCHASING		F																						
PROSTITUTION	16c	M																						
SEX OFFENSES		F																						
ISEX OF ENGLS	17	M									1	1	1		1			2	6	3		3		
DRUG/SALE/MAN		F																						
DROG/SALE/MAN	180	M							1	2	3	3		1					10	10	1	3		
NARCOTICS	l	F									2	2							4					
NARGOTIGO	180a								1	1	1			1					4	4		1		
MARIJUANA		F										1							1					
WANIOOANA	180b										_	1							1	1		2		
SYNTHETIC NARC		F									2								2					
OTNITIE TO NAKO	180c									1	2	2							5	5	1			
OTHER/NON-NARC		F										1							1					
OTTENNON-NARO	180d																							
DRUG/POSSESSION	l	F								_									_	_		_		
DROG/I COSESSION	185	M								3									3	2	1	3		
NARCOTICS	l	F								1			1	1					3					
TV INCOMES	185e																					1		
MARIJUANA		F								1									1					
W u u u u u u u u u u u u u u u u u u u	185f	M																						
SYNTHETIC NARC		F																						
	185g									3				4					3	2	1	2		
OTHER/NON-NARC	4051	F											1	1					2					
	185h	M F																						
GAMBLING	10																							
	19	M F																						
BOOKMAKING	19a	М																						
-	198	F																						
NUMBERS	19b	М																						
	190	F																						
OTHER GAMBLING	19c	М																						
-	190	F																						
FAMILY/CHILD	20	М																						
	20	F																						
		-	<u> </u>		<u> </u>	<u> </u>			<u> </u>	l			<u> </u>	<u> </u>										10

				AGE														RACE						
CLASSIFICATIONS OF OFFENSES	UCR	SE X	18	19	20	21	22	23	24	25 29	30 34	35 39	40 44	45 49	50 54	55 59	60 64	65 OV	тот	WHT	BLK	IND	ASN	PAC
DRIVING INFLUENCE	21	М			2	2	1	3		6	8	5	4	4	2	2	1	2	42	47	2	9	1	
		F					1		1	2	3	1	3	1	1	3	1		17					
LIQUOR LAWS	22	М								1									1	1				
		F																						
DRUNKENNESS	23	М																						
		F																						
DISORDERLY CONDUCT	24	М			1				1	2	3	2	5	1	2		1	1	19	23		12		
		F				1				3	2	3	4	1	1	1			16					
VAGRANCY	25	М																						
		F																						
ALL OTHER	26	М	3	1	2	1	2	2	2	18	12	8	9	6	7	14	3	1	91	81	1	41	1	
		F		2					1	4	7	3	7	2	3	4			33					
SUSPICION	27	М																						
		F																						
HUMAN TRAFFICKING/COMMERCI																								
AL SEX ACTS	30	M																						
HUMAN		F																						
TRAFFICKING/INVOLUNTA RY SERVITUDE	31	М																						
		F																						
TOTAL BY SEX		М	4	6	11	9	9	10	11	64	47	36	33	23	22	26	9	7	327	314	9	151	7	
		F		3	2	5	4	1	8	23	28	22	23	10	7	14	1	3	154					
GRAND TOTAL			4	9	13	14	13	11	19	87	75	58	56	33	29	40	10	10	481	314	9	151	7	

			AGE											
CLASSIFICATIONS OF OFFENSES	UCR	SEX	Under 10	10-12	13-14	15	16	17	тот	WHT	BLK	IND	ASN	PAC
MURDER/NONNEG MANSLAUGHTER	01A	М												
		F												
MANSLAUGHTER BY NEGLIGENCE	01B	М												
		F												
RAPE	02	М												
		F												
ROBBERY	03	М												
		F												
AGGRAVATED ASSAULT	04	М						1	1	1				
		F												
BURGLARY	05	М					3		3	2		1		
		F												
LARCENY	06	М	2		2		2	3	9	10		5		
		F	1	4	1				6					
MOTOR VEHICLE THEFT	07	М			4	2	2	1	9	9				
		F												
OTHER ASSAULTS	08	М			2	1		2	5	5		1		
		F			1				1					
ARSON	09	М												
		F												
FORGERY	10	М												
		F												
FRAUD	11	М												
		F												
EMBEZZLEMENT	12	М												
		F												
STOLEN PROPERTY	13	М												
		F												
VANDALISM	14	М		1	1		1		3	4				
		F						1	1					
WEAPONS	15	М												
		F												
PROSTITUTION	16	М												
		F												
PROSTITUTION	16a	М												
		F												

		under 18 Years of age													
			AGE							RACE					
CLASSIFICATIONS OF OFFENSES	UCR	SEX	Under 10	10-12	13-14	15	16	17	тот	WHT	BLK	IND	ASN	PAC	
											22.1		7.0.1		
ASSISTING OR PROMOTING PROSTITUTION	16b	М													
		F													
PURCHASING PROSTITUTION	16c	М													
		F													
SEX OFFENSES	17	М						1	1	1					
		F													
DRUG/SALE/MAN	180	М													
		F													
NARCOTICS	180a	М													
		F													
MARIJUANA	180b	М													
		F													
SYNTHETIC NARC	180c	М													
		F													
OTHER/NON-NARC	180d	М													
STILL WHON WINCO	1000	F													
DRUG/POSSESSION	185	М				1			1	2					
		F			1				1						
NARCOTICS	185e	М													
		F													
MARIJUANA	185f	М				1			1	1					
		F													
SYNTHETIC NARC	185g	М													
STATILE TO TAKE	1009	F													
OTHER/NON-NARC	185h									1					
		F			1				1						
GAMBLING	19	М													
		F													
BOOKMAKING	19a	М													
		F													
NUMBERS	19b	М													
	1.55	F													
	1														
OTHER GAMBLING	19c	М													
		F													
FAMILY/CHILD	20	М													
		F													

					AC	βE						RACE		
CLASSIFICATIONS OF OFFENSES	UCR	SEX	Under 10	10-12	13-14	15	16	17	тот	WHT	BLK	IND	ASN	PAC
DRIVING INFLUENCE	21	М												
		F												
LIQUOR LAWS	22	М												
		F												
DRUNKENNESS	23	М												
		F												
DISORDERLY CONDUCT	24	М												
		F												
VAGRANCY	25	М												
		F												
ALL OTHER	26	М			2		1	1	4	4		1		
		F				1			1					
SUSPICION	27	М												
		F												
CURFEW	28	М												
		F												
RUN-AWAYS	29	М												
		F												
HUMAN TRAFFICKING/COMMERCIAL SEX ACTS	30	М												
		F												
HUMAN TRAFFICKING/INVOLUNTARY SERVITUDE	31	М												
		F												
TOTAL BY SEX		М	2	1	11	4	9	9	36	38		8		
		F	1	4	3	1		1	10					
GRAND TOTAL			3	5	14	5	9	10	46	38		8		

MONTHLY RETURN OF ARSON OFFENSES KNOWN TO LAW ENFORCEMENT

1	2	3	4	5	6	7	8
PROPERTY CLASSIFICATION	Offenses Reported or Known to Police (Include Unfounded and attempts)	Unfounded, i.e. False or Baseless Complaints	Number of Actual Offenses (Column 2 Minus Column 3) (Include Attempts)	Total Offenses Cleared by Arrest or Exceptional Means (Include Column 6)	Number of Clearances Involving Only Persons Under 18 Years of Age	Offenses Where Structures Uninhabited, Abandoned, or not Normally in Use	Estimated Value of Property Damage
STRUCTURAL							
A. Single Occupancy Residential: Houses, Townhouses, Duplexes, etc.							
B. Other Residential: Apartments, Tenements, Flats, Hotels, Motels, Inns, Dormitories, Boarding Houses, etc.							
C. Storage: Barns, Garages, Warehouses, etc.							
D. Industrial/Manufacturing:							
E. Other Commercial: Stores, Restaurants, Offices, etc.							
F. Community/Public: Churches, Jails, Schools, Colleges, Hosptials, etc.							
G. All Other Structure: Out Buildings, Monuments, Buildings Under Constructions, etc.							
TOTAL STRUCTURAL							
MOBILE							
H. Motor Vehicles: Automoblies, Trucks, Buses, Motorcycles, etc. UCR Definition							
I. Other Mobile Property: Trailers, Recreational Vehicles, Airplanes, Boats, etc.							
TOTAL MOBILE							
OTHER							
J. TOTAL OTHER Crops, Timber, Fences, Signs, etc.	1		1				
TOTAL OTHER	1		1				
GRAND TOTAL	1		1				

RETURN A - MONTHLY RETURN OF OFFENSES KNOWN TO POLICE

(1)	(2)	(3)	(4)	(5)	(6)
Classification of Offense	Offenses Reported	Unfounded Offenses	Actual Offenses	Offenses Cleared	Juveniles Only
CRIMINAL HOMICIDE					
MURDER/NONNEG MANSLAUGHTER					
MANSLAUGHTER BY NEGLIGENCE					
TOTAL					
RAPE					
RAPE	12		12		
ATTEMPTS TO COMMIT RAPE					
TOTAL	12		12		
ROBBERY					
FIREARM					1
KNIFE/CUTTING INSTRUMENT					
OTHER DANGEROUS WEAPON					
STRONG-ARM (HANDS, FISTS)	1	1			
TOTAL	1	1			
ASSAULT					
FIREARM	6		6	1	
KNIFE OR CUTTING INSTRUMENT	9	2	7	4	1
OTHER DANGEROUS WEAPON	11	1	10	5	
HANDS, FIST, FEET, AGGRAVATED	13		13	6	
OTHER ASSAULTS - SIMPLE	217	27	190	62	3
TOTAL	256	30	226	78	4
BURGLARY					
FORCIBLE ENTRY	58		58	2	
UNLAWFUL ENTRY - NO FORCE	24	3	21	2	
ATTEMPTED FORCIBLE ENTRY	2		2		
TOTAL	84	3	81	4	
LARCENY-THEFT					
THEFT (EX MOTOR VEHICLE)	166	10	156	11	
TOTAL	166	10	156	11	
MOTOR VEHICLE THEFT					
AUTOS	22	1	21	6	
TRUCKS AND BUSES					
OTHER VEHICLES	1		1		
TOTAL	23	1	22	6	
GRAND TOTAL	542	45	497	99	4

PROPERTY STOLEN BY CLASSIFICATION

CLASSIFICATION OF OFFENSES	NUMBER ACTUAL OFFENSES	VALUE OF PROPERTY STOLEN
MURDER/NONNEG MANSLAUGHTER		
RAPE	12	
ROBBERY		
HIGHWAY (STREET, ALLEYS, ETC.)		
COMMERCIAL HOUSE		
GAS OR SERVICE STATION		
CONVENIENCE STORE		
RESIDENCE		
BANK		
MISCELLANEOUS		
TOTAL ROBBERY		
BURGLARY		
RESIDENCE (DWELLING)		
NIGHT (6PM-6AM)	9	\$ 2,310
DAY (6AM-6PM)	27	\$ 23,786
UNKNOWN		
NON-RESIDENCE (STORE ETC.)		
NIGHT (6PM-6AM)	11	\$ 12,346
DAY (6AM-6PM)	30	\$ 21,389
UNKNOWN	4	\$ 6,601
TOTAL BURGLARY	81	\$ 66,432
LARCENY-THEFT		
\$200 AND OVER	35	\$ 42,516
\$50 TO \$200	25	\$ 2,236
UNDER \$50	96	\$ 632
TOTAL	156	\$ 45,384
6X. NATURE OF LARCENIES UNDER ITEM 6		
POCKET-PICKING		
PURSE-SNATCHING	1	\$ 45
SHOPLIFTING	46	\$ 1,434
FROM MOTOR VEHICLE	18	\$ 10,352
MOTOR VEHICLE PARTS & ACCESSORIES	1	
BICYCLES	10	\$ 6,341
FROM BUILDING(EX C&H)	5	\$ 743
FROM COIN-OP MACHINES	1	
ALL OTHER	74	\$ 26,469
TOTAL LARCENY	156	\$ 45,384
MOTOR VEHICLE THEFT	22	\$ 34,726
STOLEN & RECOVERED LOCALLY	11	\$ 15,347
STOLEN LOCALLY & RECOVERED OTHER		
TOTAL STOLEN OTHER & RECOVERED LOCAL	11	\$ 15,347
STOLEN IN OTHER JURIS & RECOVERED LOCALLY		
TOTAL MOTOR VEHICLE THEFT	22	\$ 34,726
GRAND TOTAL	271	\$ 146,542

PROPERTY BY TYPE AND VALUE

Type of Property	Monetary Value of Property	Stolen in Your Jurisdiction
(1)	STOLEN (2)	RECOVERED (3)
CURRENCY, NOTES, ETC.	\$ 21,329	\$ 22
JEWELRY & PRECIOUS METALS	\$ 2,650	
CLOTHING AND FURS	\$ 946	\$ 20
LOCALLY STOLEN MOTOR VEHICLE	\$ 32,726	\$ 35,802
OFFICE EQUIPMENT	\$ 7,353	
TV, RADIOS, CAMERAS, ETC.	\$ 11,209	\$ 7,000
FIREARMS	\$ 4,640	\$ 501
HOUSEHOLD GOODS	\$ 2,920	
CONSUMABLE GOODS	\$ 1,331	\$ 113
LIVESTOCK		
MISCELLANEOUS	\$ 61,438	\$ 10,488
GRAND TOTAL	\$ 146,542	\$ 53,946

LAW ENFORCEMENT OFFICERS KILLED OR ASSAULTED

		Ту	pe of V	/eapon	ı			Туре	of Assig	nment			
	Total		Knife or other	Other	Hands, fists,	Two-	One-o veh		Detect special	ive or assign.	Ot	her	Officer
	assaults by weapon	Firearm	cutting instru- ment	danger -ous weapon	feet, etc.	officer vehicle	Alone	Asst	Alone	Ast	Alone	Asst	assaults cleared
Type of activity	А	В	С	D	Е	F	G	Н	_	J	K	L	М
Responding to disturbance calls (family quarrels, person with firearm, etc.													
2. Burglaries in progress or pursuing burglary suspects													
3. Robberies in progress or pursuing robbery suspects													
4. Attempting other arrests													
5. Civil disorder (riot, mass disobedience, etc.)													
6. Handling, transporting, custody of prisoners													
7. Investigating suspicious persons or circumstances													
8. Ambush – no warning													
9. Mentally deranged	1		1					1					1
10. Traffic pursuits and stops													
11. All other	2				2			2					
12. TOTAL (1-11)	3		1		2			3					1
13. Number with person injury	1				1								
14. Number without personal injury	2		1		1								

15. Time of assaults	12 AM	2 AM	4 AM	6 AM	8 AM	10 AM	NOON	2 PM	4 PM	6 PM	8 PM	10 PM	UNK
									1			2	

											18 Ye	ears of	age a	and ov	er									
01 4001510 4510 110 05							<u> </u>		ı		GE	ا مح	l 40	L 45		l	۵۵ ا	05				RACE		
CLASSIFICATIONS OF OFFENSES	UCR	SE X	18	19	20	21	22	23	24	25 29	30 34	35 39	40 44	45 49	50 54	55 59	60 64	65 OV	тот	WHT	BLK	IND	ASN	PAC
MURDER/NONNEG MANSLAUGHTER	01A	М																						
		F																						
MANSLAUGHTER BY NEGLIGENCE	01B	М																						
		F																						
RAPE	02	М																						
		F																						
ROBBERY	03	М																						
		F																						
AGGRAVATED ASSAULT	04	М								2	3	2	2	2		2			13	7		6	2	1
		F								1	1		1						3					
BURGLARY	05	М					1					4							5	3			2	
		F																						
LARCENY	06	М			2			1		2		5	2						12	7	1	3	2	
		F							1										1					
MOTOR VEHICLE THEFT	07	М									2								2	1		5		
		F							1	1	2								4					
OTHER ASSAULTS	08	М					2				4	7	2	1	5				21	13		8	7	3
		F							1	2	2	3		1	1				10					
ARSON	09	М																						
		F																						
FORGERY	10	М																						
		F																						
FRAUD	11	М																						
		F																						
EMBEZZLEMENT	12	М																						
		F																						
STOLEN PROPERTY	13	М									1								1	1				
		F																						
VANDALISM	14	М								1		2							3		1		2	
		F																						
WEAPONS	15	M					2	1		1	1		1	1					7	3		3		1
		F																						
PROSTITUTION	16	М																						
		F																						
PROSTITUTION	16a	М																						
	100	F																						
			<u> </u>		<u> </u>	<u> </u>	<u> </u>	<u> </u>					I											

											18 Ye	ears of	age a	and ov	er									
											GE	l										RACE		
CLASSIFICATIONS OF OFFENSES	UCR	SE X	18	19	20	21	22	23	24	25 29	30 34	35 39	40 44	45 49	50 54	55 59	60 64	65 OV	тот	WHT	BLK	IND	ASN	PAC
ASSISTING OR PROMOTING PROSTITUTION	16b	М																						
		F																						
PURCHASING PROSTITUTION	16c	М																						
		F																						
SEX OFFENSES	17	М																						
		F																						
DRUG/SALE/MAN	180	М			1			1		1		1		1					5	3		1	1	
		F																						
NARCOTICS	180a	М						1		1		1		1					4	3			1	
		F																						
MARIJUANA	180b				1														1			1		
		F																						
SYNTHETIC NARC	180c	М																						
		F																						
OTHER/NON-NARC	180d																							
		F																						
DRUG/POSSESSION	185	М											1						1	1				
		F																						
NARCOTICS	185e																							
		F																						
MARIJUANA	185f	М																						
		F																						
SYNTHETIC NARC	185g												1						1	1				
		F																						
OTHER/NON-NARC	185h																							
		F																						
GAMBLING	19	М																						
		F																						
BOOKMAKING	19a	М																						
		F																						
NUMBERS	19b	М																						
		F																						
OTHER GAMBLING	19c	М																						
		F																						
FAMILY/CHILD	20	М																		1				
	20	F										1							1					
	1		<u> </u>			<u> </u>			l	I		<u> </u>	I			I			1					

											10 10	Jai 0 01	aye a	ina ov	0.									
										Δ	GE											RACE		
CLASSIFICATIONS OF OFFENSES	UCR	SE X	18	19	20	21	22	23	24	25 29	30 34	35 39	40 44	45 49	50 54	55 59	60 64	65 OV	тот	WHT	BLK	IND	ASN	PAC
DRIVING INFLUENCE	21	М			4	2	1	1	1	5	3	2		2	2	1			24	18		6	8	1
		F						1	1	2		3				1	1		9					
LIQUOR LAWS	22	М			2					1		1	3	2		4			13	7		4	3	
		F		1															1					
DRUNKENNESS	23	М																						
		F																						
DISORDERLY CONDUCT	24	М																		2		1		
		F		1							2								3					
VAGRANCY	25	М																						
	20	F																						
ALL OTHER	26	М					2	6	2	4	8	12	3	16	3	11			67	49	2	23	10	2
	20	F				1		0	3	8	4	1	1	10	1	•••			19	75	2	20	10	_
SUSPICION	27	М							3		4	<u>'</u>			'				19					
	21	F																						
HUMAN		Г																						
TRAFFICKING/COMMERCI AL SEX ACTS	30	М																						
		F																						
HUMAN TRAFFICKING/INVOLUNTA RY SERVITUDE	31	M																						
		F																						
TOTAL BY SEX		М			9	2	8	10	3	17	22	36	14	25	10	18			174	116	4	60	37	8
		F		2		1		1	7	14	11	8	2	1	2	1	1		51					
GRAND TOTAL				2	9	3	8	11	10	31	33	44	16	26	12	19	1		225	116	4	60	37	8

MURDERANONNEG MANSLAUGHTER 1016 MANSLAUGHTER BY NEGLIGENCE 1018 MANSLAUGHTER BY NEGLIGENCE 102 MANSLAUGHTER BY NEGLIGENCE 103 MANSLAUGHTER BY NEGLIGENCE 104 MANSLAUGHTER BY NEGLIGENCE 105 MANSLAUGHTER BY NEGLIGENCE 106 MANSLAUGHTER BY NEGLIGENCE 107 MANSLAUGHTER BY NEGLIGENCE 108 MANSLAUGHTER BY NEGLIGENCE 109 MANSLAUGHTER BY NEGLIGENCE 109						AC	3E						RACE		
F	CLASSIFICATIONS OF OFFENSES	UCR	SEX	Under 10	10-12	13-14	15	16	17	тот	WHT	BLK	IND	ASN	PAC
MANSLAUGHTER BY NEGLIGENCE 018 M F	MURDER/NONNEG MANSLAUGHTER	01A	М												
F			F												
RAPE 02 M	MANSLAUGHTER BY NEGLIGENCE	01B	М												
ROBBERY 103			F												
ROBBERY 103	RAPE	02	М												
F			F												
AGGRAVATED ASSAULT 04 M F	ROBBERY	03	М												
F			F												
F	AGGRAVATED ASSAULT	04	М										1		
BURGLARY 05 M F			F						1	1					
F	BURGLARY	05	М												
F			F												
F	LARCENY	06	М												
F			F												
F	MOTOR VEHICLE THEFT	07	М												
F															
F	OTHER ASSAULTS	08													
ARSON 09															
FORGERY 10	ARSON	09													
FORGERY 10 M F F F F F F F F F F F F F F F F F F F															
FRAUD 11	FORGERY	10													
FRAUD 11															
F	FRAUD	11													
The state of the															
F	EMBEZZLEMENT	12													
STOLEN PROPERTY															
F	STOLEN PROPERTY	13													
VANDALISM 14 M Image: Market of the content of the c															
F	VANDALISM	14													
WEAPONS 15 M Image: Market of the content of the con															
PROSTITUTION 16 M Image: Control of the control of t	WEAPONS	15													
PROSTITUTION 16 M — <															
F Include the second control of the second contr	PROSTITUTION	16													
PROSTITUTION 16a M															
	PROSTITUTION	16a													
		"	F												

					AC	3E						RACE		
CLASSIFICATIONS OF OFFENSES	UCR	SEX	Under 10	10-12	13-14	15	16	17	тот	WHT	BLK	IND	ASN	PAC
ASSISTING OR PROMOTING PROSTITUTION	16b	М												
		F												
PURCHASING PROSTITUTION	16c	М												
		F												
SEX OFFENSES	17	М												
		F												
DRUG/SALE/MAN	180	М												
		F												
NARCOTICS	180a	М												
		F												
MARIJUANA	180b	М												
		F												
SYNTHETIC NARC	180c	М												
		F												
OTHER/NON-NARC	180d	М												
		F												
DRUG/POSSESSION	185	М												
		F												
NARCOTICS	185e	М												
		F												
MARIJUANA	185f	М												
		F												
SYNTHETIC NARC	185g	М												
		F												
OTHER/NON-NARC	185h	М												
		F												
GAMBLING	19	М												
		F												
BOOKMAKING	19a	М												
		F												
NUMBERS	19b	М												
		F												
OTHER GAMBLING	19c	М												
		F												
FAMILY/CHILD	20	М												
		F												

					AC	3E						RACE		
CLASSIFICATIONS OF OFFENSES	UCR	SEX	Under 10	10-12	13-14	15	16	17	тот	WHT	BLK	IND	ASN	PAC
DRIVING INFLUENCE	21	М												
		F												
LIQUOR LAWS	22	М										1	2	
		F			2			1	3					
DRUNKENNESS	23	М												
		F												
DISORDERLY CONDUCT	24	М												
		F												
VAGRANCY	25	М												
		F												
ALL OTHER	26	М						1	1	2				
		F						1	1					
SUSPICION	27	М												
		F												
CURFEW	28	М												
		F												
RUN-AWAYS	29	М												
		F												
HUMAN TRAFFICKING/COMMERCIAL SEX ACTS	30	М												
		F												
HUMAN TRAFFICKING/INVOLUNTARY SERVITUDE	31	М												
		F												
TOTAL BY SEX		М						1	1	2		2	2	
		F			2			3	5					
GRAND TOTAL					2			4	6	2		2	2	

RETURN A - MONTHLY RETURN OF OFFENSES KNOWN TO POLICE

(1)	(2)	(3)	(4)	(5)	(6)
Classification of Offense	Offenses Reported	Unfounded Offenses	Actual Offenses	Offenses Cleared	Juveniles Only
CRIMINAL HOMICIDE					
MURDER/NONNEG MANSLAUGHTER	1		1	1	
MANSLAUGHTER BY NEGLIGENCE					
TOTAL	1		1	1	
RAPE					
RAPE	26	7	19	6	2
ATTEMPTS TO COMMIT RAPE	2	2			
TOTAL	28	9	19	6	2
ROBBERY					
FIREARM					
KNIFE/CUTTING INSTRUMENT	1		1		
OTHER DANGEROUS WEAPON					
STRONG-ARM (HANDS, FISTS)	11		11	7	
TOTAL	12		12	7	
ASSAULT					
FIREARM	16		16	16	1
KNIFE OR CUTTING INSTRUMENT	22	5	17	13	1
OTHER DANGEROUS WEAPON	36	5	31	27	4
HANDS, FIST, FEET, AGGRAVATED	10		10	6	
OTHER ASSAULTS - SIMPLE	464	75	389	323	13
TOTAL	548	85	463	385	19
BURGLARY					
FORCIBLE ENTRY	11		11	2	
UNLAWFUL ENTRY - NO FORCE	8	1	7	5	
ATTEMPTED FORCIBLE ENTRY	2		2		
TOTAL	21	1	20	7	
LARCENY-THEFT					
THEFT (EX MOTOR VEHICLE)	111	19	92	37	11
TOTAL	111	19	92	37	11
MOTOR VEHICLE THEFT					
AUTOS	11	1	10	1	
TRUCKS AND BUSES	1	1			
OTHER VEHICLES	18	1	18	6	
TOTAL	30	2	28	7	
GRAND TOTAL	751	116	635	450	32

PROPERTY STOLEN BY CLASSIFICATION

CLASSIFICATION OF OFFENSES	NUMBER ACTUAL OFFENSES	VALUE OF PROPERTY STOLEN
MURDER/NONNEG MANSLAUGHTER	1	
RAPE	19	
ROBBERY		
HIGHWAY (STREET, ALLEYS, ETC.)	7	\$ 1,640
COMMERCIAL HOUSE	2	\$ 800
GAS OR SERVICE STATION		
CONVENIENCE STORE		
RESIDENCE	2	\$ 450
BANK		
MISCELLANEOUS	1	
TOTAL ROBBERY	12	\$ 2,890
BURGLARY		
RESIDENCE (DWELLING)		
NIGHT (6PM-6AM)	1	
DAY (6AM-6PM)	3	\$ 196
UNKNOWN	4	\$ 1,982
NON-RESIDENCE (STORE ETC.)		
NIGHT (6PM-6AM)	7	\$ 1,673
DAY (6AM-6PM)	1	
UNKNOWN	4	\$ 11,584
TOTAL BURGLARY	20	\$ 15,435
LARCENY-THEFT		
\$200 AND OVER	43	\$ 51,249
\$50 TO \$200	23	\$ 3,294
UNDER \$50	26	\$ 375
TOTAL	92	\$ 54,918
6X. NATURE OF LARCENIES UNDER ITEM 6		
POCKET-PICKING	7	\$ 1,382
PURSE-SNATCHING		
SHOPLIFTING	16	\$ 208
FROM MOTOR VEHICLE	6	\$ 3,610
MOTOR VEHICLE PARTS & ACCESSORIES	1	\$ 325
BICYCLES	17	\$ 4,510
FROM BUILDING(EX C&H)	32	\$ 22,389
FROM COIN-OP MACHINES		
ALL OTHER	13	\$ 22,494
TOTAL LARCENY	92	\$ 54,918
MOTOR VEHICLE THEFT	28	\$ 238,300
STOLEN & RECOVERED LOCALLY	18	\$ 63,210
STOLEN LOCALLY & RECOVERED OTHER	2	
TOTAL STOLEN OTHER & RECOVERED LOCAL	20	\$ 63,210
STOLEN IN OTHER JURIS & RECOVERED LOCALLY		
TOTAL MOTOR VEHICLE THEFT	28	\$ 238,300
GRAND TOTAL	172	\$ 311,543

PROPERTY BY TYPE AND VALUE

Type of Property	Monetary Value of Property	Stolen in Your Jurisdiction
(1)	STOLEN (2)	RECOVERED (3)
CURRENCY, NOTES, ETC.	\$ 21,714	\$ 14,734
JEWELRY & PRECIOUS METALS	\$ 2,137	
CLOTHING AND FURS	\$ 4,736	\$ 2,166
LOCALLY STOLEN MOTOR VEHICLE	\$ 245,900	\$ 85,400
OFFICE EQUIPMENT		
TV, RADIOS, CAMERAS, ETC.		
FIREARMS	\$ 3,450	\$ 450
HOUSEHOLD GOODS		
CONSUMABLE GOODS	\$ 2,149	\$ 194
LIVESTOCK		
MISCELLANEOUS	\$ 31,457	\$ 8,316
GRAND TOTAL	\$ 311,543	\$ 111,260

LAW ENFORCEMENT OFFICERS KILLED OR ASSAULTED

		Ту	pe of W	/eapon				Туре	of Assig	ınment			
	Total		Knife or other	Other	Hands, fists,	Two-	One-o		Detect special	tive or assign.	Ot	her	Officer
	assaults by weapon	Firearm	cutting instru- ment	danger -ous weapon	feet, etc.	officer vehicle	Alone	Asst	Alone	Ast	Alone	Asst	assaults cleared
Type of activity	А	В	С	D	Е	F	G	Η	- 1	J	K	L	М
Responding to disturbance calls (family quarrels, person with firearm, etc.	14				14	2	8	4					14
2. Burglaries in progress or pursuing burglary suspects													
3. Robberies in progress or pursuing robbery suspects													
4. Attempting other arrests													
5. Civil disorder (riot, mass disobedience, etc.)													
6. Handling, transporting, custody of prisoners													
7. Investigating suspicious persons or circumstances													
8. Ambush – no warning													
9. Mentally deranged													
10. Traffic pursuits and stops													
11. All other													
12. TOTAL (1-11)	14				14	2	8	4					14
13. Number with person injury	6				6								
14. Number without personal injury	8				8	1							

15. Time of assaults	12 AM	2 AM	4 AM	6 AM	8 AM	10 AM	NOON	2 PM	4 PM	6 PM	8 PM	10 PM	UNK
	2		1	1			1	1	1	1	3	3	

			1								18 Ye	ears of	age a	and ov	er									
CLASSIFICATIONS OF		SE							<u> </u>	25	GE 30	35	40	45	50	55	60	65				RACE		
OFFENSES	UCR	X	18	19	20	21	22	23	24	29	34	39	44	49	54	59	64	OV	тот	WHT	BLK	IND	ASN	PAC
MURDER/NONNEG MANSLAUGHTER	01A	М											1						1			1		
		F																						
MANSLAUGHTER BY NEGLIGENCE	01B	М																						
		F																						
RAPE	02	М								1							1		2			2		
		F																						
ROBBERY	03	М				1	1		2	3					1				8			9		
		F							1										1					
AGGRAVATED ASSAULT	04	М	1	1	2		2	1		6	6	3	1	2		2			27		1	32		
		F	1							2			1	1	1				6					
BURGLARY	05	М								2		1			1	1			5			5		
		F																						
LARCENY	06	М		2	2	1							1	3					9			13		
		F									2	2							4					
MOTOR VEHICLE THEFT	07	М		1	3		1												5			5		
		F																						
OTHER ASSAULTS	08	М	2	2	3	4	6	1	5	39	21	18	3	3	7	10	5	1	130	1		186		
		F	2	1	4	2	1	3	4	16	6	9	1	3	2	2	1		57					
ARSON	09	М																						
		F																						
FORGERY	10	М																						
		F																						
FRAUD	11	М											1						1			1		
		F																						
EMBEZZLEMENT	12	М																						
		F																						
STOLEN PROPERTY	13	М																						
		F																						
VANDALISM	14	М				1		1		1	2			1		1			7			11		
		F							1		2				1				4					
WEAPONS	15	М								4			1						5			5		
		F																						
PROSTITUTION	16	M																						
		F																						
PROSTITUTION	16a	М																						
	100	F																						
	<u> </u>		<u> </u>		<u> </u>		I		I															

											18 Ye	ears of	age a	and ov	er									
OLACOIFICATIONS OF		0.5			l	Г	1		l		GE	Lac	L 40	l 45		Lee	L 60	C.E.				RACE	l	
CLASSIFICATIONS OF OFFENSES	UCR	SE X	18	19	20	21	22	23	24	25 29	30 34	35 39	40 44	45 49	50 54	55 59	60 64	65 OV	тот	WHT	BLK	IND	ASN	PAC
ASSISTING OR PROMOTING PROSTITUTION	16b	М																						
PROSTITUTION	100	F																						
PURCHASING																								
PROSTITUTION	16c	M																						
SEX OFFENSES	47	F																	,					
02/1 01 1 2 1 1 0 2 0	17	M F														1			1			1		
DRUG/SALE/MAN	180	М																						
	180	F																						
NARCOTICS	180a																							
	1000	F																						
MARIJUANA	180b																							
		F																						
SYNTHETIC NARC	180c	М																						
		F																						
OTHER/NON-NARC	180d	М																						
		F																						
DRUG/POSSESSION	185	М																						
		F																						
NARCOTICS	185e	М																						
		F																						
MARIJUANA	185f	М																						
		F																						
SYNTHETIC NARC	185g	М																						
		F																						
OTHER/NON-NARC	185h	М																						
		F																						
GAMBLING	19	М																						
		F																						
BOOKMAKING	19a	М																						
		F																						
NUMBERS	19b	М																						
		F																						
OTHER GAMBLING	19c	М																						
		F																						
FAMILY/CHILD	20	М										1							1			1		
		F																						

											10 10	ais oi	age e	iiia ov	<u>.</u>									
			AGE 25 30 35 40 45 50 55 60															RACE						
CLASSIFICATIONS OF OFFENSES	UCR	SE X	18	19	20	21	22	23	24	25 29	30 34	35 39	40 44	45 49	50 54	55 59	60 64	65 OV	тот	WHT	BLK	IND	ASN	PAC
DRIVING INFLUENCE	21	М	1			1			1	3	3	2			1	1	3		16	1		18		
		F								2					1				3					
LIQUOR LAWS	22	М			1	1	1			5	7	1		3		3		1	23			44		
		F	6		4		1			4	2	1			1	1	1		21					
DRUNKENNESS	23	М																						
		F																						
DISORDERLY CONDUCT	24	М		1	1					7	1	2	1	1	1	1		1	17			27		
		F	1			1		1		2	1	2	1	1					10					
VAGRANCY	25	М	1																1			1		
		F																						
ALL OTHER	26	М	3	4	13	10	1	5	2	41	26	22	6	6	11	15	1	3	169	2		255		
		F	2		4	5	3	1	5	29	6	13	2	7	3	5	2	1	88					
SUSPICION	27	М																						
		F																						
HUMAN TRAFFICKING/COMMERCI AL SEX ACTS	30	M																						
AL SEX ACTS	30	M F																						
HUMAN		Г																						
TRAFFICKING/INVOLUNTA RY SERVITUDE	31	М																						
		F																						
TOTAL BY SEX		М	8	11	25	19	12	8	10	112	66	50	15	19	22	35	10	6	428	4	1	617		
		F	12	1	12	8	5	5	11	55	19	27	5	12	9	8	4	1	194					
GRAND TOTAL			20	12	37	27	17	13	21	167	85	77	20	31	31	43	14	7	622	4	1	617		

					AC	3E						RACE		
CLASSIFICATIONS OF OFFENSES	UCR	SEX	Under 10	10-12	13-14	15	16	17	тот	WHT	BLK	IND	ASN	PAC
MURDER/NONNEG MANSLAUGHTER	01A	М												
		F												
MANSLAUGHTER BY NEGLIGENCE	01B	М												
		F												
RAPE	02	М			2			1	3			3		
		F												
ROBBERY	03	М												
		F												
AGGRAVATED ASSAULT	04	М	1	1	1	2		1	6			6		
		F												
BURGLARY	05	М												
		F												
LARCENY	06	М	3	1	2	1	1	1	9			11		
		F	2						2					
MOTOR VEHICLE THEFT	07	М												
		F												
OTHER ASSAULTS	08	М			1	2		1	4			7		
		F			1	1		1	3					
ARSON	09	М												
		F												
FORGERY	10	М												
		F												
FRAUD	11	М												
		F												
EMBEZZLEMENT	12	М												
		F												
STOLEN PROPERTY	13	М												
		F												
VANDALISM	14	М	1	1	2	2	1		7			9		
		F					1	1	2					
WEAPONS	15	М												
		F												
PROSTITUTION	16	М												
		F												
PROSTITUTION	16a	М												
		F												

					AC	3E						RACE		
CLASSIFICATIONS OF OFFENSES	UCR	SEX	Under 10	10-12	13-14	15	16	17	тот	WHT	BLK	IND	ASN	PAC
ASSISTING OR PROMOTING PROSTITUTION	16b	М												
		F												
PURCHASING PROSTITUTION	16c	М												
		F												
SEX OFFENSES	17	М				1			1			1		
		F												
DRUG/SALE/MAN	180	М												
		F												
NARCOTICS	180a	М												
		F												
MARIJUANA	180b	М												
		F												
SYNTHETIC NARC	180c	М												
		F												
OTHER/NON-NARC	180d	М												
		F												
DRUG/POSSESSION	185	М						1	1			1		
		F												
NARCOTICS	185e	М												
		F												
MARIJUANA	185f	М						1	1			1		
		F												
SYNTHETIC NARC	185g	М												
		F												
OTHER/NON-NARC	185h	М												
		F												
GAMBLING	19	М												
		F												
BOOKMAKING	19a	М												
		F												
NUMBERS	19b	М												
		F												
OTHER GAMBLING	19c	М												
		F												
FAMILY/CHILD	20	М												
		F												

					AC	3E						RACE		
CLASSIFICATIONS OF OFFENSES	UCR	SEX	Under 10	10-12	13-14	15	16	17	тот	WHT	BLK	IND	ASN	PAC
DRIVING INFLUENCE	21	М						4	4			4		
		F												
LIQUOR LAWS	22	М				1	3		4			10		
		F			1		1	4	6					
DRUNKENNESS	23	М												
		F												
DISORDERLY CONDUCT	24	М												
		F												
VAGRANCY	25	М												
		F												
ALL OTHER	26	М	1	1				2	4			8		
		F		1	1			2	4					
SUSPICION	27	М												
		F												
CURFEW	28	М												
		F												
RUN-AWAYS	29	М												
		F												
HUMAN TRAFFICKING/COMMERCIAL SEX ACTS	30	М												
		F												
HUMAN TRAFFICKING/INVOLUNTARY SERVITUDE	31	М												
		F												
TOTAL BY SEX		М	6	4	8	9	5	11	43			60		
		F	2	1	3	1	2	8	17					
GRAND TOTAL			8	5	11	10	7	19	60			60		

MONTHLY RETURN OF ARSON OFFENSES KNOWN TO LAW ENFORCEMENT

1	2	3	4	5	6	7	8
PROPERTY CLASSIFICATION	Offenses Reported or Known to Police (Include Unfounded and attempts)	Unfounded, i.e. False or Baseless Complaints	Number of Actual Offenses (Column 2 Minus Column 3) (Include Attempts)	Total Offenses Cleared by Arrest or Exceptional Means (Include Column 6)	Number of Clearances Involving Only Persons Under 18 Years of Age	Offenses Where Structures Uninhabited, Abandoned, or not Normally in Use	Estimated Value of Property Damage
STRUCTURAL							
A. Single Occupancy Residential: Houses, Townhouses, Duplexes, etc.							
B. Other Residential: Apartments, Tenements, Flats, Hotels, Motels, Inns, Dormitories, Boarding Houses, etc.							
C. Storage: Barns, Garages, Warehouses, etc.	1		1				
D. Industrial/Manufacturing:							
E. Other Commercial: Stores, Restaurants, Offices, etc.							
F. Community/Public: Churches, Jails, Schools, Colleges, Hosptials, etc.							
G. All Other Structure: Out Buildings, Monuments, Buildings Under Constructions, etc.							
TOTAL STRUCTURAL	1		1				
MOBILE							
H. Motor Vehicles: Automoblies, Trucks, Buses, Motorcycles, etc. UCR Definition							
I. Other Mobile Property: Trailers, Recreational Vehicles, Airplanes, Boats, etc.	1	1					
TOTAL MOBILE	1	1					
OTHER							
J. TOTAL OTHER Crops, Timber, Fences, Signs, etc.							
TOTAL OTHER							
GRAND TOTAL	2	1	1				

RETURN A - MONTHLY RETURN OF OFFENSES KNOWN TO POLICE

(1)	(2)	(3)	(4)	(5)	(6)
Classification of Offense	Offenses Reported	Unfounded Offenses	Actual Offenses	Offenses Cleared	Juveniles Only
CRIMINAL HOMICIDE	•				
MURDER/NONNEG MANSLAUGHTER					
MANSLAUGHTER BY NEGLIGENCE					
TOTAL					
RAPE					
RAPE	42	4	38	13	
ATTEMPTS TO COMMIT RAPE	1		1	1	
TOTAL	43	4	39	14	
ROBBERY					
FIREARM					
KNIFE/CUTTING INSTRUMENT	1		1	1	
OTHER DANGEROUS WEAPON					
STRONG-ARM (HANDS, FISTS)					
TOTAL	1		1	1	
ASSAULT					
FIREARM	3		3	3	1
KNIFE OR CUTTING INSTRUMENT	10	1	9	7	2
OTHER DANGEROUS WEAPON	3		3	3	
HANDS, FIST, FEET, AGGRAVATED	49	1	48	40	1
OTHER ASSAULTS - SIMPLE	216	3	213	189	7
TOTAL	281	5	276	242	11
BURGLARY					
FORCIBLE ENTRY	4		4		
UNLAWFUL ENTRY - NO FORCE	1		1	1	
ATTEMPTED FORCIBLE ENTRY					
TOTAL	5		5	1	
LARCENY-THEFT					
THEFT (EX MOTOR VEHICLE)	29	3	26	13	1
TOTAL	29	3	26	13	1
MOTOR VEHICLE THEFT					
AUTOS	6	1	5	4	2
TRUCKS AND BUSES					
OTHER VEHICLES	1		1	1	
TOTAL	7	1	6	5	2
GRAND TOTAL	366	13	353	276	14

PROPERTY STOLEN BY CLASSIFICATION

CLASSIFICATION OF OFFENSES	NUMBER ACTUAL OFFENSES	VALUE OF PROPERTY STOLEN
MURDER/NONNEG MANSLAUGHTER		
RAPE	39	
ROBBERY		
HIGHWAY (STREET, ALLEYS, ETC.)	1	
COMMERCIAL HOUSE		
GAS OR SERVICE STATION		
CONVENIENCE STORE		
RESIDENCE		
BANK		
MISCELLANEOUS		
TOTAL ROBBERY	1	
BURGLARY		
RESIDENCE (DWELLING)		
NIGHT (6PM-6AM)	3	
DAY (6AM-6PM)		
UNKNOWN		
NON-RESIDENCE (STORE ETC.)		
NIGHT (6PM-6AM)	1	
DAY (6AM-6PM)		
UNKNOWN	1	
TOTAL BURGLARY	5	
LARCENY-THEFT		
\$200 AND OVER	4	\$ 7,020
\$50 TO \$200	3	\$ 337
UNDER \$50	19	
TOTAL	26	\$ 7,357
6X. NATURE OF LARCENIES UNDER ITEM 6		
POCKET-PICKING		
PURSE-SNATCHING		
SHOPLIFTING	1	
FROM MOTOR VEHICLE		
MOTOR VEHICLE PARTS & ACCESSORIES		
BICYCLES		
FROM BUILDING(EX C&H)	2	\$ 127
FROM COIN-OP MACHINES		
ALL OTHER	23	\$ 7,230
TOTAL LARCENY	26	\$ 7,357
MOTOR VEHICLE THEFT	6	\$ 1,000
STOLEN & RECOVERED LOCALLY	4	
STOLEN LOCALLY & RECOVERED OTHER		
TOTAL STOLEN OTHER & RECOVERED LOCAL	4	
STOLEN IN OTHER JURIS & RECOVERED LOCALLY		
TOTAL MOTOR VEHICLE THEFT	6	\$ 1,000
GRAND TOTAL	77	\$ 8,357

PROPERTY BY TYPE AND VALUE

Type of Property	Monetary Value of Property	Stolen in Your Jurisdiction
(1)	STOLEN (2)	RECOVERED (3)
CURRENCY, NOTES, ETC.	\$ 5,210	
JEWELRY & PRECIOUS METALS		
CLOTHING AND FURS		
LOCALLY STOLEN MOTOR VEHICLE	\$ 1,000	
OFFICE EQUIPMENT		
TV, RADIOS, CAMERAS, ETC.		
FIREARMS	\$ 1,800	
HOUSEHOLD GOODS		
CONSUMABLE GOODS		
LIVESTOCK		
MISCELLANEOUS	\$ 347	
GRAND TOTAL	\$ 8,357	

LAW ENFORCEMENT OFFICERS KILLED OR ASSAULTED

		Ту	pe of V	/eapon	ı			Туре	of Assig	nment			
	Total		Knife or other	Other	Hands, fists,	Two-	One-o		Detect special	ive or assign.	Oti	her	Officer
	assaults by weapon	Firearm	cutting instru- ment	danger -ous weapon	feet, etc.	officer vehicle	Alone	Asst	Alone	Ast	Alone	Asst	assaults cleared
Type of activity	А	В	С	D	Е	F	G	Н	_	J	K	L	М
Responding to disturbance calls (family quarrels, person with firearm, etc.	4				4		2	2					4
2. Burglaries in progress or pursuing burglary suspects													
3. Robberies in progress or pursuing robbery suspects													
4. Attempting other arrests													
5. Civil disorder (riot, mass disobedience, etc.)													
6. Handling, transporting, custody of prisoners													
7. Investigating suspicious persons or circumstances													
8. Ambush – no warning													
9. Mentally deranged													
10. Traffic pursuits and stops													
11. All other	1				1			1					1
12. TOTAL (1-11)	5				5		2	3					5
13. Number with person injury	4				4								
14. Number without personal injury	1				1	1							

15. Time of assaults	12 AM	2 AM	4 AM	6 AM	8 AM	10 AM	NOON	2 PM	4 PM	6 PM	8 PM	10 PM	UNK
	1	1	2					1					

											18 Ye	ears of	age a	ind ov	er					1				
									<u> </u>		GE											RACE		
CLASSIFICATIONS OF OFFENSES	UCR	SE X	18	19	20	21	22	23	24	25 29	30 34	35 39	40 44	45 49	50 54	55 59	60 64	65 OV	тот	WHT	BLK	IND	ASN	PAC
MURDER/NONNEG MANSLAUGHTER	01A	М																						
		F																						
MANSLAUGHTER BY NEGLIGENCE	01B	М																						
		F																						
RAPE	02	М					1	2	1	2	3	1	3	1	1		1		16	1		15		
		F																						
ROBBERY	03	М	1																1			1		
		F																						
AGGRAVATED ASSAULT	04	М			1	1	1	1	1	9	8	5	5	2	1				35	2		44		
		F	1		1					4	2	1	1			1			11					
BURGLARY	05	М																						
		F																						
LARCENY	06	М				1					1	1	1	1					5	1		9		
		F	1									2	2						5					
MOTOR VEHICLE THEFT	07	М								1	1								2	1		1		
		F																						
OTHER ASSAULTS	08	М	1	5	9	7	2		4	15	14	16	5	13	1	4	1		97	14	1	146		
		F	1	4	4	4	2	3	3	10	7	13	4	4	2	1	1	1	64					
ARSON	09	М	1																1			1		
		F																						
FORGERY	10	М																				1		
		F				1													1					
FRAUD	11	М																						
		F																						
EMBEZZLEMENT	12	М																						
		F																						
STOLEN PROPERTY	13	М																						
		F																						
VANDALISM	14	М																						
		F																						
WEAPONS	15	М										1		1					2			1	1	
		F																						
PROOSTITUTION AND COMMERCIALIZED VICE	16	М																						
		F																						
PROSTITUTION	16a	М																						
		F																						

								•	.02,		18 Ye	ears of	age a	nd ov	er									
					_			_			GE			_			•					RACE		
CLASSIFICATIONS OF OFFENSES	UCR	SE X	18	19	20	21	22	23	24	25 29	30 34	35 39	40 44	45 49	50 54	55 59	60 64	65 OV	тот	WHT	BLK	IND	ASN	PAC
ASSISTING OR PROMOTING PROSTITUTION	16b	М																						
		F																						
PURCHASING PROSTITUTION	16c	М																						
T ROOM ON	100	F																						
SEX OFFENSES	17	М																						
	''	F																						
DRUG/SALE/MAN	180	М					1					1							2			2		
	100	F					<u> </u>					,							2			2		
NARCOTICS	180a																							
		F																						
MARIJUANA	180b	М																						
		F																						
SYNTHETIC NARC	180c	М																						
		F																						
OTHER/NON-NARC	180d	М					1					1							2			2		
		F																						
DRUG/POSSESSION	185	М										2							2			2		
		F																						
NARCOTICS	185e	М																						
		F																						
MARIJUANA	185f	М										2							2			2		
		F																						
SYNTHETIC NARC	185g	М																						
		F																						
OTHER/NON-NARC	185h	М																						
		F																						
GAMBLING	19	М																						
		F																						
BOOKMAKING	19a	М																						
		F																						
NUMBERS	19b	М																						
		F																						
OTHER GAMBLING	19c	М																						
		F																						
FAMILY/CHILD	20	М					1	1		1	5		2			1			11	1		15		
		F								1	1	3							5					

			AGE																					
										A	GE											RACE		
CLASSIFICATIONS OF OFFENSES	UCR	SE X	18	19	20	21	22	23	24	25 29	30 34	35 39	40 44	45 49	50 54	55 59	60 64	65 OV	тот	WHT	BLK	IND	ASN	PAC
DRIVING INFLUENCE	21	М	1	1						7	5	5	5	2	1	2	1	1	31	16	2	25		
		F	1		1		1			2	1	3	1	1				1	12					
LIQUOR LAWS	22	М							1	1	3	1	1		1		2		10			20		
		F					1			2	5	1			1				10					
DRUNKENNESS	23	М																						
		F																						
DISORDERLY CONDUCT	24	М	2		2	3	1		2	11	17	9	5	10	2	7	14		85	3		146		
		F		3	2	2	3	2		9	16	12	4	3	2	4	2		64					
VAGRANCY	25	М																						
		F																						
ALL OTHER	26	М	5	3	5	6	2	2		31	33	29	15	11	5	8	5		160	11	2	245		
		F		1	3	4	1	3	3	14	30	17	10	5	6	1			98					
SUSPICION	27	М																						
		F																						
HUMAN TRAFFICKING/COMMERCI																								
AL SEX ACTS	30	М																						
		F																						
HUMAN TRAFFICKING/INVOLUNTA RY SERVITUDE	31	М																						
		F																						
TOTAL BY SEX		М	11	9	17	18	9	6	9	78	90	71	42	41	12	22	24	1	460	50	5	674	1	
		F	4	8	11	11	8	8	6	42	62	52	22	13	11	7	3	2	270					
GRAND TOTAL			15	17	28	29	17	14	15	120	152	123	64	54	23	29	27	3	730	50	5	674	1	
									<u> </u>									_						

					A	GE						RACE		
CLASSIFICATIONS OF OFFENSES	UCR	SEX	Under 10	10-12	13-14	15	16	17	тот	WHT	BLK	IND	ASN	PAC
MURDER/NONNEG MANSLAUGHTER	01A	М												
		F												
MANSLAUGHTER BY NEGLIGENCE	01B	М												
		F												
RAPE	02	М												
		F												
ROBBERY	03	М												
		F												
AGGRAVATED ASSAULT	04	М			1				1			1		
		F												
BURGLARY	05	М												
		F												
LARCENY	06	М			1				1			1		
		F												
MOTOR VEHICLE THEFT	07	М					1		1			1		
		F												
OTHER ASSAULTS	08	М						1	1	1		3		
		F				3			3					
ARSON	09	М												
		F												
FORGERY	10	М												
		F												
FRAUD	11	М												
		F												
EMBEZZLEMENT	12	М												
		F												
STOLEN PROPERTY	13	М												
		F												
VANDALISM	14	М												
		F												
WEAPONS	15	М												
		F												
PROSTITUTION	16	М												
		F												
PROSTITUTION	16a	М												
	1	F												

CLASSIFICATIONS OF OFFENSES					AC	3E						RACE		
	UCR	SEX	Under 10	10-12	13-14		16	17	тот	WHT	BLK	IND	ASN	PAC
ASSISTING OR PROMOTING PROSTITUTION	16b	М	10			į					52.1.		7.0.1.	
ISSISTING GRAT ROMOTING TREETING HOLD	100	F												
DI IDCHASING PROSTITI ITION	160	М												
PURCHASING PROSTITUTION	16c													
	 	F												
SEX OFFENSES	17	M												
DDUG/CALE/MAAN	180	F M												
DRUG/SALE/MAN	180	F												
NARCOTICS	180a													
NARCOTICS	160a	F												
MADUHIANA	4006													
MARIJUANA	180b	M												
OWE IT IS NOT BEEN ASSESSED.	100	F												
SYNTHETIC NARC	180c													
OTUED ALON MADO	4001	F												
OTHER/NON-NARC	180d													
	 	F												
DRUG/POSSESSION	185	М												
		F												
NARCOTICS	185e	М												
		F												
MARIJUANA	185f	М												
		F												
SYNTHETIC NARC	185g	М												
		F												
OTHER/NON-NARC	185h	М												
		F												
GAMBLING	19	М												
		F												
BOOKMAKING	19a	М												
		F												
NUMBERS	19b	М												
		F												
OTHER GAMBLING	19c	М												
		F												
FAMILY/CHILD	20	М												
		F												

					AC	3E						RACE		
CLASSIFICATIONS OF OFFENSES	UCR	SEX	Under 10	10-12	13-14	15	16	17	тот	WHT	BLK	IND	ASN	PAC
DRIVING INFLUENCE	21	М					2		2	2				
		F												
LIQUOR LAWS	22	М												
		F												
DRUNKENNESS	23	М												
		F												
DISORDERLY CONDUCT	24	М				1			1			1		
		F												
VAGRANCY	25	М												
		F												
ALL OTHER	26	М										1		
		F				1			1					
SUSPICION	27	М												
		F												
CURFEW	28	М				1			1			1		
		F												
RUN-AWAYS	29	М												
		F												
HUMAN TRAFFICKING/COMMERCIAL SEX ACTS	30	М												
		F												
HUMAN TRAFFICKING/INVOLUNTARY SERVITUDE	31	М												
		F												
TOTAL BY SEX		М			2	2	3	1	8	3		9		
		F				4			4					
GRAND TOTAL					2	6	3	1	12	3		9		

RETURN A - MONTHLY RETURN OF OFFENSES KNOWN TO POLICE

	(1)	(2)	(3)	(4)	(5)	(6)
	Classification of Offense	Offenses Reported	Unfounded Offenses	Actual Offenses	Offenses Cleared	Juveniles Only
CRIMIN	IAL HOMICIDE					
	MURDER/NONNEG MANSLAUGHTER					
	MANSLAUGHTER BY NEGLIGENCE					
	TOTAL					
RAPE						
	RAPE	2	1	1		
	ATTEMPTS TO COMMIT RAPE					
	TOTAL	2	1	1		
ROBBE	RY					
	FIREARM		1			
	KNIFE/CUTTING INSTRUMENT		1			
	OTHER DANGEROUS WEAPON					
	STRONG-ARM (HANDS, FISTS)				1	1
	TOTAL				1	1
ASSAU	LT					
	FIREARM	3		3	2	
	KNIFE OR CUTTING INSTRUMENT		+			
	OTHER DANGEROUS WEAPON	3	1	3	1	
	HANDS, FIST, FEET, AGGRAVATED	5	1	4	3	
	OTHER ASSAULTS - SIMPLE	29	8	21	10	
	TOTAL	40	9	31	16	
BURGL	ARY					
	FORCIBLE ENTRY	1	1			
	UNLAWFUL ENTRY - NO FORCE	1	1			
	ATTEMPTED FORCIBLE ENTRY	1		1		
	TOTAL	3	2	1		
LARCE	NY-THEFT					
	THEFT (EX MOTOR VEHICLE)	63	4	59	13	5
	TOTAL	63	4	59	13	5
МОТОР	R VEHICLE THEFT		<u> </u>			† •
	AUTOS	2	-	2	1	1
	TRUCKS AND BUSES	-	+			
	OTHER VEHICLES		+			
	TOTAL	2	+	2	1	
	GRAND TOTAL	110	16	94	31	6

PROPERTY STOLEN BY CLASSIFICATION

CLASSIFICATION OF OFFENSES	NUMBER ACTUAL OFFENSES	VALUE OF PROPERTY STOLEN
MURDER/NONNEG MANSLAUGHTER		
RAPE	1	
ROBBERY		
HIGHWAY (STREET, ALLEYS, ETC.)		
COMMERCIAL HOUSE		
GAS OR SERVICE STATION		
CONVENIENCE STORE		
RESIDENCE		
BANK		
MISCELLANEOUS		
TOTAL ROBBERY		
BURGLARY		
RESIDENCE (DWELLING)		
NIGHT (6PM-6AM)	0	
DAY (6AM-6PM)	1	\$ 200
UNKNOWN		
NON-RESIDENCE (STORE ETC.)		
NIGHT (6PM-6AM)		
DAY (6AM-6PM)		
UNKNOWN		
TOTAL BURGLARY	1	\$ 200
LARCENY-THEFT		
\$200 AND OVER	24	\$ 19,888
\$50 TO \$200	14	\$ 1,764
UNDER \$50	21	\$ 275
TOTAL	59	\$ 21,927
6X. NATURE OF LARCENIES UNDER ITEM 6		, ,
POCKET-PICKING		
PURSE-SNATCHING		
SHOPLIFTING	13	\$ 1,840
FROM MOTOR VEHICLE	9	\$ 2,050
MOTOR VEHICLE PARTS & ACCESSORIES	1	\$ 3,000
BICYCLES	4	\$ 1,600
FROM BUILDING(EX C&H)	12	\$ 2,166
FROM COIN-OP MACHINES		, , , , , ,
ALL OTHER	20	\$ 11,271
TOTAL LARCENY	59	\$ 21,927
MOTOR VEHICLE THEFT	2	\$ 8,500
STOLEN & RECOVERED LOCALLY	1	\$ 3,500
STOLEN LOCALLY & RECOVERED OTHER	<u>'</u>	Ψ 0,300
TOTAL STOLEN OTHER & RECOVERED LOCAL	1	\$ 3,500
STOLEN IN OTHER JURIS & RECOVERED LOCALLY	<u>'</u>	ψ 5,500
TOTAL MOTOR VEHICLE THEFT	2	\$ 8,500
GRAND TOTAL	63	\$ 30,627
GRAND TOTAL	03	φ 30,62 <i>1</i>

PROPERTY BY TYPE AND VALUE

Type of Property	Monetary Value of Property	Monetary Value of Property Stolen in Your Jurisdiction		
(1)	STOLEN (2)	RECOVERED (3)		
CURRENCY, NOTES, ETC.	\$ 3,256			
JEWELRY & PRECIOUS METALS				
CLOTHING AND FURS	\$ 685			
LOCALLY STOLEN MOTOR VEHICLE	\$ 7,500	\$ 3,500		
OFFICE EQUIPMENT	\$ 3,980			
TV, RADIOS, CAMERAS, ETC.				
FIREARMS	\$ 1,580	\$ 401		
HOUSEHOLD GOODS	\$ 2,145			
CONSUMABLE GOODS	\$ 280	\$ 45		
LIVESTOCK				
MISCELLANEOUS	\$ 11,201	\$ 1,756		
GRAND TOTAL	\$ 30,627	\$ 5,702		

											18 Ye	ears of	age a	and ov	er									
										Α	GE											RACE		
CLASSIFICATIONS OF OFFENSES	UCR	SE X	18	19	20	21	22	23	24	25 29	30 34	35 39	40 44	45 49	50 54	55 59	60 64	65 OV	тот	WHT	BLK	IND	ASN	PAC
MURDER/NONNEG MANSLAUGHTER	01A	М																						
		F																						
MANSLAUGHTER BY NEGLIGENCE	01B	М																						
		F																						
RAPE	02	М																						
		F																						
ROBBERY	03	М																						
		F																						
AGGRAVATED ASSAULT	04	М									3			1					4	4				
		F																						
BURGLARY	05	М																						
		F																						
LARCENY	06	М				1				2	1								4	9	1	2		
		F			1					1	1	1	2	1	1				8					
MOTOR VEHICLE THEFT	07	М								1									1	1				
		F																						
OTHER ASSAULTS	08	М									2	3			1		1		7	6	1	1		
		F									1								1					
ARSON	09	М																						
		F																						
FORGERY	10	М																						
		F																						
FRAUD	11	М																						
		F																						
EMBEZZLEMENT	12	М																						
		F																						
STOLEN PROPERTY	13	М																						
		F																						
VANDALISM	14	М		1															1	3				
		F									2								2					
WEAPONS	15	М		1				1											2	3				
		F								1									1					
PROSTITUTION	16	М																						
		F		L																				
PROSTITUTION	16a	М																						
		F																						

PRINCIPALITION 105 M												18 Ye	ears of	age a	and ov	er								
SENTINCION 100 N 1																						RACE		
REMORTING 165 M F M M M M M M M M M M M		UCR		18	19	20	21	22	23	24	25 29		35 39		45 49	50 54			тот	WHT	BLK	IND	ASN	PAC
PRINCESSION FORSTITUTION F. M.	ASSISTING OR PROMOTING PROSTITUTION	16b	М																					
PROSITITION 16			F																					
SEX OFFENSES 17 M	PURCHASING PROSTITUTION	16c	М																					
DRUGUSALEMAN 180 F			F																					
DRUG/SALEMAN 150 M F R NARCOTICS 180a M F R NARCOTICS 180b M F R NARCOTICS 180c M F R N NARCOTICS 180c M F R N N N N N N N N N N N N N N N N N N	SEX OFFENSES	17																1	1			1		
NARCOTICS 1806 M			F																					
NARCOTICS 180s M	DRUG/SALE/MAN	180	М																					
MARIJUANA 1908 M F SYNTHETIC NARC 1906 M F S SYNTHETIC NARC 1907 F S SYNTHETIC NARC 1908 M S F S SYNTHETIC NARC 1909 M S SYNTHETIC			F																					
MARLUANA 1806 M	NARCOTICS	180a	М																					
SYNTHETIC NARC 1806 M			F																					
SYNTHETIC NARC 1806 M F	MARIJUANA	180b	М																					
OTHERNON-NARC 180d M			F																					
OTHER/NON-NARC 180d M Image: second control of the large second cont	SYNTHETIC NARC	180c	М																					
OTHER/NON-NARC 180d M Image: second control of the large second cont			F																					
DRUG/POSSESSION 185 M Image: square squa	OTHER/NON-NARC	180d																						
NARCOTICS 1856 M F F SYNTHETIC NARC 1857 M F F SOCKMAKING 19a M			F																					
NARCOTICS 185e M F	DRUG/POSSESSION	185	М						1			1		1			1		4	3	1			
MARIJUANA 185f M F OTHER/NON-NARC 185h M F F D D D D D D D D D D D D D D D D D			F																					
MARIJUANA 1856 M F F SYNTHETIC NARC 1859 M F F S SYNTHETIC NARC 1859 M F F S SYNTHETIC NARC 1850 M F F S SYNTHETIC NARC 1850 M F F S SYNTHETIC NARC 1850 M F S S S S S S S S S S S S S S S S S S	NARCOTICS	185e	М						1			1		1					3	3				
SYNTHETIC NARC 1859 M			F																					
SYNTHETIC NARC 1859	MARIJUANA	185f	М																					
OTHER/NON-NARC 185h M			F																					
OTHER/NON-NARC 185h M F	SYNTHETIC NARC	185g	М																					
F			F																					
19 M	OTHER/NON-NARC	185h	М														1		1		1			
BOOKMAKING			F																					
BOOKMAKING 19a M Image: Month of the property of the	GAMBLING	19	М																					
NUMBERS 19b M			F																					
NUMBERS 19b M Image: Month of the property of the pr	BOOKMAKING	19a	М																					
OTHER GAMBLING 19c M F			F																					
OTHER GAMBLING 19c M Image: Month of the control of	NUMBERS	19b	М																					
FAMILY/CHILD 20 M 2 2 3			F																					
FAMILY/CHILD 20 M 2 2 3	OTHER GAMBLING	19c	М																					
			F																					
	FAMILY/CHILD	20	М										2						2	3				
			F									1							1					

													ugo c											
										Δ	GE											RACE		
CLASSIFICATIONS OF OFFENSES	UCR	SE X	18	19	20	21	22	23	24	25 29	30 34	35 39	40 44	45 49	50 54	55 59	60 64	65 OV	тот	WHT	BLK	IND	ASN	PAC
DRIVING INFLUENCE	21	М		1	2	1	1		1	3	2	2							13	13	1	3		
		F								1	1		1			1			4					
LIQUOR LAWS	22	М																						
		F																						
DRUNKENNESS	23	М																						
		F																						
DISORDERLY CONDUCT	24	М																						
		F																						
VAGRANCY	25	М																						
		F																						
ALL OTHER	26	М					1	1			2		1						5	4		2		
		F					1												1					
SUSPICION	27	М																						
		F																						
HUMAN TRAFFICKING/COMMERCI																								
AL SEX ACTS	30	M																						
HUMAN		F																						
TRAFFICKING/INVOLUNTA RY SERVITUDE	31	М																						
		F																						
TOTAL BY SEX		М		3	2	2	2	3	1	6	11	7	2	1	1		2	1	44	49	4	9		
		F			1		1			3	6	1	3	1	1	1			18					
GRAND TOTAL				3	3	2	3	3	1	9	17	8	5	2	2	1	2	1	62	49	4	9		

					AC	3E						RACE		
CLASSIFICATIONS OF OFFENSES	UCR	SEX	Under 10	10-12	13-14	15	16	17	тот	WHT	BLK	IND	ASN	PAC
MURDER/NONNEG MANSLAUGHTER	01A	М												
		F												
MANSLAUGHTER BY NEGLIGENCE	01B	М												
		F												
RAPE	02	М												
		F												
ROBBERY	03	М												
		F												
AGGRAVATED ASSAULT	04	М				1			1			1		
		F												
BURGLARY	05	М												
		F												
LARCENY	06	М			1				1	5	1			
		F			2	2	1		5					
MOTOR VEHICLE THEFT	07	М	1			2			3	3				
		F												
OTHER ASSAULTS	08	М												
		F												
ARSON	09	М												
		F												
FORGERY	10	М												
		F												
FRAUD	11	М				1			1		1			
		F												
EMBEZZLEMENT	12	М												
		F												
STOLEN PROPERTY	13	М												
		F												
VANDALISM	14	М				4			4	2		2		
		F												
WEAPONS	15	М												
		F												
PROSTITUTION	16	М												
	L	F												
PROSTITUTION	16a	М												
		F												

					AC	3E						RACE		
CLASSIFICATIONS OF OFFENSES	UCR	SEX	Under 10	10-12	13-14	15	16	17	тот	WHT	BLK	IND	ASN	PAC
ASSISTING OR PROMOTING PROSTITUTION	16b	М												
		F												
PURCHASING PROSTITUTION	16c	М												
		F												
SEX OFFENSES	17	М			1				1	1				
		F												
DRUG/SALE/MAN	180	М				1			1	1				
		F												
NARCOTICS	180a	М				1			1	1				
		F												
MARIJUANA	180b	М												
		F												
SYNTHETIC NARC	180c	М												
		F												
OTHER/NON-NARC	180d	М												
		F												
DRUG/POSSESSION	185	М			3	1	1		5	12	1	1		
		F		1	3	4	1		9					
NARCOTICS	185e	М			1				1	4				
		F			1	2			3					
MARIJUANA	185f	М												
		F												
SYNTHETIC NARC	185g													
		F												
OTHER/NON-NARC	185h	М			2	1	1		4	8	1	1		
		F		1	2	2	1		6					
GAMBLING	19	М												
		F												
BOOKMAKING	19a	M												
	1	F												
NUMBERS	19b	M												
OTUED CAMPUNG	40	F												
OTHER GAMBLING	19c	М												
FAMILY/OLIU D		F												
FAMILY/CHILD	20	М												
		F	<u> </u>											

			3 or ago		AC	3E						RACE		
CLASSIFICATIONS OF OFFENSES	UCR	SEX	Under 10	10-12	13-14	15	16	17	тот	WHT	BLK	IND	ASN	PAC
DRIVING INFLUENCE	21	М												
		F												
LIQUOR LAWS	22	М												
		F												
DRUNKENNESS	23	М												
		F												
DISORDERLY CONDUCT	24	М												
		F												
VAGRANCY	25	М												
		F												
ALL OTHER	26	М			1	1			2	1		1		
		F												
SUSPICION	27	М												
		F												
CURFEW	28	М												
		F												
RUN-AWAYS	29	М												
		F												
HUMAN TRAFFICKING/COMMERCIAL SEX ACTS	30	М												
		F												
HUMAN TRAFFICKING/INVOLUNTARY SERVITUDE	31	М												
		F												
TOTAL BY SEX		М	1		6	11	1		19	25	3	5		
		F		1	5	6	2		14					
GRAND TOTAL			1	1	11	17	3		33	25	3	5		

MONTHLY RETURN OF ARSON OFFENSES KNOWN TO LAW ENFORCEMENT

1	2	3	4	5	6	7	8
PROPERTY CLASSIFICATION	Offenses Reported or Known to Police (Include Unfounded and attempts)	Unfounded, i.e. False or Baseless Complaints	Number of Actual Offenses (Column 2 Minus Column 3) (Include Attempts)	Total Offenses Cleared by Arrest or Exceptional Means (Include Column 6)	Number of Clearances Involving Only Persons Under 18 Years of Age	Offenses Where Structures Uninhabited, Abandoned, or not Normally in Use	Estimated Value of Property Damage
STRUCTURAL							
A. Single Occupancy Residential: Houses, Townhouses, Duplexes, etc.							
B. Other Residential: Apartments, Tenements, Flats, Hotels, Motels, Inns, Dormitories, Boarding Houses, etc.							
C. Storage: Barns, Garages, Warehouses, etc.							
D. Industrial/Manufacturing:							
E. Other Commercial: Stores, Restaurants, Offices, etc.							
F. Community/Public: Churches, Jails, Schools, Colleges, Hosptials, etc.	1		1				\$500
G. All Other Structure: Out Buildings, Monuments, Buildings Under Constructions, etc.							
TOTAL STRUCTURAL	1		1				\$500
MOBILE							
H. Motor Vehicles: Automoblies, Trucks, Buses, Motorcycles, etc. UCR Definition							
I. Other Mobile Property: Trailers, Recreational Vehicles, Airplanes, Boats, etc.							
TOTAL MOBILE							
OTHER							
J. TOTAL OTHER Crops, Timber, Fences, Signs, etc.							
TOTAL OTHER							
GRAND TOTAL	1		1				\$500

RETURN A - MONTHLY RETURN OF OFFENSES KNOWN TO POLICE

(1)	(2)	(3)	(4)	(5)	(6)
Classification of Offense	Offenses Reported	Unfounded Offenses	Actual Offenses	Offenses Cleared	Juveniles Only
CRIMINAL HOMICIDE					
MURDER/NONNEG MANSLAUGHTER	1		1	1	
MANSLAUGHTER BY NEGLIGENCE	3		3		
TOTAL	4		4	1	
RAPE					
RAPE	12		12		
ATTEMPTS TO COMMIT RAPE	2		2		
TOTAL	14		14		
ROBBERY					
FIREARM					
KNIFE/CUTTING INSTRUMENT	1		1	1	
OTHER DANGEROUS WEAPON	1		1	1	1
STRONG-ARM (HANDS, FISTS)	1		1		
TOTAL	3		3	2	1
ASSAULT					
FIREARM	13		13	8	
KNIFE OR CUTTING INSTRUMENT	16		16	14	
OTHER DANGEROUS WEAPON	32		32	16	
HANDS, FIST, FEET, AGGRAVATED	69		69	47	2
OTHER ASSAULTS - SIMPLE	178		178	104	1
TOTAL	308		308	189	3
BURGLARY					
FORCIBLE ENTRY	17		17	3	1
UNLAWFUL ENTRY - NO FORCE	10		10		
ATTEMPTED FORCIBLE ENTRY					
TOTAL	27		27	3	1
LARCENY-THEFT					
THEFT (EX MOTOR VEHICLE)	54		54	2	
TOTAL	54		54	2	
MOTOR VEHICLE THEFT					
AUTOS	4		4	2	
TRUCKS AND BUSES					
OTHER VEHICLES	4		4		
TOTAL	8		8	2	
GRAND TOTAL	418		418	199	5

PROPERTY STOLEN BY CLASSIFICATION

CLASSIFICATION OF OFFENSES	NUMBER ACTUAL OFFENSES	VALUE OF PROPERTY STOLEN
MURDER/NONNEG MANSLAUGHTER	1	
RAPE	14	\$ 2,725
ROBBERY		
HIGHWAY (STREET, ALLEYS, ETC.)		
COMMERCIAL HOUSE	1	
GAS OR SERVICE STATION		
CONVENIENCE STORE		
RESIDENCE		
BANK		
MISCELLANEOUS	2	\$ 770
TOTAL ROBBERY	3	\$ 770
BURGLARY		
RESIDENCE (DWELLING)		
NIGHT (6PM-6AM)	16	\$ 2,380
DAY (6AM-6PM)		
UNKNOWN		
NON-RESIDENCE (STORE ETC.)		
NIGHT (6PM-6AM)	10	\$ 63,125
DAY (6AM-6PM)	1	\$ 200
UNKNOWN		·
TOTAL BURGLARY	27	\$ 65,705
LARCENY-THEFT		, ,
\$200 AND OVER	38	\$ 336,445
\$50 TO \$200	6	\$ 616
UNDER \$50	10	\$ 79
TOTAL	54	\$ 337,140
6X. NATURE OF LARCENIES UNDER ITEM 6		
POCKET-PICKING	1	\$ 60
PURSE-SNATCHING		
SHOPLIFTING	7	\$ 1,486
FROM MOTOR VEHICLE	3	
MOTOR VEHICLE PARTS & ACCESSORIES		, , , , , , , ,
BICYCLES	1	\$ 150
FROM BUILDING(EX C&H)	10	\$ 6,795
FROM COIN-OP MACHINES		, , , , ,
ALL OTHER	32	\$ 324,050
TOTAL LARCENY	54	\$ 337,140
MOTOR VEHICLE THEFT	8	\$ 91,500
STOLEN & RECOVERED LOCALLY	2	
STOLEN LOCALLY & RECOVERED OTHER		
TOTAL STOLEN OTHER & RECOVERED LOCAL	2	
STOLEN IN OTHER JURIS & RECOVERED LOCALLY		
TOTAL MOTOR VEHICLE THEFT	8	\$ 91,500
GRAND TOTAL	108	. ,
GRAND TOTAL	100	ə 497,04U

PROPERTY BY TYPE AND VALUE

Type of Property	Monetary Value of Property	Stolen in Your Jurisdiction
(1)	STOLEN (2)	RECOVERED (3)
CURRENCY, NOTES, ETC.	\$ 223,484	\$ 818
JEWELRY & PRECIOUS METALS	\$ 39,210	\$ 860
CLOTHING AND FURS	\$ 832	\$ 10
LOCALLY STOLEN MOTOR VEHICLE	\$ 91,500	\$ 84,500
OFFICE EQUIPMENT	\$ 220	\$ 1,000
TV, RADIOS, CAMERAS, ETC.	\$ 7,081	\$ 5,122
FIREARMS	\$ 2,750	\$ 550
HOUSEHOLD GOODS	\$ 673	\$ 673
CONSUMABLE GOODS	\$ 771	\$ 560
LIVESTOCK		
MISCELLANEOUS	\$ 131,319	\$ 87,260
GRAND TOTAL	\$ 497,840	\$ 181,353

MANSLAUGHTER BY APPLICATION F												18 Ye	ears of	age a	and ov	er									
MANSALAHTER BY 18 19 19 19 19 19 19 19 19 19 19 19 19 19												_											RACE		
MANSALACHTER O1A M. 1 F. 0 O1B M. 0 O1B RAPE O2 M. 0 M. 0 O1B RAPE O2 M. 0	OFFENSES	UCR	SE X	18	19	20	21	22	23	24	25 29		35 39		45 49	50 54		60 64		тот	WHT	BLK	IND	ASN	PAC
MANSLAUFTER BY NEGLICIENCE OID M O M OID M OID OID M OID OID	MURDER/NONNEG MANSLAUGHTER	01A	М	1							1									2			2		
NEGLICIÈNCE 19			F																						
ROBBERY O2 M	MANSLAUGHTER BY NEGLIGENCE	01B	М									1								1			1		
ROBBERY O3 M			F																						
ROBBERY OB F OB N OB N OB N OB OB OB OB O	RAPE	02	М								1	1								2			2		
AGGRAVATED ASSAULT OF FORCERY TO MA 1 1 2 3 3 2 1 1 1 2 7 8 9 7 1 2 2 2 1 1 1 1 1 42 1 1 49 AGGRAVATED ASSAULT OF FORCERY OF M 1 1 2 3 3 2 1 1 1 1 2 7 8 9 7 1 2 2 2 2 1 1 1 1 1 42 1 1 49 AGGRAVATED ASSAULT OF M 2 1 1 1 1 1 2 1 1 1 1 1 1 1 1 1 1 1 1			F																						
AGGRAVATED ASSAULT O4 M 10 1 2 3 3 2 1 1 1 2 2 7 9 9 7 1 2 2 2 1 1 1 1 1 42 1 1 42 1 1 49 1 1 49 1 1 49 1 1 49 1 1 49 1 1 1 49 1 1 1 1	ROBBERY	03	М									1								1			1		
BURGLARY OF M I D D D D D D D D D D D D D D D D D D			F																						
BURGLARY 65	AGGRAVATED ASSAULT	04	М	1	2	3	2	1	1	2	7	9	7		2	2	1	1	1	42		1	49		
LARCENY OB M I F OB M OB OB			F								1	2	2	2	1					8					
LARCENY O	BURGLARY	05	М								2									2			2		
MOTOR VEHICLE THEFT OF MOTOR			F																						
MOTOR VEHICLE THEFT O7 M R R R R N	LARCENY	06	М	1																1			2		
OTHER ASSAULTS 08			F														1			1					
OTHER ASSAULTS 08	MOTOR VEHICLE THEFT	07	М								1									1			2		
FORGERY 10 M F 11 M F 12 M M M M M M M M M M M M M			F	1																1					
ARSON 09 M	OTHER ASSAULTS	08	М	4	1	4	3	1	3	5	30	15	7	8	7	9	4	2	1	104	3	1	127	3	
FORGERY 10 M			F	2			2			1	11	5	4	1	2	1	1			30					
FORGERY 10	ARSON	09	М																						
FRAUD 11			F																						
FRAUD 11	FORGERY	10	М																						
F			F																						
EMBEZZLEMENT 12	FRAUD	11	М																						
F 1 1 1 1 1 1 1 1 1			F																						
STOLEN PROPERTY 13 M	EMBEZZLEMENT	12	М																						
VANDALISM 14			F																						
VANDALISM 14 M 1 1 1 1 1 1 7 3 4 1 1 19 1 26 WEAPONS 15 M 1 2 1 1 1 5 5 5 PROSTITUTION 16 M 1 <t< td=""><td>STOLEN PROPERTY</td><td>13</td><td>М</td><td></td><td></td><td></td><td></td><td></td><td></td><td></td><td></td><td></td><td></td><td></td><td></td><td></td><td></td><td></td><td></td><td></td><td></td><td></td><td></td><td></td><td></td></t<>	STOLEN PROPERTY	13	М																						
F 1 1 2 3 1 8 8			F																						
WEAPONS 15 M 2 1 1 1 5 5 PROSTITUTION 16 M 0	VANDALISM	14	М			1		1	1	1	7	3	4					1		19		1	26		
PROSTITUTION 16a M			F		1					1	2	3		1						8					
PROSTITUTION 16 M F IIIIIIIIIIIIIIIIIIIIIIIIIIIIIIIIIIII	WEAPONS	15	М							2	1	1			1					5			5		
PROSTITUTION 16a M			F																						
PROSTITUTION 16a M	PROSTITUTION	16	М																						
			F																						
	PROSTITUTION	16a	М																						
, , , , , , , , , , , , , , , , , , ,			F																						

											18 Ye	ears of	age a	and ov	er									
											GE											RACE		
CLASSIFICATIONS OF OFFENSES	UCR	SE X	18	19	20	21	22	23	24	25 29	30 34	35 39	40 44	45 49	50 54	55 59	60 64	65 OV	тот	WHT	BLK	IND	ASN	PAC
ASSISTING OR PROMOTING PROSTITUTION	16b	М																						
		F																						
PURCHASING PROSTITUTION	16c	М																						
		F																						
SEX OFFENSES	17	М																						
		F																						
DRUG/SALE/MAN	180	М																						
		F																						
NARCOTICS	180a	М																						
		F																						
MARIJUANA	180b	М																						
		F																						
SYNTHETIC NARC	180c	М																						
		F																						
OTHER/NON-NARC	180d	М																						
		F																						
DRUG/POSSESSION	185	М																						
		F																						
NARCOTICS	185e	М																						
		F																						
MARIJUANA	185f	М																						
	-	F																						
SYNTHETIC NARC	185g	М																						
		F																						
OTHER/NON-NARC	185h																							
		F																						
GAMBLING	19	М																						
		F																						
BOOKMAKING	19a	М																						
	-	F																						
NUMBERS	19b	М																						
OTHER CAMPUNG	1	F																						
OTHER GAMBLING	19c	М																						
FAMILY/OLIVE	-	F																						
FAMILY/CHILD	20	М																						
		F																						

F													ais oi	age c		<u>.</u>									
OFFINISH UCR X 10 10 10 10 10 10 10											Α	GE											RACE		
F	CLASSIFICATIONS OF OFFENSES	UCR	SE X	18	19	20	21	22	23	24	25 29	30 34	35 39		45 49	50 54	55 59	60 64		тот	WHT	BLK	IND	ASN	PAC
ACTION COUNTY C	DRIVING INFLUENCE	21	М				1		2	2	9	4				4				22	1		26	1	
PRUNKENNESS 23 M F R N N N N N N N N N N N N			F								2		1	1	1	1				6					
RUNKENNESS 23	LIQUOR LAWS	22	М																						
SOSORDERLY CONDUCT 24 M			F																						
SORDERLY CONDUCT 24 M	DRUNKENNESS	23	М																						
F 1 1 1 1 1 1 1 1 1			F																						
AGRANCY 25	DISORDERLY CONDUCT	24	М		1	1	1			1	6	1	1	1	2	1				16	1		19	1	
ALL OTHER 26			F								2	1	1	1						5					
ALL OTHER 26 M 1 1 1 3 2 2 2 3 18 10 18 10 8 5 6	VAGRANCY	25	М																						
SUSPICION 27			F																						
SUSPICION 27	ALL OTHER	26	М	1	1	3	2	2	2	3	18	10	18	10	8	5	6			89	1		111	3	
HUMAN RAFFICKING/COMMERCI LL SEX ACTS 30 M F M M A B B B B B B B B B B B B			F				1				10	9	1	1	1	3				26					
HUMAN (RAFFICKING/COMMERCI) 30 M F	SUSPICION	27	М																						
Name			F																						
AL SEX ACTS 30 M F	HUMAN TRAFFICKING/COMMERCI																								
HUMAN RAFFICKING/INVOLUNTA RY SERVITUDE M	AL SEX ACTS	30	М																						
TRAFFICKING/INVOLUNTA			F																						
F	HUMAN TRAFFICKING/INVOLUNTA RY SERVITUDE		М																						
TOTAL BY SEX M 8 5 12 9 5 9 16 83 46 37 19 20 21 11 4 2 307 6 3 375 8 F 3 1 3 2 28 20 9 7 5 5 2 85																									
F 3 1 3 2 28 20 9 7 5 5 2 85																									
F 3 1 3 2 28 20 9 7 5 5 2 85	TOTAL BY SEX		М	8	5	12	9	5	9	16	83	46	37	19	20	21	11	4	2	307	6	3	375	8	
																			_		Ŭ	Ŭ	0.0	J	
GRAND TOTAL 11 6 12 12 5 9 18 111 66 46 26 25 26 13 4 2 392 6 3 375 8				Ť			Ť			<u> </u>			Ť			Ť	_			- 00					
	GRAND TOTAL			11	6	12	12	5	9	18	111	66	46	26	25	26	13	4	2	392	6	3	375	8	

	under	TO TEAT	s or age											
			Under		AC							RACE		
CLASSIFICATIONS OF OFFENSES	UCR	SEX	10	10-12	13-14	15	16	17	тот	WHT	BLK	IND	ASN	PAC
MURDER/NONNEG MANSLAUGHTER	01A	М												
		F												
MANSLAUGHTER BY NEGLIGENCE	01B	М												
		F												
RAPE	02	М												
		F												
ROBBERY	03	М					1		1			1		
		F												
AGGRAVATED ASSAULT	04	М												
		F												
BURGLARY	05	М			1			1	2			3		
		F					1		1					
LARCENY	06	М												
		F												
MOTOR VEHICLE THEFT	07	М												
		F												
OTHER ASSAULTS	08	М					1		1			3		
OTHER ASSAULTS	00	F				1	'	1	2			3		
ADDON	00					ı		1	2					
ARSON	09	M _												
		F												
FORGERY	10	М												
		F												
FRAUD	11	М												
		F												
EMBEZZLEMENT	12	М												
		F												
STOLEN PROPERTY	13	М												
		F												
VANDALISM	14	М						1	1			2		
		F					1		1					
WEAPONS	15	М												
		F												
PROSTITUTION	16	М												
		F												
PROSTITUTION	16a	М												
		F												
			L	L	l		l							

	under	10 Tea	rs or age	-										
					AC	SE.						RACE		
CLASSIFICATIONS OF OFFENSES	UCR	SEX	Under 10	10-12	13-14	15	16	17	тот	WHT	BLK	IND	ASN	PAC
ASSISTING OR PROMOTING PROSTITUTION	16b	М												
		F												
PURCHASING PROSTITUTION	16c	М												
		F												
SEX OFFENSES	17	M												
SEX OFFEINSES	''	F												
DRUG/SALE/MAN	180	М												
		F												
NARCOTICS	180a	М												
		F												
MARIJUANA	180b	М												
		F												
SYNTHETIC NARC	180c	М												
		F												
OTHER/NON-NARC	180d	М												
		F												
DRILC/DOSSESSION	105													
DRUG/POSSESSION	185	M _												
		F												
NARCOTICS	185e	M												
		F												
MARIJUANA	185f	М												
		F												
SYNTHETIC NARC	185g	М												
		F												
OTHER/NON-NARC	185h	М												
		F												
GAMBLING	19	М												
		F												
POOMANANO	40													
BOOKMAKING	19a	M _												
	_	F												
NUMBERS	19b	М												
		F												
OTHER GAMBLING	19c	М												
		F												
FAMILY/CHILD	20	М												
		F												

	4.146.	10 1001	rs or age	_	AC	26						RACE		
CLASSIFICATIONS OF OFFENSES	UCR	SEX	Under 10	10-12		15	16	17	тот	WHT	BLK	IND	ASN	PAC
DRIVING INFLUENCE	21	M	10	10 12	10 14	10	10	.,	101	••••	DER	IND	AOIT	IAO
BRIVING IN ESERGE		F												
LIQUOR LAWS	22	М										1		
ENGON EAVIO	22	F				1			1			<u>'</u>		
DRUNKENNESS	23	M							•					
		F												
DISORDERLY CONDUCT	24	М												
		F												
VAGRANCY	25	М												
		F												
ALL OTHER	26	М						2	2			2		
		F												
SUSPICION	27	М												
		F												
CURFEW	28	М												
		F												
RUN-AWAYS	29	М												
		F												
HUMAN TRAFFICKING/COMMERCIAL SEX ACTS	30	М												
		F												
HUMAN TRAFFICKING/INVOLUNTARY SERVITUDE	31	М												
		F												
TOTAL BY SEX		М			1		2	4	7			12		
		F				2	2	1	5					
GRAND TOTAL					1	2	4	5	12			12		

RETURN A - MONTHLY RETURN OF OFFENSES KNOWN TO POLICE

(1)	(2)	(3)	(4)	(5)	(6)
Classification of Offense	Offenses Reported	Unfounded Offenses	Actual Offenses	Offenses Cleared	Juveniles Only
CRIMINAL HOMICIDE					
MURDER/NONNEG MANSLAUGHTER					
MANSLAUGHTER BY NEGLIGENCE	1		1	1	
TOTAL	1		1	1	
RAPE					
RAPE	4	1	3	2	1
ATTEMPTS TO COMMIT RAPE					
TOTAL	4	1	3	2	1
ROBBERY					
FIREARM					
KNIFE/CUTTING INSTRUMENT	1		1	1	
OTHER DANGEROUS WEAPON					
STRONG-ARM (HANDS, FISTS)	1		1		
TOTAL	2		2	1	
ASSAULT					
FIREARM	2		2	2	
KNIFE OR CUTTING INSTRUMENT	6		6	6	
OTHER DANGEROUS WEAPON	7		7	7	
HANDS, FIST, FEET, AGGRAVATED	6		6	6	
OTHER ASSAULTS - SIMPLE	91	15	76	68	7
TOTAL	112	15	97	89	7
BURGLARY					
FORCIBLE ENTRY	4		4	3	
UNLAWFUL ENTRY - NO FORCE	9	1	8	2	
ATTEMPTED FORCIBLE ENTRY					
TOTAL	13	1	12	5	
LARCENY-THEFT					
THEFT (EX MOTOR VEHICLE)	233	18	215	56	3
TOTAL	233	18	215	56	3
MOTOR VEHICLE THEFT					
AUTOS	11	3	8	2	
TRUCKS AND BUSES	8		8	2	
OTHER VEHICLES	1		1	1	
TOTAL	20	3	17	5	
GRAND TOTAL	385	38	347	159	11

PROPERTY STOLEN BY CLASSIFICATION

CLASSIFICATION OF OFFENSES	NUMBER ACTUAL OFFENSES	VALUE OF PROPERTY STOLEN
MURDER/NONNEG MANSLAUGHTER		
RAPE	3	
ROBBERY		
HIGHWAY (STREET, ALLEYS, ETC.)		
COMMERCIAL HOUSE		
GAS OR SERVICE STATION		
CONVENIENCE STORE		
RESIDENCE	1	\$ 100
BANK		
MISCELLANEOUS	1	\$ 3,000
TOTAL ROBBERY	2	\$ 3,100
BURGLARY		
RESIDENCE (DWELLING)		
NIGHT (6PM-6AM)	5	\$ 14,144
DAY (6AM-6PM)	1	\$ 594
UNKNOWN	2	\$ 20,040
NON-RESIDENCE (STORE ETC.)		
NIGHT (6PM-6AM)	2	\$ 109
DAY (6AM-6PM)	1	·
UNKNOWN	1	\$ 12,316
TOTAL BURGLARY	12	\$ 47,203
LARCENY-THEFT		
\$200 AND OVER	100	\$ 143,249
\$50 TO \$200	65	\$ 6,505
UNDER \$50	50	\$ 874
TOTAL	215	\$ 150,628
6X. NATURE OF LARCENIES UNDER ITEM 6		· · ·
POCKET-PICKING		
PURSE-SNATCHING		
SHOPLIFTING	38	\$ 3,732
FROM MOTOR VEHICLE	66	\$ 49,419
MOTOR VEHICLE PARTS & ACCESSORIES	5	\$ 11,395
BICYCLES	21	\$ 6,538
FROM BUILDING(EX C&H)	57	\$ 53,159
FROM COIN-OP MACHINES	1	\$ 50
ALL OTHER	27	\$ 26,335
TOTAL LARCENY	215	\$ 150,628
MOTOR VEHICLE THEFT	17	\$ 77,025
STOLEN & RECOVERED LOCALLY	11	, ,
STOLEN LOCALLY & RECOVERED OTHER	1	
TOTAL STOLEN OTHER & RECOVERED LOCAL	12	
STOLEN IN OTHER JURIS & RECOVERED LOCALLY	4	
TOTAL MOTOR VEHICLE THEFT	17	\$ 77,025
GRAND TOTAL	249	

PROPERTY BY TYPE AND VALUE

Type of Property	Monetary Value of Property	Stolen in Your Jurisdiction
(1)	STOLEN (2)	RECOVERED (3)
CURRENCY, NOTES, ETC.	\$ 17,485	
JEWELRY & PRECIOUS METALS	\$ 21,850	
CLOTHING AND FURS	\$ 5,595	\$ 919
LOCALLY STOLEN MOTOR VEHICLE	\$ 87,525	\$ 75,200
OFFICE EQUIPMENT	\$ 4,490	
TV, RADIOS, CAMERAS, ETC.	\$ 3,351	\$ 500
FIREARMS	\$ 21,768	\$ 4,449
HOUSEHOLD GOODS	\$ 19,453	\$ 758
CONSUMABLE GOODS	\$ 14,690	\$ 3,149
LIVESTOCK		
MISCELLANEOUS	\$ 81,749	\$ 11,355
GRAND TOTAL	\$ 277,956	\$ 96,330

LAW ENFORCEMENT OFFICERS KILLED OR ASSAULTED

		Ту	pe of V	/eapon				Туре	of Assig	nment			
	Total		Knife or other	Other	Hands, fists,	Two-	One-c		Detect special	ive or assign.	Ot	her	Officer
	assaults by weapon	Firearm	cutting instru- ment	danger -ous weapon	feet, etc.	officer vehicle	Alone	Asst	Alone	Ast	Alone	Asst	assaults cleared
Type of activity	А	В	С	D	Е	F	G	Н		J	K	L	M
Responding to disturbance calls (family quarrels, person with firearm, etc.	1				1			1					1
2. Burglaries in progress or pursuing burglary suspects													
3. Robberies in progress or pursuing robbery suspects													
4. Attempting other arrests	2		2				2						2
5. Civil disorder (riot, mass disobedience, etc.)													
6. Handling, transporting, custody of prisoners													
7. Investigating suspicious persons or circumstances	1				1			1					1
8. Ambush – no warning													
9. Mentally deranged	1				1			1					1
10. Traffic pursuits and stops													
11. All other	1				1		1						1
12. TOTAL (1-11)	6		2		4		3	3					6
13. Number with person injury													
14. Number without personal injury	6		2		4	1							

15. Time of assaults	12 AM	2 AM	4 AM	6 AM	8 AM	10 AM	NOON	2 PM	4 PM	6 PM	8 PM	10 PM	UNK
			1		1		3		1				

											18 Ye	ears of	age a	ind ov	er									
										_	GE											RACE		
CLASSIFICATIONS OF OFFENSES	UCR	SE X	18	19	20	21	22	23	24	25 29	30 34	35 39	40 44	45 49	50 54	55 59	60 64	65 OV	тот	WHT	BLK	IND	ASN	PAC
MURDER/NONNEG MANSLAUGHTER	01A	М																						
		F																						
MANSLAUGHTER BY NEGLIGENCE	01B	М					1												1	1				
		F																						
RAPE	02	М																						
		F																						
ROBBERY	03	М																				1		
		F									1								1					
AGGRAVATED ASSAULT	04	М			2		1			2		3	3						11	10		5		
		F	1			1			1				1						4					
BURGLARY	05	М								1	1						1		3	3				
		F																						
LARCENY	06	М			8			1	3	8	12	5	6	3			1		47	56	4	6		
		F		1	1			1	2	2	4	4	2	2					19					
MOTOR VEHICLE THEFT	07	М					1						1				1		3	2		1	1	
		F									1								1					
OTHER ASSAULTS	08	М		5	4					18	6	7	3	4	3	2			52	48	2	17	2	
		F	1		1			1	1	3	3	3	1		3				17					
ARSON	09	М																						
		F																						
FORGERY	10	М		1					1			1							3	2	1	1		
		F										1							1					
FRAUD	11	М							1	1	1	1							4	4	1	1		
		F		1						1									2					
EMBEZZLEMENT	12	М																						
		F																						
STOLEN PROPERTY	13	М							2		1			1	1				5	4		1		
		F																						
VANDALISM	14	М			1			1		4	2	1		1					10	9		3		
		F								1	1								2					
WEAPONS	15	М		2		1			2	3			3					1	12	11		1		
		F																						
PROOSTITUTION AND COMMERCIALIZED VICE	16	М																						
		F																						
PROSTITUTION	16a	М																						

OFFENSES UCR X 18 19 20 21 22 23 24 29 34 39 44 49 54 59 64 0 ASSISTING OR	65				RACE		
OFFENSES UCR X 18 19 20 21 22 23 24 29 34 39 44 49 54 59 64 0 ASSISTING OR	65				TAGE		
	ov .	тот	WHT	BLK	IND	ASN	PAC
PROMOTING PROSTITUTION 16b M M							
F							
PURCHASING PROSTITUTION 16c M							
F							
SEX OFFENSES 17 M 1 2 1		4	3		1		
F							
DRUG/SALE/MAN 180 M 1 1 1 2 2 1 2 4		13	17		4		
F 1 2 2 3		8					
NARCOTICS 180a M 1 1 1 1 1 1 1 1 1 1 1 1 1 1 1 1 1 1		2	2		1		
F 1		1					
MARIJUANA 180b M					1		
F 1		1					
SYNTHETIC NARC 180c M 1 1 1 1 1		3	5				
F 1 1 1		2					
OTHER/NON-NARC 180d M 2 1 1 4		8	10		2		
F 2 2 2		4					
DRUG/POSSESSION 185 M 1 1 1 1 2 1		7	5	1	2		
F 1		1					
NARCOTICS 185e M 1 2		3	3				
F							
MARIJUANA 185f M							
F							
SYNTHETIC NARC 185g M 1		1		1			
F							
OTHER/NON-NARC 185h M 1 1 1		3	2		2		
F 1		1					
GAMBLING 19 M							
F							
BOOKMAKING 19a M							
F							
NUMBERS 19b M							
F							
OTHER GAMBLING 19c M							
F							
FAMILY/CHILD 20 M			1				
F 1 1 1 1 1 1 1 1 1 1 1 1 1 1 1 1 1 1 1		1					

										Δ	GE											RACE		
CLASSIFICATIONS OF OFFENSES	UCR	SE X	18	19	20	21	22	23	24	25 29	30 34	35 39	40 44	45 49	50 54	55 59	60 64	65 OV	тот	WHT	BLK	IND	ASN	PAC
DRIVING INFLUENCE	21	М	1			2	1	1	1	11	3	7	3	2	1	1	3		37	43		13		
		F	1	1		2		1		4			3	3		3	1		19					
LIQUOR LAWS	22	М																						
		F																						
DRUNKENNESS	23	М												1					1	1				
		F																						
DISORDERLY CONDUCT	24	М			2					1			1						4	3		1		
		F																						
VAGRANCY	25	М																						
		F																						
ALL OTHER	26	М	1	4	7			3	1	14	12	5	8	6	6	7	3	1	78	82	3	13		
		F		4		1	1		1	5		1	3	2	1	1			20					
SUSPICION	27	М																						
		F																						
HUMAN TRAFFICKING/COMMERCI AL SEX ACTS	30	М																						
		F																						
HUMAN TRAFFICKING/INVOLUNTA RY SERVITUDE	31	М																						
		F																						
TOTAL BY SEX		М	4	13	25	3	4	6	14	67	41	32	34	19	11	11	9	2	295	305	12	71	3	
		F	3	8	2	4	1	3	7	18	13	10	10	8	4	4	1		96					
GRAND TOTAL			7	21	27	7	5	9	21	85	54	42	44	27	15	15	10	2	391	305	12	71	3	

					AC	3E						RACE		
CLASSIFICATIONS OF OFFENSES	UCR	SEX	Under 10	10-12	13-14	15	16	17	тот	WHT	BLK	IND	ASN	PAC
MURDER/NONNEG MANSLAUGHTER	01A	М												
		F												
MANSLAUGHTER BY NEGLIGENCE	01B	М												
		F												
RAPE	02	М												
		F												
ROBBERY	03	М												
		F												
AGGRAVATED ASSAULT	04	М												
		F												
BURGLARY	05	М												
		F												
LARCENY	06	М					1	1	2	2				
		F												
MOTOR VEHICLE THEFT	07	М												
		F												
OTHER ASSAULTS	08	М					1	3	4	6		2		
		F				1		3	4					
ARSON	09	М												
		F												
FORGERY	10	М												
		F												
FRAUD	11	М												
		F												
EMBEZZLEMENT	12	М												
		F												
STOLEN PROPERTY	13	М												
		F												
VANDALISM	14	М			2		1	1	4	2	1	1		
		F												
WEAPONS	15	М				1			1	1				
		F												
PROSTITUTION	16	М												
		F												
PROSTITUTION	16a	М												
		F												

					AC	3E						RACE		
CLASSIFICATIONS OF OFFENSES	UCR	SEX	Under 10	10-12	13-14	15	16	17	тот	WHT	BLK	IND	ASN	PAC
ASSISTING OR PROMOTING PROSTITUTION	16b	М												
		F												
PURCHASING PROSTITUTION	16c	М												
		F												
SEX OFFENSES	17	М												
		F												
DRUG/SALE/MAN	180	М			1				1	1				
		F												
NARCOTICS	180a	М			1				1	1				
		F												
MARIJUANA	180b	М												
		F												
SYNTHETIC NARC	180c	М												
		F												
OTHER/NON-NARC	180d	М												
		F												
DRUG/POSSESSION	185	М					1		1	1				
		F												
NARCOTICS	185e	М												
		F												
MARIJUANA	185f	М					1		1	1				
		F												
SYNTHETIC NARC	185g	М												
		F												
OTHER/NON-NARC	185h	М												
		F												
GAMBLING	19	М												
		F												
BOOKMAKING	19a	М												
		F												
NUMBERS	19b	М												
		F												
OTHER GAMBLING	19c	М												
		F												
FAMILY/CHILD	20	М												
		F												

					AC	βE						RACE		
CLASSIFICATIONS OF OFFENSES	UCR	SEX	Under 10	10-12	13-14	15	16	17	тот	WHT	BLK	IND	ASN	PAC
DRIVING INFLUENCE	21	М												
		F												
LIQUOR LAWS	22	М												
		F												
DRUNKENNESS	23	М												
		F												
DISORDERLY CONDUCT	24	М												
		F												
VAGRANCY	25	М												
		F												
ALL OTHER	26	М			2	2		2	6	4	2			
		F												
SUSPICION	27	М												
		F												
CURFEW	28	М												
		F												
RUN-AWAYS	29	М												
		F												
HUMAN TRAFFICKING/COMMERCIAL SEX ACTS	30	М												
		F												
HUMAN TRAFFICKING/INVOLUNTARY SERVITUDE	31	М												
		F												
TOTAL BY SEX		М			5	3	4	7	19	17	3	3		
		F				1		3	4					
GRAND TOTAL					5	4	4	10	23	17	3	3		

RETURN A - MONTHLY RETURN OF OFFENSES KNOWN TO POLICE

	(1)	(2)	(3)	(4)	(5)	(6)
	Classification of Offense	Offenses Reported	Unfounded Offenses	Actual Offenses	Offenses Cleared	Juveniles Only
CRIMINAL	HOMICIDE					
	IURDER/NONNEG MANSLAUGHTER					
	IANSLAUGHTER BY NEGLIGENCE					
	TOTAL					
RAPE						
F	APE					
A	TTEMPTS TO COMMIT RAPE					
_	TOTAL					
ROBBERY						
F	IREARM		1			
	NIFE/CUTTING INSTRUMENT		1			
	OTHER DANGEROUS WEAPON		1			
_	TRONG-ARM (HANDS, FISTS)	1		1		
_	TOTAL	1		1		
ASSAULT						
F	IREARM	1		1		
_	NIFE OR CUTTING INSTRUMENT	2	1	2	2	
_	OTHER DANGEROUS WEAPON	1		1		
_	IANDS, FIST, FEET, AGGRAVATED	5		5	3	
_	OTHER ASSAULTS - SIMPLE	52	12	40	12	
_	TOTAL	61	12	49	17	
BURGLAR	7					
F	ORCIBLE ENTRY	7	1	6	1	
_	INLAWFUL ENTRY - NO FORCE	7	1	6	2	
_	TTEMPTED FORCIBLE ENTRY	3		3		
-	TOTAL	17	2	15	3	
LARCENY-	THEFT					
	HEFT (EX MOTOR VEHICLE)	72	16	56		
<u> </u>	TOTAL	72	16	56		
MOTOR VE	HICLE THEFT	· -	1			
_	LITOS	7	3	4		
_	UTOS RUCKS AND BUSES	2	 	2	2	+
_	RUCKS AND BUSES OTHER VEHICLES		1			
-		9	3	6	2	
	TOTAL GRAND TOTAL	1 60	33	127	22	

PROPERTY STOLEN BY CLASSIFICATION

MURDER/NONNEG MANSLAUGHTER		
RAPE		
ROBBERY		
HIGHWAY (STREET, ALLEYS, ETC.)	1	\$ 10
COMMERCIAL HOUSE		
GAS OR SERVICE STATION		
CONVENIENCE STORE		
RESIDENCE		
BANK		
MISCELLANEOUS		
TOTAL ROBBERY	1	\$ 10
BURGLARY		
RESIDENCE (DWELLING)		
NIGHT (6PM-6AM)		
DAY (6AM-6PM)		
UNKNOWN	4	\$ 1,278
NON-RESIDENCE (STORE ETC.)		
NIGHT (6PM-6AM)	7	\$ 6,196
DAY (6AM-6PM)		
UNKNOWN	4	\$ 11,800
TOTAL BURGLARY	15	\$ 19,274
LARCENY-THEFT		
\$200 AND OVER	18	\$ 23,003
\$50 TO \$200	20	\$ 1,730
UNDER \$50	18	
TOTAL	56	\$ 25,097
6X. NATURE OF LARCENIES UNDER ITEM 6		
POCKET-PICKING	1	\$ 130
PURSE-SNATCHING		
SHOPLIFTING	6	\$ 131
FROM MOTOR VEHICLE	4	\$ 900
MOTOR VEHICLE PARTS & ACCESSORIES	5	\$ 821
BICYCLES	4	\$ 650
FROM BUILDING(EX C&H)	13	
FROM COIN-OP MACHINES	1	\$ 50
ALL OTHER	22	\$ 20,753
TOTAL LARCENY	56	\$ 25,097
MOTOR VEHICLE THEFT	6	
STOLEN & RECOVERED LOCALLY	6	
STOLEN LOCALLY & RECOVERED OTHER	1	+ ,
TOTAL STOLEN OTHER & RECOVERED LOCAL	7	\$ 86,542
STOLEN IN OTHER JURIS & RECOVERED LOCALLY		, , , , ,
TOTAL MOTOR VEHICLE THEFT	6	\$ 14,500
GRAND TOTAL	78	

PROPERTY BY TYPE AND VALUE

Type of Property	Monetary Value of Property	Stolen in Your Jurisdiction
(1)	STOLEN (2)	RECOVERED (3)
CURRENCY, NOTES, ETC.	\$ 140	
JEWELRY & PRECIOUS METALS	\$ 2,400	
CLOTHING AND FURS	\$ 100	
LOCALLY STOLEN MOTOR VEHICLE	\$ 13,000	\$ 27,000
OFFICE EQUIPMENT		
TV, RADIOS, CAMERAS, ETC.	\$ 430	
FIREARMS	\$ 497	
HOUSEHOLD GOODS	\$ 2,868	\$ 268
CONSUMABLE GOODS	\$ 170	
LIVESTOCK		
MISCELLANEOUS	\$ 39,276	\$ 10,739
GRAND TOTAL	\$ 58,881	\$ 38,007

LAW ENFORCEMENT OFFICERS KILLED OR ASSAULTED

		Ty	ype of V	Veapon				Type o	of Assig	nment			
	Total		Knife or other	Other	Hands, fists,	Two-	One-o veh		Detect special	tive or assign.	Oti	her	Officer
	assaults by weapon	Firearm	cutting instru- ment	danger -ous weapon	feet, etc.	officer vehicle	Alone	Asst	Alone	Ast	Alone	Asst	assaults cleared
Type of activity	Α	В	С	D	E	F	G	Н	I	J	K	L	М
Responding to disturbance calls (family quarrels, person with firearm, etc.													
2. Burglaries in progress or pursuing burglary suspects													
3. Robberies in progress or pursuing robbery suspects													
4. Attempting other arrests													
5. Civil disorder (riot, mass disobedience, etc.)													
6. Handling, transporting, custody of prisoners													
7. Investigating suspicious persons or circumstances													
8. Ambush – no warning													
9. Mentally deranged													
10. Traffic pursuits and stops													
11. All other	2		2			2							2
12. TOTAL (1-11)	2		2			2							2
13. Number with person injury													
14. Number without personal injury	2		2										
15. Time of assaults	12 AM	2 AM	4 AM	6 AM	8 AM	10 AM	NOON	2 PM	4 PM	6 PM	8 PM	10 PM	UNK

15. Time of assaults	12 AM	2 AM	4 AM	6 AM	8 AM	10 AM	NOON	2 PM	4 PM	6 PM	8 PM	10 PM	UNK
					2								

MANSLAUCHTER BY 1018												18 Ye	ears of	age a	and ov	er									
Markenesing	01 4001510 4510 110 05				<u> </u>	<u> </u>	ı	<u> </u>		ı				l 40	L 45		l	۵۵ ا	05				RACE		
MANSLAUGHTER O'A P O N O N O N O N O N O N O N O N O N O	OFFENSES	UCR	X	18	19	20	21	22	23	24	25 29		35 39		45 49	50 54		60 64		тот	WHT	BLK	IND	ASN	PAC
MANSLAGHTER BY NEGLIGENCE 01	MURDER/NONNEG MANSLAUGHTER	01A	М																						
NEGLICIÈNCE Part Marche			F																						
RAPE ROBERY ROBE	MANSLAUGHTER BY NEGLIGENCE	01B	М																						
ROBBERY OB OB OB OB OB OB OB OB OB O			F																						
ROBERY RO	RAPE	02	М																						
AGGRAVATED ASSAULT OF TOTAL PROPERTY OF TOTAL PRO			F																						
AGGRAVATED ASSAULT OFFICIAL STATES ASSAULTS OFFICIAL STATES ASSAULTS	ROBBERY	03	М																						
BURGLARY F			F																						
BURGLARY 1	AGGRAVATED ASSAULT	04	М	1							2									3	2	1	2		
F			F													2				2					
LARCENY OB OB OB OB OB OB OB OB OB O	BURGLARY	05	М											1		1				2	3				
MOTOR VEHICLE THEFT OF THE SASAULTS OF			F						1											1					
MOTOR VEHICLE THEFT OFFICIAL MARKET	LARCENY	06	М																						
OTHER ASSAULTS 08 M			F																						
OTHER ASSAULTS 08	MOTOR VEHICLE THEFT	07	М								1						2			3	3				
ARSON 09 M 0 0 0 0 0 0 0 0 0 0 0 0 0 0 0 0 0			F																						
ARSON 09 M	OTHER ASSAULTS	08	М				1				3	2	1	2			1			10	9		3		
FORGERY 10 M R N N N N N N N N N N N N			F								1	1								2					
FORGERY 10 M R N N N N N N N N N N N N	ARSON	09	М																						
FRAUD 11			F																						
FRAUD 11 M	FORGERY	10	М																						
F N N N N N N N N N			F																						
EMBEZZLEMENT 12 M	FRAUD	11	М																						
Total Property 13			F																						
STOLEN PROPERTY 13 M	EMBEZZLEMENT	12	М																						
VANDALISM			F																						
VANDALISM 14 M	STOLEN PROPERTY	13	М																						
WEAPONS 15 M M M M M M M M M			F																						
WEAPONS 15 M<	VANDALISM	14	М																						
PROSTITUTION 16a M			F																						
PROSTITUTION 16 M Image: Month of the content of the	WEAPONS	15	М																						
PROSTITUTION 16a M			F																						
PROSTITUTION 16a M	PROSTITUTION	16	М																						
			F																						
	PROSTITUTION	16a	М																						
			F																						

											18 Ye	ears of	age a	and ov	er									
OLACOIFICATIONS OF		0.5			l	Г	1		l		GE	Lac	L 40	l 45		Lee	L 60	C.E.			l	RACE		
CLASSIFICATIONS OF OFFENSES	UCR	SE X	18	19	20	21	22	23	24	25 29	30 34	35 39	40 44	45 49	50 54	55 59	60 64	65 OV	тот	WHT	BLK	IND	ASN	PAC
ASSISTING OR PROMOTING	4.01																							
PROSTITUTION	16b	M																						
PURCHASING		F																						
PROSTITUTION	16c	М																						
SEX OFFENSES		F																						
SEX OFFENSES	17	М												1					1	1				
DRUG/SALE/MAN		F																						
DRUG/SALE/MAN	180	М								1					1				2	2	1			
NARCOTICS		F												1					1					
NARCOTICS	180a																							
MARIJUANA		F																						
MARIJOANA	180b																							
SYNTHETIC NARC		F																						
STITIETIC NARC	180c									1									1		1			
OTHER/NON-NARC		F																						
OTHER/NON-NARC	180d														1				1	2				
DDUG/DOSSESSION		F												1					1					
DRUG/POSSESSION	185	М																						
NARROTIOS		F																						
NARCOTICS	185e																							
MARIJUANA		F																						
MARIJOANA	185f	М																						
SYNTHETIC NARC		F																						
STITIETIC NARC	185g																							
OTHER/NON-NARC		F																						
OTHER/NON-NARC	185h																							
GAMBLING		F																						
GAMBLING	19	M																						
BOOKMAKING		F																						
BOOKWAKING	19a	M																						
NUMBERS		F																						
INOMBERS	19b	M																						
OTHER GAMBLING		F																						
OTHER GAMBLING	19c	М																						
FAMILY/CHILD		F																						
I AWILT/CHILD	20	М																		1				
		F										1							1					

											10 10	010 01	aye a	ina ov	01									
										Α	GE											RACE		
CLASSIFICATIONS OF OFFENSES	UCR	SE X	18	19	20	21	22	23	24	25 29	30 34	35 39	40 44	45 49	50 54	55 59	60 64	65 OV	тот	WHT	BLK	IND	ASN	PAC
DRIVING INFLUENCE	21	М	3			1					1		1	1		1	1	1	10	9		3		
		F									1				1				2					
LIQUOR LAWS	22	М																						
		F																						
DRUNKENNESS	23	М																						
		F																						
DISORDERLY CONDUCT	24	М					1												1	1	1			
		F											1						1					
VAGRANCY	25	М																						
		F																						
ALL OTHER	26	М								6	1	1	5						13	17		4		
		F						2		5	1								8					
SUSPICION	27	М																						
		F																						
HUMAN TRAFFICKING/COMMERCI																								
AL SEX ACTS	30	М																						
		F																						
HUMAN TRAFFICKING/INVOLUNTA RY SERVITUDE	31	М																						
		F																						
TOTAL BY SEX		М	4			2	1			13	4	2	9	2	2	4	1	1	45	48	3	12		
		F						3		6	3	1	1	1	3				18					
											-													
GRAND TOTAL			4			2	1	3		19	7	3	10	3	5	4	1	1	63	48	3	12		

					AC	3E						RACE		
CLASSIFICATIONS OF OFFENSES	UCR	SEX	Under 10	10-12	13-14	15	16	17	тот	WHT	BLK	IND	ASN	PAC
MURDER/NONNEG MANSLAUGHTER	01A	М												
		F												
MANSLAUGHTER BY NEGLIGENCE	01B	М												
		F												
RAPE	02	М												
		F												
ROBBERY	03	М												
		F												
AGGRAVATED ASSAULT	04	М												
		F												
BURGLARY	05	М												
		F												
LARCENY	06	М												
		F												
MOTOR VEHICLE THEFT	07	М												
		F												
OTHER ASSAULTS	08	М												
		F												
ARSON	09	М												
		F												
FORGERY	10	М												
		F												
FRAUD	11	М												
		F												
EMBEZZLEMENT	12	М												
		F												
STOLEN PROPERTY	13	М												
		F												
VANDALISM	14	М												
		F												
WEAPONS	15	М												
		F												
PROSTITUTION	16	М												
		F												
PROSTITUTION	16a	М												
		F												

	under	io real	3 OI age												
		AGE									RACE				
CLASSIFICATIONS OF OFFENSES	UCR	SEX	Under 10	10-12	13-14	15	16	17	тот	WHT	BLK	IND	ASN	PAC	
			10	10 12	10 14	10					DER		/\old	1710	
ASSISTING OR PROMOTING PROSTITUTION	16b	M								ŀ					
		F													
PURCHASING PROSTITUTION	16c	М													
		F													
SEX OFFENSES	17	М													
		F													
DRUG/SALE/MAN	400														
	180	М													
		F													
NARCOTICS	180a	М													
		F													
MARIJUANA	180b	М													
		F													
SYNTHETIC NARC	180c	М													
	1000														
OTHER/NON-NARC		F													
	180d	M													
		F													
DRUG/POSSESSION	185	М													
		F													
NARCOTICS	185e	М													
		F								1					
MARIJUANA															
	185f	M													
		F													
SYNTHETIC NARC	185g	М													
		F													
OTHER/NON-NARC	185h	М													
		F													
GAMBLING	19	М													
	19														
		F													
BOOKMAKING	19a	М													
		F													
NUMBERS	19b	М													
		F													
OTHER GAMBLING	19c	М													
	155	F													
FAMILY/CHILD	20	М													
		F													

			AGE							RACE					
CLASSIFICATIONS OF OFFENSES	UCR	SEX	Under 10	10-12	13-14	15	16	17	тот	WHT	BLK	IND	ASN	PAC	
DRIVING INFLUENCE	21	М						1	1	1					
		F													
LIQUOR LAWS	22	М													
		F													
DRUNKENNESS	23	М													
		F													
DISORDERLY CONDUCT	24	М													
		F													
VAGRANCY	25	М													
		F													
ALL OTHER	26	М						1	1	1					
		F													
SUSPICION	27	М													
		F													
CURFEW	28	М													
		F													
RUN-AWAYS	29	М													
		F													
HUMAN TRAFFICKING/COMMERCIAL SEX ACTS	30	М													
		F													
HUMAN TRAFFICKING/INVOLUNTARY SERVITUDE	31	М													
		F													
TOTAL BY SEX		М						2	2	2					
		F													
GRAND TOTAL								2	2	2					

RETURN A - MONTHLY RETURN OF OFFENSES KNOWN TO POLICE

(1)	(2)	(3)	(4)	(5)	(6)
Classification of Offense	Offenses Reported	Unfounded Offenses	Actual Offenses	Offenses Cleared	Juveniles Only
CRIMINAL HOMICIDE					
MURDER/NONNEG MANSLAUGHTER					
MANSLAUGHTER BY NEGLIGENCE					
TOTAL					
RAPE					
RAPE					
ATTEMPTS TO COMMIT RAPE					
TOTAL					
ROBBERY					
FIREARM					
KNIFE/CUTTING INSTRUMENT					
OTHER DANGEROUS WEAPON					
STRONG-ARM (HANDS, FISTS)					
TOTAL					
ASSAULT					
FIREARM					
KNIFE OR CUTTING INSTRUMENT	1		1		
OTHER DANGEROUS WEAPON	1		1	1	
HANDS, FIST, FEET, AGGRAVATED	4		4	2	
OTHER ASSAULTS - SIMPLE	35	1	34	15	
TOTAL	41	1	40	18	
BURGLARY					
FORCIBLE ENTRY	7		7	2	
UNLAWFUL ENTRY - NO FORCE	3		3		
ATTEMPTED FORCIBLE ENTRY					
TOTAL	10		10	2	
LARCENY-THEFT					
THEFT (EX MOTOR VEHICLE)	64	3	61	10	
TOTAL	64	3	61	10	
MOTOR VEHICLE THEFT					
AUTOS	2	2			
TRUCKS AND BUSES	1		1		
OTHER VEHICLES	2		2		
TOTAL	5	2	3		
GRAND TOTAL	120	6	114	30	

PROPERTY STOLEN BY CLASSIFICATION

CLASSIFICATION OF OFFENSES	NUMBER ACTUAL OFFENSES	VALUE OF PROPERTY STOLEN
MURDER/NONNEG MANSLAUGHTER		
RAPE		
ROBBERY		
HIGHWAY (STREET, ALLEYS, ETC.)		
COMMERCIAL HOUSE		
GAS OR SERVICE STATION		
CONVENIENCE STORE		
RESIDENCE		
BANK		
MISCELLANEOUS		
TOTAL ROBBERY		
BURGLARY		
RESIDENCE (DWELLING)		
NIGHT (6PM-6AM)	2	\$ 650
DAY (6AM-6PM)	1	\$ 290
UNKNOWN		·
NON-RESIDENCE (STORE ETC.)		
NIGHT (6PM-6AM)	6	\$ 3,081
DAY (6AM-6PM)		
UNKNOWN	1	\$ 20,820
TOTAL BURGLARY	10	\$ 24,841
LARCENY-THEFT		
\$200 AND OVER	30	\$ 25,332
\$50 TO \$200	13	\$ 1,028
UNDER \$50	18	\$ 14
TOTAL	61	\$ 26,374
6X. NATURE OF LARCENIES UNDER ITEM 6		
POCKET-PICKING	1	
PURSE-SNATCHING		
SHOPLIFTING	2	\$ 167
FROM MOTOR VEHICLE	22	\$ 5,587
MOTOR VEHICLE PARTS & ACCESSORIES	3	
BICYCLES	7	\$ 10,050
FROM BUILDING(EX C&H)	21	\$ 7,310
FROM COIN-OP MACHINES		
ALL OTHER	5	\$ 3,260
TOTAL LARCENY	61	\$ 26,374
MOTOR VEHICLE THEFT	3	+ -,3
STOLEN & RECOVERED LOCALLY		
STOLEN LOCALLY & RECOVERED OTHER		
TOTAL STOLEN OTHER & RECOVERED LOCAL		
STOLEN IN OTHER JURIS & RECOVERED LOCALLY		
TOTAL MOTOR VEHICLE THEFT	3	
GRAND TOTAL	74	\$ 51,215

PROPERTY BY TYPE AND VALUE

Type of Property	Monetary Value of Property	Stolen in Your Jurisdiction
(1)	STOLEN (2)	RECOVERED (3)
CURRENCY, NOTES, ETC.	\$ 4,755	\$ 200
JEWELRY & PRECIOUS METALS	\$ 1,667	
CLOTHING AND FURS	\$ 2,323	
LOCALLY STOLEN MOTOR VEHICLE	\$ 100	
OFFICE EQUIPMENT	\$ 1,000	\$ 200
TV, RADIOS, CAMERAS, ETC.	\$ 1,735	\$ 75
FIREARMS	\$ 1,650	
HOUSEHOLD GOODS	\$ 650	
CONSUMABLE GOODS	\$ 5,495	
LIVESTOCK		
MISCELLANEOUS	\$ 31,840	
GRAND TOTAL	\$ 51,215	\$ 475

CLASSIFICATIONS OF OFFENSES MURDER/NONNEG MANSLAUGHTER O1 MANSLAUGHTER BY NEGLIGENCE RAPE ROBBERY AGGRAVATED ASSAULT BURGLARY O2 O2 O3 O4 O4 O5 O5 O5 O5 O5 O5 O5 O5	11A M F F F F F F F F F F F F F F F F F F	18 18 18 18 18 18 18 18 18 18 18 18 18 1	19	20	21	22	23	24	25 29	30 34	35 39	40 44	45 49	50 54	55 59	60 64	65 OV	тот	WHT	BLK	IND	ASN	PAC
MURDER/NONNEG MANSLAUGHTER MANSLAUGHTER BY NEGLIGENCE 01 RAPE 02 ROBBERY AGGRAVATED ASSAULT 04	Fig. Fig.	18 11 11 11 11 11 11 11 11 11 11 11 11 1	19	20	21	22	23	24	25 29		39		45 49	54				тот	WHT	BLK	IND	ASN	PAC
MANSLAUGHTER BY NEGLIGENCE 01 RAPE 0: ROBBERY 0: AGGRAVATED ASSAULT 0.	F F F F F F F F F F	=																					
RAPE 0: ROBBERY 0: AGGRAVATED ASSAULT 0.	11B M F F D2 M F D3 M F D4 M F	л л															- 1						
RAPE 0: ROBBERY 0: AGGRAVATED ASSAULT 0.	F F F F F F F F F F F F F F F F F F F	=																					
ROBBERY 03 AGGRAVATED ASSAULT 0.)2 N F)3 N F)4 N	л = л																					
ROBBERY 03 AGGRAVATED ASSAULT 0.	F F F F F F F F F F F F F F F F F F F	- / -																					
AGGRAVATED ASSAULT 0.	03 M	л =																					
AGGRAVATED ASSAULT 0.	F N N N N N N N N N N N N N N N N N N N	- Λ																					
DUDG! ADV)4 N	Л																					
DUDG! ADV)5 N																						
BURGLARY 09)5 N				1				1	1		1		1				5	2	1	2		
BURGLARY 0:																							
į i	Γ,	Л							1		1							2	2				
		=																					
LARCENY 00)6 N	Л				2	1	2	2	2		3						12	11		1		
	ı	=																					
MOTOR VEHICLE THEFT 0)7 N	Л																					
	ı	=																					
OTHER ASSAULTS 08)8 N	Л					1		4	7	1	2	1			1	1	18	11	6	6		
	F	-		1					1		1	2						5					
ARSON 09	9 N	Л																					
	F	-																					
FORGERY 10	0 1	Л																					
	ı	-																					
FRAUD 1	1 N	Л									2							2	2				
	ı	=																					
EMBEZZLEMENT 12	2 N	Л																					
	F	-																					
STOLEN PROPERTY 1:	3 N	Л																					
	F	-																					
VANDALISM 14	4 N	Л	1		1			1	2		1							6	8				
	ı	=							1		1							2					
WEAPONS 15	5 N	Л												1				1	2				
		-									1							1					
PROSTITUTION 10	6 N	Л																					
	ı	=																					
PROSTITUTION 16	6a N	Л																					
	ſ																$\overline{}$	-		المراوي			

		18 Years of age and over												DAOS										
OLACOIFICATIONS OF		6 -			l	1	1		l		GE	Lac	L 40	l 45		Lee	60	C.E.			l	RACE		
CLASSIFICATIONS OF OFFENSES	UCR	SE X	18	19	20	21	22	23	24	25 29	30 34	35 39	40 44	45 49	50 54	55 59	60 64	65 OV	тот	WHT	BLK	IND	ASN	PAC
ASSISTING OR PROMOTING																								
PROSTITUTION	16b	M																						
PURCHASING		F																						
PROSTITUTION	16c	М																						
OFY OFFENORO		F																						
SEX OFFENSES	17	M								1									1	1				
DDUG/OAL E/MAN		F																						
DRUG/SALE/MAN	180	M												1					1	1				
NARROTIOS		F																						
NARCOTICS	180a													1					1	1				
MARIJIANA		F																						
MARIJUANA	180b																							
0.017.157.0.14.0.0		F																						
SYNTHETIC NARC	180c																							
	-	F																						
OTHER/NON-NARC	180d	M																						
		F																						
DRUG/POSSESSION	185	M	4	3		1						1			1				10	13				
		F			1							1			1				3					
NARCOTICS	185e	M				1													1	3				
	-	F										1			1				2					
MARIJUANA	185f	M	4	3															7	8				
		F			1														1					
SYNTHETIC NARC	185g	M																						
		F																						
OTHER/NON-NARC	185h	М										1			1				2	2				
		F																						
GAMBLING	19	М																						
		F																						
BOOKMAKING	19a	М																						
	_	F																						
NUMBERS	19b	М																						
	_	F																						
OTHER GAMBLING	19c	М																						
	_	F																						
FAMILY/CHILD	20	М																		1				
		F													1				1					

												Jai 0 01	- 3											
				AGE									RACE											
CLASSIFICATIONS OF OFFENSES	UCR	SE X	18	19	20	21	22	23	24	25 29	30 34	35 39	40 44	45 49	50 54	55 59	60 64	65 OV	тот	WHT	BLK	IND	ASN	PAC
DRIVING INFLUENCE	21	М						1	1	3	1	4	4	1	7	2			24	21	3	9		
		F			1			1	1	1	3		1					1	9					
LIQUOR LAWS	22	М		3	3		1			1					1				9	10		9		
		F		7	2										1				10					
DRUNKENNESS	23	М																						
		F																						
DISORDERLY CONDUCT	24	М								1	2	1	1	1	1				7	3		5		
		F								1									1					
VAGRANCY	25	М																						
		F																						
ALL OTHER	26	М						1		3	6	1					1	1	13	16	2	2		
		F								2		2	1		1		1		7					
SUSPICION	27	М																						
		F																						
HUMAN TRAFFICKING/COMMERCI																								
AL SEX ACTS	30	M																						
HUMAN		F																						
TRAFFICKING/INVOLUNTA RY SERVITUDE	31	М																						
		F																						
TOTAL BY SEX		М	4	7	3	3	3	4	4	19	19	12	11	4	12	2	2	2	111	104	12	34		
		F		7	5			1	1	6	3	6	4		4		1	1	39					
GRAND TOTAL			4	14	8	3	3	5	5	25	22	18	15	4	16	2	3	3	150	104	12	34		

	under	under 18 Years of age												
					AC	3E						RACE		
CLASSIFICATIONS OF OFFENSES	UCR	SEX	Under 10	10-12	13-14	15	16	17	тот	WHT	BLK	IND	ASN	PAC
MURDER/NONNEG MANSLAUGHTER	01A	М												
		F												
MANSLAUGHTER BY NEGLIGENCE	01B	М												
		F												
RAPE	02	М												
· · · · -		F												
ROBBERY	03	M												
NOSSERI		F												
AGGRAVATED ASSAULT	04	М												
AGGRAVATED ASSAULT	04	F												
PURCLARY	0.5													
BURGLARY	05	M												
		F												
LARCENY	06	М												
		F												
MOTOR VEHICLE THEFT	07	М												
		F												
OTHER ASSAULTS	08	М												
		F												
ARSON	09	М												
		F												
FORGERY	10	М												
		F												
FRAUD	11	М												
		F												
EMBEZZLEMENT	12	М												
		F												
STOLEN PROPERTY	13	М												
		F												
VANDALISM	14	М						1	1	1				
		F												
WEAPONS	15	М						1	1	1				
		F												
PROSTITUTION	16	М												
		F												
PROSTITUTION	16a	М												
	100													
		F					L							

			AGE									RACE		
CLASSIFICATIONS OF OFFENSES	UCR	SEX	Under 10	10-12	13-14	15	16	17	тот	WHT	BLK	IND	ASN	PAC
ASSISTING OR PROMOTING PROSTITUTION	16b	М												
		F												
PURCHASING PROSTITUTION	16c	М												
		F												
SEX OFFENSES	17	М												
		F												
DRUG/SALE/MAN	180	М												
		F												
NARCOTICS	180a	М												
		F												
MARIJUANA	180b	М												
		F												
SYNTHETIC NARC	180c	М												
		F												
OTHER/NON-NARC	180d	М												
		F												
DRUG/POSSESSION	185	М				1		1	2	2				
		F												
NARCOTICS	185e	М												
		F												
MARIJUANA	185f	М				1		1	2	2				
		F												
SYNTHETIC NARC	185g	М												
		F												
OTHER/NON-NARC	185h	М												
		F												
GAMBLING	19	М												
		F												
BOOKMAKING	19a	М												
		F												
NUMBERS	19b	M												
		F												
OTHER GAMBLING	19c	M												
		F												
FAMILY/CHILD	20	M												
		F												

			3 or ago		AC	3E						RACE		
CLASSIFICATIONS OF OFFENSES	UCR	SEX	Under 10	10-12	13-14	15	16	17	тот	WHT	BLK	IND	ASN	PAC
DRIVING INFLUENCE	21	М												
		F												
LIQUOR LAWS	22	М						1	1	2				
		F					1		1					
DRUNKENNESS	23	М												
		F												
DISORDERLY CONDUCT	24	М												
		F												
VAGRANCY	25	М												
		F												
ALL OTHER	26	М						1	1	2				
		F				1			1					
SUSPICION	27	М												
		F												
CURFEW	28	М												
		F												
RUN-AWAYS	29	М								1				
		F			1				1					
HUMAN TRAFFICKING/COMMERCIAL SEX ACTS	30	М												
		F												
HUMAN TRAFFICKING/INVOLUNTARY SERVITUDE	31	М												
		F												
TOTAL BY SEX		М				1		5	6	9				
		F			1	1	1		3					
GRAND TOTAL					1	2	1	5	9	9				

RETURN A - MONTHLY RETURN OF OFFENSES KNOWN TO POLICE

(1)	(2)	(3)	(4)	(5)	(6)
Classification of Offense	Offenses Reported	Unfounded Offenses	Actual Offenses	Offenses Cleared	Juveniles Only
CRIMINAL HOMICIDE					
MURDER/NONNEG MANSLAUGHTER					
MANSLAUGHTER BY NEGLIGENCE					
TOTAL					
RAPE					
RAPE					
ATTEMPTS TO COMMIT RAPE					
TOTAL					
ROBBERY					
FIREARM					
KNIFE/CUTTING INSTRUMENT	1		1	1	
OTHER DANGEROUS WEAPON	1		1	1	
STRONG-ARM (HANDS, FISTS)	2		2	1	
TOTAL	4		4	3	
ASSAULT					
FIREARM	4		4	7	
KNIFE OR CUTTING INSTRUMENT	2		2	2	
OTHER DANGEROUS WEAPON	7		7	7	2
HANDS, FIST, FEET, AGGRAVATED	4		4	4	
OTHER ASSAULTS - SIMPLE	101	1	100	88	5
TOTAL	118	1	117	108	7
BURGLARY					
FORCIBLE ENTRY	8		8	3	
UNLAWFUL ENTRY - NO FORCE	9		9	4	
ATTEMPTED FORCIBLE ENTRY					
TOTAL	17		17	7	
LARCENY-THEFT					
THEFT (EX MOTOR VEHICLE)	203	7	196	59	2
TOTAL	203	7	196	59	2
MOTOR VEHICLE THEFT					
AUTOS	10		10	7	3
TRUCKS AND BUSES	4		4	1	
OTHER VEHICLES		 			
TOTAL	14		14	8	3
GRAND TOTAL	356	8	348	185	12

PROPERTY STOLEN BY CLASSIFICATION

CLASSIFICATION OF OFFENSES	NUMBER ACTUAL OFFENSES	VALUE OF PROPERTY STOLEN
MURDER/NONNEG MANSLAUGHTER		
RAPE		
ROBBERY		
HIGHWAY (STREET, ALLEYS, ETC.)	3	\$ 360
COMMERCIAL HOUSE		
GAS OR SERVICE STATION		
CONVENIENCE STORE		
RESIDENCE		
BANK		
MISCELLANEOUS	1	\$ 50
TOTAL ROBBERY	4	\$ 410
BURGLARY		
RESIDENCE (DWELLING)		
NIGHT (6PM-6AM)	1	
DAY (6AM-6PM)	4	\$ 4,324
UNKNOWN	4	\$ 5,820
NON-RESIDENCE (STORE ETC.)		
NIGHT (6PM-6AM)		
DAY (6AM-6PM)	7	\$ 3,778
UNKNOWN	1	\$ 300
TOTAL BURGLARY	17	\$ 14,222
LARCENY-THEFT		
\$200 AND OVER	67	\$ 51,343
\$50 TO \$200	63	\$ 5,908
UNDER \$50	66	\$ 1,019
TOTAL	196	\$ 58,270
6X. NATURE OF LARCENIES UNDER ITEM 6		
POCKET-PICKING		
PURSE-SNATCHING		
SHOPLIFTING	40	\$ 2,048
FROM MOTOR VEHICLE	28	\$ 11,295
MOTOR VEHICLE PARTS & ACCESSORIES	3	\$ 1,439
BICYCLES	41	\$ 10,912
FROM BUILDING(EX C&H)	36	\$ 20,448
FROM COIN-OP MACHINES		
ALL OTHER	48	\$ 12,128
TOTAL LARCENY	196	\$ 58,270
MOTOR VEHICLE THEFT	14	\$ 8,000
STOLEN & RECOVERED LOCALLY	9	+ 1,000
STOLEN LOCALLY & RECOVERED OTHER	Ť	
TOTAL STOLEN OTHER & RECOVERED LOCAL	9	
STOLEN IN OTHER JURIS & RECOVERED LOCALLY	ı	
TOTAL MOTOR VEHICLE THEFT	14	\$ 8,000
GRAND TOTAL	231	\$ 80,902
OKAN TOTAL	201	Ψ 00,302

PROPERTY BY TYPE AND VALUE

Type of Property	Monetary Value of Property	Stolen in Your Jurisdiction
(1)	STOLEN (2)	RECOVERED (3)
CURRENCY, NOTES, ETC.	\$ 13,748	
JEWELRY & PRECIOUS METALS	\$ 12	
CLOTHING AND FURS	\$ 3,465	\$ 570
LOCALLY STOLEN MOTOR VEHICLE	\$ 8,000	\$ 5,000
OFFICE EQUIPMENT	\$ 3,300	
TV, RADIOS, CAMERAS, ETC.	\$ 3,956	\$ 600
FIREARMS	\$ 3,624	\$ 2,100
HOUSEHOLD GOODS	\$ 1,168	
CONSUMABLE GOODS	\$ 1,734	\$ 226
LIVESTOCK		
MISCELLANEOUS	\$ 41,895	\$ 3,253
GRAND TOTAL	\$ 80,902	\$ 11,749

LAW ENFORCEMENT OFFICERS KILLED OR ASSAULTED

		Ту	pe of V	Veapon				Type	of Assig	ınment			
	Total		Knife or other	Other	Hands, fists,	Two-	One-o	officer nicle	Detect special	tive or assign.	Oti	her	Officer
	assaults by weapon	Firearm	cutting instru- ment	danger -ous weapon	feet, etc.	officer vehicle	Alone	Asst	Alone	Ast	Alone	Asst	assaults cleared
Type of activity	А	В	С	D	Е	F	G	Н	1	J	K	L	М
Responding to disturbance calls (family quarrels, person with firearm, etc.	2			1	1			2					2
2. Burglaries in progress or pursuing burglary suspects													
3. Robberies in progress or pursuing robbery suspects													
4. Attempting other arrests	1				1	1							1
5. Civil disorder (riot, mass disobedience, etc.)	1				1			1					1
6. Handling, transporting, custody of prisoners	4				4		1	1			1	1	3
7. Investigating suspicious persons or circumstances													
8. Ambush – no warning													
9. Mentally deranged													
10. Traffic pursuits and stops													
11. All other	1				1		1						1
12. TOTAL (1-11)	9			1	8	1	2	4			1	1	8
13. Number with person injury	2				2								
14. Number without personal injury	7			1	6	1							

15. Time of assaults	12 AM	2 AM	4 AM	6 AM	8 AM	10 AM	NOON	2 PM	4 PM	6 PM	8 PM	10 PM	UNK
	1	2	2				1	1		1		1	

											18 Ye	ears of	age a	and ov	er					1				
										_	GE										_	RACE		
CLASSIFICATIONS OF OFFENSES	UCR	SE X	18	19	20	21	22	23	24	25 29	30 34	35 39	40 44	45 49	50 54	55 59	60 64	65 OV	тот	WHT	BLK	IND	ASN	PAC
MURDER/NONNEG MANSLAUGHTER	01A	М																						
		F																						
MANSLAUGHTER BY NEGLIGENCE	01B	М																						
		F																						
RAPE	02	М																						
		F																						
ROBBERY	03	М						1		1	1								3	2		1		
		F																						
AGGRAVATED ASSAULT	04	М					1		1	3		2			1	1			9	8		3	1	
		F					1				1					1			3					
BURGLARY	05	М	2								1	3							6	6		1		
		F									1								1					
LARCENY	06	М	7				2	2	5	2	2	4	1	3		5			33	27		14		
		F			1			1		4	2								8					
MOTOR VEHICLE THEFT	07	М							1			2							3	4				
		F									1								1					
OTHER ASSAULTS	08	М				5	2			8	5	8	4	2	6	1	1		42	28		31		
		F		1	1					1	3	2	2	5		1		1	17					
ARSON	09	М																						
		F																						
FORGERY	10	М	1																1	1				
		F																						
FRAUD	11	М																						
		F																						
EMBEZZLEMENT	12	М																						
		F																						
STOLEN PROPERTY	13	М																						
		F																						
VANDALISM	14	М			1	3	1	1	3	3	1	1							14	7		12		
		F								1		1	1	2					5					
WEAPONS	15	М	1					1	1	1			1						5	3		2		
		F																						
PROOSTITUTION AND COMMERCIALIZED VICE	16	М																						
		F																						
PROSTITUTION	16a	М																						
		F																						

											18 Ye	ears of	age a	and ov	er									
OLACOIFICATIONS OF		6 -			l	1	1		l		GE	Lac	L 40	l 45		Lee	L 60	C.E.			l	RACE		
CLASSIFICATIONS OF OFFENSES	UCR	SE X	18	19	20	21	22	23	24	25 29	30 34	35 39	40 44	45 49	50 54	55 59	60 64	65 OV	тот	WHT	BLK	IND	ASN	PAC
ASSISTING OR PROMOTING																								
PROSTITUTION	16b	M																						
PURCHASING		F																						
PROSTITUTION	16c	M																						
OFF OFF NOTO		F																						
SEX OFFENSES	17	М															1		1			1		
DDUG/CALE/MAAN		F																						
DRUG/SALE/MAN	180	M							1										1	1		1		
NAROOTIOS		F					1												1					
NARCOTICS	180a																							
MARIJIANA		F																						
MARIJUANA	180b																							
0.017.157.0.14.0.0		F																						
SYNTHETIC NARC	180c								1										1	1		1		
		F					1												1					
OTHER/NON-NARC	180d	M																						
		F																						
DRUG/POSSESSION	185	M		4			2		2	1	4	2	1		1				17	17		9	4	
	-	F	3	1				1	1	3	1	2	1						13					
NARCOTICS	185e	M								1									1	4		2	1	
		F	2					1	1	2									6					
MARIJUANA	185f	М		4							1								5	3			3	
		F		1															1					
SYNTHETIC NARC	185g	М					2		2		3	2	1		1				11	10		7		
		F	1							1	1	2	1						6					
OTHER/NON-NARC	185h	М																						
		F																						
GAMBLING	19	M																						
		F																						
BOOKMAKING	19a	М																						
		F																						
NUMBERS	19b	М																						
	_	F																						
OTHER GAMBLING	19c	М																						
		F																						
FAMILY/CHILD	20	М																						
		F																						

											10 10	ais oi	ugo c	and ov	<u>.</u>									
										A	GE											RACE		
CLASSIFICATIONS OF OFFENSES	UCR	SE X	18	19	20	21	22	23	24	25 29	30 34	35 39	40 44	45 49	50 54	55 59	60 64	65 OV	тот	WHT	BLK	IND	ASN	PAC
DRIVING INFLUENCE	21	М	2	1		1		1	4	9	7	3	5	3	3	3	2	3	47	44		15	3	
		F		2			1	1		1	4	1	2		1		1	1	15					
LIQUOR LAWS	22	М	1	3	2				1		2		3				2		14	9	1	7		
		F	1	1	1														3					
DRUNKENNESS	23	М																						
		F																						
DISORDERLY CONDUCT	24	М							3	1	3	1	4	2		2			16	6		16		
		F								2	2	1	1						6					
VAGRANCY	25	М																						
		F																						
ALL OTHER	26	М	1		2	1	1	1	6	29	32	15	6	4	4	6	4	1	113	96		66	2	
		F	4					1	2	20	15		3	4	2				51					
SUSPICION	27	М																						
		F																						
HUMAN TRAFFICKING/COMMERCI																								
AL SEX ACTS	30	М																						
		F																						
HUMAN TRAFFICKING/INVOLUNTA RY SERVITUDE	31	М																						
		F																						
TOTAL BY SEX		М	15	8	5	10	9	7	28	58	58	41	25	14	15	18	10	4	325	259	1	179	10	
		F	8	5	3		3	4	3	32	30	7	10	11	3	2	1	2	124					
GRAND TOTAL			23	13	8	10	12	11	31	90	88	48	35	25	18	20	11	6	449	259	1	179	10	

					AC	3E						RACE		
CLASSIFICATIONS OF OFFENSES	UCR	SEX	Under 10	10-12	13-14	15	16	17	тот	WHT	BLK	IND	ASN	PAC
MURDER/NONNEG MANSLAUGHTER	01A	М												
		F												
MANSLAUGHTER BY NEGLIGENCE	01B	М												
		F												
RAPE	02	М												
		F												
ROBBERY	03	М												
		F												
AGGRAVATED ASSAULT	04	М												
		F												
BURGLARY	05	М												
		F												
LARCENY	06	М						1	1	2				
		F			1				1					
MOTOR VEHICLE THEFT	07	М												
		F												
OTHER ASSAULTS	08	М						2	2	1		1		
		F												
ARSON	09	М												
		F												
FORGERY	10	М												
		F												
FRAUD	11	М												
		F												
EMBEZZLEMENT	12	М												
		F												
STOLEN PROPERTY	13	М												
		F												
VANDALISM	14	М			1	1			2			2		
		F												
WEAPONS	15	М												
		F												
PROSTITUTION	16	М												
		F												
PROSTITUTION	16a	М												
		F												

					AC	3E						RACE		
CLASSIFICATIONS OF OFFENSES	UCR	SEX	Under 10	10-12	13-14	15	16	17	тот	WHT	BLK	IND	ASN	PAC
ASSISTING OR PROMOTING PROSTITUTION	16b	М												
		F												
PURCHASING PROSTITUTION	16c	М												
		F												
SEX OFFENSES	17	М												
		F												
DRUG/SALE/MAN	180	М												
		F												
NARCOTICS	180a	М												
		F												
MARIJUANA	180b	М												
		F												
SYNTHETIC NARC	180c	М												
		F												
OTHER/NON-NARC	180d	М												
		F												
DRUG/POSSESSION	185	М					2	2	4	2			3	
		F				1			1					
NARCOTICS	185e	М												
		F												
MARIJUANA	185f	М					2	2	4	2			3	
		F				1			1					
SYNTHETIC NARC	185g	М												
		F												
OTHER/NON-NARC	185h	М												
		F												
GAMBLING	19	М												
		F												
BOOKMAKING	19a	М												
		F												
NUMBERS	19b	M												
		F												
OTHER GAMBLING	19c	M												
		F												
FAMILY/CHILD	20	M												
		F												

AGE												RACE		
CLASSIFICATIONS OF OFFENSES	UCR	SEX	Under 10	10-12	13-14	15	16	17	тот	WHT	BLK	IND	ASN	PAC
DRIVING INFLUENCE	21	М												
		F												
LIQUOR LAWS	22	М				2	2	1	5	10	1	5	2	
		F				3	6	4	13					
DRUNKENNESS	23	М												
		F												
DISORDERLY CONDUCT	24	М												
		F												
VAGRANCY	25	М												
		F												
ALL OTHER	26	М			1				1			2		
		F						1	1					
SUSPICION	27	М												
		F												
CURFEW	28	М					1	1	2	2		2		
		F			1		1		2					
RUN-AWAYS	29	М												
		F												
HUMAN TRAFFICKING/COMMERCIAL SEX ACTS	30	М												
		F												
HUMAN TRAFFICKING/INVOLUNTARY SERVITUDE	31	М												
		F												
TOTAL BY SEX		М			2	3	5	7	17	17	1	12	5	
		F			2	4	7	5	18					
GRAND TOTAL					4	7	12	12	35	17	1	12	5	

RETURN A - MONTHLY RETURN OF OFFENSES KNOWN TO POLICE

(1)	(2)	(3)	(4)	(5)	(6)
Classification of Offense	Offenses Reported	Unfounded Offenses	Actual Offenses	Offenses Cleared	Juveniles Only
CRIMINAL HOMICIDE					
MURDER/NONNEG MANSLAUGHTER					
MANSLAUGHTER BY NEGLIGENCE					
TOTAL					
RAPE					
RAPE					
ATTEMPTS TO COMMIT RAPE					
TOTAL					
ROBBERY					
FIREARM					
KNIFE/CUTTING INSTRUMENT					
OTHER DANGEROUS WEAPON					
STRONG-ARM (HANDS, FISTS)					
TOTAL					
ASSAULT					
FIREARM					
KNIFE OR CUTTING INSTRUMENT					
OTHER DANGEROUS WEAPON					
HANDS, FIST, FEET, AGGRAVATED					
OTHER ASSAULTS - SIMPLE	2		2	2	
TOTAL	2		2	2	
BURGLARY					
FORCIBLE ENTRY					
UNLAWFUL ENTRY - NO FORCE	1		1		
ATTEMPTED FORCIBLE ENTRY					
TOTAL	1		1		
LARCENY-THEFT					
THEFT (EX MOTOR VEHICLE)	8		8		
TOTAL	8		8		
MOTOR VEHICLE THEFT					
AUTOS					
TRUCKS AND BUSES					
OTHER VEHICLES					
TOTAL					
GRAND TOTAL	11		11	2	
OKARD TOTAL			- ''		

PROPERTY STOLEN BY CLASSIFICATION

CLASSIFICATION OF OFFENSES	NUMBER ACTUAL OFFENSES	VALUE OF PROPERTY STOLEN
MURDER/NONNEG MANSLAUGHTER		
RAPE		
ROBBERY		
HIGHWAY (STREET, ALLEYS, ETC.)		
COMMERCIAL HOUSE		
GAS OR SERVICE STATION		
CONVENIENCE STORE		
RESIDENCE		
BANK		
MISCELLANEOUS		
TOTAL ROBBERY		
BURGLARY		
RESIDENCE (DWELLING)		
NIGHT (6PM-6AM)		
DAY (6AM-6PM)	1	\$ 1,000
UNKNOWN		
NON-RESIDENCE (STORE ETC.)		
NIGHT (6PM-6AM)		
DAY (6AM-6PM)		
UNKNOWN		
TOTAL BURGLARY	1	\$ 1,000
LARCENY-THEFT		
\$200 AND OVER	3	\$ 1,150
\$50 TO \$200	3	\$ 450
UNDER \$50	2	\$ 65
TOTAL	8	\$ 1,665
6X. NATURE OF LARCENIES UNDER ITEM 6		
POCKET-PICKING		
PURSE-SNATCHING		
SHOPLIFTING	4	\$ 1,120
FROM MOTOR VEHICLE		
MOTOR VEHICLE PARTS & ACCESSORIES		
BICYCLES		
FROM BUILDING(EX C&H)		
FROM COIN-OP MACHINES		
ALL OTHER	4	\$ 545
TOTAL LARCENY	8	\$ 1,665
MOTOR VEHICLE THEFT		
STOLEN & RECOVERED LOCALLY		
STOLEN LOCALLY & RECOVERED OTHER		
TOTAL STOLEN OTHER & RECOVERED LOCAL		
STOLEN IN OTHER JURIS & RECOVERED LOCALLY		
TOTAL MOTOR VEHICLE THEFT		
GRAND TOTAL	9	\$ 2,665

PROPERTY BY TYPE AND VALUE

Type of Property	Monetary Value of Property	Stolen in Your Jurisdiction
(1)	STOLEN (2)	RECOVERED (3)
CURRENCY, NOTES, ETC.	\$ 1,000	
JEWELRY & PRECIOUS METALS		
CLOTHING AND FURS		
LOCALLY STOLEN MOTOR VEHICLE		
OFFICE EQUIPMENT		
TV, RADIOS, CAMERAS, ETC.		
FIREARMS		
HOUSEHOLD GOODS		
CONSUMABLE GOODS	\$ 315	\$ 20
LIVESTOCK		
MISCELLANEOUS	\$ 1,350	
GRAND TOTAL	\$ 2,665	\$ 20

											18 Ye	ears of	age a	ind ov	er									
											GE											RACE		
CLASSIFICATIONS OF OFFENSES	UCR	SE X	18	19	20	21	22	23	24	25 29	30 34	35 39	40 44	45 49	50 54	55 59	60 64	65 OV	тот	WHT	BLK	IND	ASN	PAC
MURDER/NONNEG MANSLAUGHTER	01A	М																						
		F																						
MANSLAUGHTER BY NEGLIGENCE	01B	М																						
		F																						
RAPE	02	М																						
		F																						
ROBBERY	03	М																						
		F																						
AGGRAVATED ASSAULT	04	М																						
		F																						
BURGLARY	05	М																						
		F																						
LARCENY	06	М																						
		F																						
MOTOR VEHICLE THEFT	07	М																						
		F																						
OTHER ASSAULTS	08	М										1				1			2	2				
		F																						
ARSON	09	М																						
		F																						
FORGERY	10	М																						
		F																						
FRAUD	11	М																						
		F																						
EMBEZZLEMENT	12	М																						
		F																						
STOLEN PROPERTY	13	М																						
		F																						
VANDALISM	14	М																						
		F																						
WEAPONS	15	М												1					1	1				
		F																						
PROOSTITUTION AND COMMERCIALIZED VICE	16	М																						
		F																						
PROSTITUTION	16a	М																						
		F																						

											18 Ye	ears of	age a	and ov	er									
01 4001510 4510 110 05		0.5			<u> </u>						GE	Los	۱ ۵			l	مما	05				RACE		
CLASSIFICATIONS OF OFFENSES	UCR	SE X	18	19	20	21	22	23	24	25 29	30 34	35 39	40 44	45 49	50 54	55 59	60 64	65 OV	тот	WHT	BLK	IND	ASN	PAC
ASSISTING OR PROMOTING	4.01																							
PROSTITUTION	16b	M																						
PURCHASING		F																						
PROSTITUTION	16c	М																						
SEX OFFENSES		F																						
JSEX OFFENSES	17	M																						
DRUG/SALE/MAN		F																						
DROG/GALL/MAN	180	M																						
NARCOTICS	100	F																						
	180a	M F																						
MARIJUANA	180b																							
	1005	F																						
SYNTHETIC NARC	180c																							
	1000	F																						
OTHER/NON-NARC	180d																							
		F																						
DRUG/POSSESSION	185	М																						
		F																						
NARCOTICS	185e	М																						
		F																						
MARIJUANA	185f	М																						
		F																						
SYNTHETIC NARC	185g	М																						
		F																						
OTHER/NON-NARC	185h	М																						
		F																						
GAMBLING	19	М																						
		F																						
BOOKMAKING	19a	М																						
		F																						
NUMBERS	19b	М																						
		F																						
OTHER GAMBLING	19c	М																						
FAMILY/O' ''' 5		F																						
FAMILY/CHILD	20	М																						
		F																						

													aye a		<u>.</u>									
											GE											RACE		
CLASSIFICATIONS OF OFFENSES	UCR	SE X	18	19	20	21	22	23	24	25 29	30 34	35 39	40 44	45 49	50 54	55 59	60 64	65 OV	тот	WHT	BLK	IND	ASN	PAC
DRIVING INFLUENCE	21	М								1	1								2	2				
		F																						
LIQUOR LAWS	22	М																						
		F																						
DRUNKENNESS	23	М																						
		F																						
DISORDERLY CONDUCT	24	М																						
		F																						
VAGRANCY	25	М																						
		F																						
ALL OTHER	26	М									2								2	2				
		F																						
SUSPICION	27	М																						
		F																						
HUMAN TRAFFICKING/COMMERCI AL SEX ACTS	30	М																						
		F																						
HUMAN TRAFFICKING/INVOLUNTA RY SERVITUDE	31	M																						
		F																						
		•																						
TOTAL BY SEX		М								1	3	1		1		1			7	7				
TOTAL BY GLA		F									3			•					,	,				
		-																						
GRAND TOTAL										1	3	1		1		1			7	7				

RETURN A - MONTHLY RETURN OF OFFENSES KNOWN TO POLICE

(1)	(2)	(3)	(4)	(5)	(6)
Classification of Offense	Offenses Reported	Unfounded Offenses	Actual Offenses	Offenses Cleared	Juveniles Only
CRIMINAL HOMICIDE					
MURDER/NONNEG MANSLAUGHTER					
MANSLAUGHTER BY NEGLIGENCE					
TOTAL					
RAPE					
RAPE	1		1	1	
ATTEMPTS TO COMMIT RAPE					
TOTAL	1		1	1	
ROBBERY					
FIREARM		+			
KNIFE/CUTTING INSTRUMENT	1		1		+
OTHER DANGEROUS WEAPON		†			
STRONG-ARM (HANDS, FISTS)	4		4	3	1
TOTAL	5	1	5	3	1
ASSAULT					
FIREARM	1	+	1	1	+
KNIFE OR CUTTING INSTRUMENT	1	+	1	1	
OTHER DANGEROUS WEAPON	8	1	7	7	
HANDS, FIST, FEET, AGGRAVATED	3	1	3	3	
OTHER ASSAULTS - SIMPLE	44	1	44	40	
TOTAL	57	1	56	52	
BURGLARY					
FORCIBLE ENTRY	5	+	5		
UNLAWFUL ENTRY - NO FORCE	3	1	3	2	1
ATTEMPTED FORCIBLE ENTRY		+			
TOTAL	8		8	2	+
LARCENY-THEFT	<u>~</u>	 	<u> </u>		+
THEET (EV MOTOR VEHICLE)	152	1	152	71	1
THEFT (EX MOTOR VEHICLE) TOTAL	152	+	152	71	
MOTOR VEHICLE THEFT	102	+	102	/ 1	+
	6	ļ	6	3	1 1
AUTOS	0	ļ	О	3	1 1
TRUCKS AND BUSES	1	ļ	1		
OTHER VEHICLES		ļ			
TOTAL	7		7	3	1
GRAND TOTAL	230	1	229	132	2

PROPERTY STOLEN BY CLASSIFICATION

CLASSIFICATION OF OFFENSES	NUMBER ACTUAL OFFENSES	VALUE OF PROPERTY STOLEN
MURDER/NONNEG MANSLAUGHTER		
RAPE	1	
ROBBERY		
HIGHWAY (STREET, ALLEYS, ETC.)	1	\$ 3,000
COMMERCIAL HOUSE		
GAS OR SERVICE STATION	1	
CONVENIENCE STORE		
RESIDENCE		
BANK		
MISCELLANEOUS	3	\$ 1,184
TOTAL ROBBERY	5	\$ 4,184
BURGLARY		
RESIDENCE (DWELLING)		
NIGHT (6PM-6AM)	2	\$ 33,051
DAY (6AM-6PM)		
UNKNOWN	1	\$ 200
NON-RESIDENCE (STORE ETC.)		
NIGHT (6PM-6AM)	4	\$ 6,701
DAY (6AM-6PM)		
UNKNOWN	1	\$ 11,915
TOTAL BURGLARY	8	\$ 51,867
LARCENY-THEFT		
\$200 AND OVER	59	\$ 63,482
\$50 TO \$200	51	\$ 5,870
UNDER \$50	42	\$ 978
TOTAL	152	\$ 70,330
6X. NATURE OF LARCENIES UNDER ITEM 6		
POCKET-PICKING	1	\$ 170
PURSE-SNATCHING		
SHOPLIFTING	79	\$ 12,205
FROM MOTOR VEHICLE	25	\$ 12,575
MOTOR VEHICLE PARTS & ACCESSORIES	1	\$ 120
BICYCLES	7	\$ 2,079
FROM BUILDING(EX C&H)	25	\$ 13,115
FROM COIN-OP MACHINES	1	\$ 150
ALL OTHER	13	\$ 29,916
TOTAL LARCENY	152	\$ 70,330
MOTOR VEHICLE THEFT	7	
STOLEN & RECOVERED LOCALLY	4	
STOLEN LOCALLY & RECOVERED OTHER	1	
TOTAL STOLEN OTHER & RECOVERED LOCAL	5	
STOLEN IN OTHER JURIS & RECOVERED LOCALLY		
TOTAL MOTOR VEHICLE THEFT	7	\$ 50,685
	173	

PROPERTY BY TYPE AND VALUE

Type of Property	Monetary Value of Property	Stolen in Your Jurisdiction
(1)	STOLEN (2)	RECOVERED (3)
CURRENCY, NOTES, ETC.	\$ 9,086	\$ 158
JEWELRY & PRECIOUS METALS	\$ 13,350	
CLOTHING AND FURS	\$ 3,603	\$ 2,207
LOCALLY STOLEN MOTOR VEHICLE	\$ 53,685	\$ 13,850
OFFICE EQUIPMENT	\$ 1,722	
TV, RADIOS, CAMERAS, ETC.	\$ 1,300	
FIREARMS	\$ 12,180	
HOUSEHOLD GOODS	\$ 3,000	
CONSUMABLE GOODS	\$ 5,703	\$ 1,867
LIVESTOCK		
MISCELLANEOUS	\$ 73,437	\$ 33,858
GRAND TOTAL	\$ 177,066	\$ 51,940

LAW ENFORCEMENT OFFICERS KILLED OR ASSAULTED

		Ту	pe of V	Veapon				Type o	of Assig	nment			
	Total assaults	Firearm	Knife or other cutting	Other danger	Hands, fists, feet,	Two-	One-c	fficer icle	Detect special	ive or assign.	Ot	her	Officer assaults
	by weapon	riicaiiii	instru- ment	-ous weapon	etc.	vehicle	Alone	Asst	Alone	Ast	Alone	Asst	cleared
Type of activity	А	В	С	D	Е	F	G	Н	I	J	K	L	М
Responding to disturbance calls (family quarrels, person with firearm, etc.	1				1			1					1
2. Burglaries in progress or pursuing burglary suspects													
3. Robberies in progress or pursuing robbery suspects													
4. Attempting other arrests													
5. Civil disorder (riot, mass disobedience, etc.)													
6. Handling, transporting, custody of prisoners													
7. Investigating suspicious persons or circumstances													
8. Ambush – no warning													
9. Mentally deranged	1			1					1				1
10. Traffic pursuits and stops													
11. All other													
12. TOTAL (1-11)	2			1	1			1	1				2
13. Number with person injury													
14. Number without personal injury	2			1	1								
		1				ı							
15. Time of assaults	12 AM	2 AM	4 AM	6 AM	ΩΛΜ	10 AM	NOON	2 DM	4 DM	6 DM	Q DM	10 DM	UNK

15. Time of assaults	12 AM	2 AM	4 AM	6 AM	8 AM	10 AM	NOON	2 PM	4 PM	6 PM	8 PM	10 PM	UNK
					1					1			

										JEXT		ears of												
										Δ	GE											RACE		
CLASSIFICATIONS OF OFFENSES	UCR	SE X	18	19	20	21	22	23	24	25 29	30 34	35 39	40 44	45 49	50 54	55 59	60 64	65 OV	тот	WHT	BLK	IND	ASN	PAC
MURDER/NONNEG MANSLAUGHTER	01A	М																						
		F																						
MANSLAUGHTER BY NEGLIGENCE	01B	М																						
		F																						
RAPE	02	М											1						1	1				
		F																						
ROBBERY	03	М								1				1					2	2				
		F																						
AGGRAVATED ASSAULT	04	М			1			1			4			1		2	1		10	9		3		
		F								1	1								2					
BURGLARY	05	М									1								1	2				
		F								1									1					
LARCENY	06	М		1						10	6	14	4	2	3	1	1		42	59		12	1	
		F					2	1		11	8	2	3	2		1			30					
MOTOR VEHICLE THEFT	07	М						1			1	1							3	2		1		
		F																						
OTHER ASSAULTS	08	М			1			1	2	3	6	7	3	1	2	4			30	31	1	5		1
		F	1							2	2	1	1	1					8					
ARSON	09	М																		1				
		F										1							1					
FORGERY	10	М																						
		F																						
FRAUD	11	М																		2				
		F				1								1					2					
EMBEZZLEMENT	12	М																						
		F																						
STOLEN PROPERTY	13	М																						
		F																						
VANDALISM	14	М				1					1							1	3	4				
		F																1	1					
WEAPONS	15	М																						
		F																						
PROSTITUTION	16	М																						
		F																						
PROSTITUTION	16a	М																						
		F																						

											18 Ye	ears of	age a	and ov	er									
OLACCIFICATIONS OF		6 -			l	Г	1		l		GE	Lac	L 40	l 45	l 50	l	Loo	C.F.				RACE	l	
CLASSIFICATIONS OF OFFENSES	UCR	SE X	18	19	20	21	22	23	24	25 29	30 34	35 39	40 44	45 49	50 54	55 59	60 64	65 OV	тот	WHT	BLK	IND	ASN	PAC
ASSISTING OR PROMOTING																								
PROSTITUTION	16b	M																						
PURCHASING		F																						
PROSTITUTION	16c	M																						
05V 0555V050		F																						
SEX OFFENSES	17	M																						
		F																						
DRUG/SALE/MAN	180	M									1	1							2	2				
		F																						
NARCOTICS	180a	М										1							1	1				
		F																						
MARIJUANA	180b	М																						
		F																						
SYNTHETIC NARC	180c	М									1								1	1				
		F																						
OTHER/NON-NARC	180d	М																						
		F																						
DRUG/POSSESSION	185	М	4	1	2						3	4	1	1	1	1	1		19	17		5		
		F							1	1	1								3					
NARCOTICS	185e	М			1						2	2	1	1		1			8	8		2		
		F								1	1								2					
MARIJUANA	185f	М	4	1	1							1			1		1		9	7		3		
		F							1										1					
SYNTHETIC NARC	185g	М									1	1							2	2				
		F																						
OTHER/NON-NARC	185h	М																						
		F																						
GAMBLING	19	М																						
		F																						
BOOKMAKING	19a	М																						
		F																						
NUMBERS	19b	M																						
		F																						
OTHER GAMBLING	19c	М																						
	130	F																						
FAMILY/CHILD	20	М																						
	20	F																						
		F				<u> </u>			<u> </u>	<u> </u>	<u> </u>		<u> </u>		<u> </u>	l								24

												Jai 0 01	3											
										A	GE											RACE		
CLASSIFICATIONS OF OFFENSES	UCR	SE X	18	19	20	21	22	23	24	25 29	30 34	35 39	40 44	45 49	50 54	55 59	60 64	65 OV	тот	WHT	BLK	IND	ASN	PAC
DRIVING INFLUENCE	21	М			1	4		1	1	4	1	2	3	4	2	5		5	33	38	1	6		
		F	1						1	3	1	2	1	1		1		1	12					
LIQUOR LAWS	22	М		3	4	1													8	4		4		2
		F			1					1									2					
DRUNKENNESS	23	М					1	1				7	1		2				12	3		13		
		F										1	1			2			4					
DISORDERLY CONDUCT	24	М								1									1	1		1		
		F												1					1					
VAGRANCY	25	М																						
		F																						
ALL OTHER	26	М		1	3	2	1	1	1	5	3	5	4	1	4	3	1	2	37	31	5	11		
		F								2	4	1	1	1		1			10					
SUSPICION	27	М																						
		F																						
HUMAN TRAFFICKING/COMMERCI AL SEX ACTS	30	M																						
INE GEX NOTO	30	F																						
HUMAN TRAFFICKING/INVOLUNTA RY SERVITUDE	31	M																						
		F																						
TOTAL BY SEX		М	4	6	12	8	2	6	4	24	27	41	17	11	14	16	4	8	204	209	7	61	1	3
		F	2		1	1	2	1	2	22	17	8	7	7		5		2	77					
								•										_						
GRAND TOTAL			6	6	13	9	4	7	6	46	44	49	24	18	14	21	4	10	281	209	7	61	1	3

					AC	GE						RACE		
CLASSIFICATIONS OF OFFENSES	UCR	SEX	Under 10	10-12	13-14	15	16	17	тот	WHT	BLK	IND	ASN	PAC
MURDER/NONNEG MANSLAUGHTER	01A	М												
		F												
MANSLAUGHTER BY NEGLIGENCE	01B	М												
		F												
RAPE	02	М												
		F												
ROBBERY	03	М						1	1	1				
		F												
AGGRAVATED ASSAULT	04	М												
		F												
BURGLARY	05	М												
		F												
LARCENY	06	М					1		1	1				
		F												
MOTOR VEHICLE THEFT	07	М								1				
		F						1	1					
OTHER ASSAULTS	08	М								1		1		
		F						2	2					
ARSON	09	М												
		F												
FORGERY	10	М			1				1	1				
		F												
FRAUD	11	М												
		F												
EMBEZZLEMENT	12	М												
		F												
STOLEN PROPERTY	13	М												
		F												
VANDALISM	14	М				1		1	2	2				
		F												
WEAPONS	15	М												
		F												
PROSTITUTION	16	М												
		F												
PROSTITUTION	16a	М												
		F												

	under	io real	rs or age	.										
					AC	3E						RACE		
CLASSIFICATIONS OF OFFENSES	UCR	SEX	Under 10	10-12	13-14	15	16	17	тот	WHT	BLK	IND	ASN	PAC
ASSISTING OR PROMOTING PROSTITUTION	16b	М												
ASSISTING ON THOMISTING THOST TOTAL	100													
		F												
PURCHASING PROSTITUTION	16c	М												
		F												
SEX OFFENSES	17	М												
		F												
DRUG/SALE/MAN	180	М												
		F												
NARCOTICS	180a	М												
	1000	F												
MARIJUANA	180b	М												
		F												
SYNTHETIC NARC	180c	М												
		F												
OTHER/NON-NARC	180d	М												
		F												
DRUG/POSSESSION	185	М		1	2	3	1	1	8	9		1		1
		F		1		1		1	3					
NARCOTICS	185e	М												
Wilcomod	1000	F												
MARIJUANA	185f	М		1	1	3	1	1	7	8		1		1
		F		1		1		1	3					
SYNTHETIC NARC	185g	М			1				1	1				
		F												
OTHER/NON-NARC	185h	М												
		F												
GAMBLING	19	М												
		F												
BOOKMAKING	19a	M												
200 NW WATER	194													
		F												
NUMBERS	19b	М												
		F												
OTHER GAMBLING	19c	М												
		F												
FAMILY/CHILD	20	М					1	1	2	3				
		F			1				1					
		•	•				•	•						

			AGE							RACE				
CLASSIFICATIONS OF OFFENSES	UCR	SEX	Under 10	10-12	13-14	15	16	17	тот	WHT	BLK	IND	ASN	PAC
DRIVING INFLUENCE	21	М					2	1	3	3				
		F												
LIQUOR LAWS	22	М				1	3	4	8	11				
		F					1	2	3					
DRUNKENNESS	23	М												
		F												
DISORDERLY CONDUCT	24	М												
		F												
VAGRANCY	25	М												
		F												
ALL OTHER	26	М			1	1	1		3	3				
		F												
SUSPICION	27	М												
		F												
CURFEW	28	М												
		F												
RUN-AWAYS	29	М												
		F												
HUMAN TRAFFICKING/COMMERCIAL SEX ACTS	30	М												
		F												
HUMAN TRAFFICKING/INVOLUNTARY SERVITUDE	31	М												
	_	F												
TOTAL BY SEX		М		1	4	6	9	9	29	36		2		1
		F		1	1	1	1	6	10					
GRAND TOTAL	<u> </u>	<u> </u>		2	5	7	10	15	39	36		2		1

MONTHLY RETURN OF ARSON OFFENSES KNOWN TO LAW ENFORCEMENT

1	2	3	4	5	6	7	8	
PROPERTY CLASSIFICATION	Offenses Reported or Known to Police (Include Unfounded and attempts)	Unfounded, i.e. False or Baseless Complaints	Number of Actual Offenses (Column 2 Minus Column 3) (Include Attempts)	Total Offenses Cleared by Arrest or Exceptional Means (Include Column 6)	Number of Clearances Involving Only Persons Under 18 Years of Age	Offenses Where Structures Uninhabited, Abandoned, or not Normally in Use	Estimated Value of Property Damage	
STRUCTURAL								
A. Single Occupancy Residential: Houses, Townhouses, Duplexes, etc.								
B. Other Residential: Apartments, Tenements, Flats, Hotels, Motels, Inns, Dormitories, Boarding Houses, etc.								
C. Storage: Barns, Garages, Warehouses, etc.								
D. Industrial/Manufacturing:								
E. Other Commercial: Stores, Restaurants, Offices, etc.								
F. Community/Public: Churches, Jails, Schools, Colleges, Hosptials, etc.								
G. All Other Structure: Out Buildings, Monuments, Buildings Under Constructions, etc.	1		1	1				
TOTAL STRUCTURAL	1		1	1				
MOBILE								
H. Motor Vehicles: Automoblies, Trucks, Buses, Motorcycles, etc. UCR Definition								
I. Other Mobile Property: Trailers, Recreational Vehicles, Airplanes, Boats, etc.								
TOTAL MOBILE								
OTHER								
J. TOTAL OTHER Crops, Timber, Fences, Signs, etc.	1		1					
TOTAL OTHER	1		1					
GRAND TOTAL	2		2	1				

RETURN A - MONTHLY RETURN OF OFFENSES KNOWN TO POLICE

(1)	(2)	(3)	(4)	(5)	(6)
Classification of Offense	Offenses Reported	Unfounded Offenses	Actual Offenses	Offenses Cleared	Juveniles Only
CRIMINAL HOMICIDE					
MURDER/NONNEG MANSLAUGHTER					
MANSLAUGHTER BY NEGLIGENCE					
TOTAL					
RAPE					
RAPE	3		3	3	
ATTEMPTS TO COMMIT RAPE					
TOTAL	3		3	3	
ROBBERY					
FIREARM					
KNIFE/CUTTING INSTRUMENT					
OTHER DANGEROUS WEAPON					
STRONG-ARM (HANDS, FISTS)					
TOTAL					
ASSAULT					
FIREARM	2		2	2	
KNIFE OR CUTTING INSTRUMENT	3		3	3	
OTHER DANGEROUS WEAPON	1		1	1	
HANDS, FIST, FEET, AGGRAVATED	8		8	7	
OTHER ASSAULTS - SIMPLE	39		39	34	
TOTAL	53		53	47	
BURGLARY					
FORCIBLE ENTRY	3		3	1	
UNLAWFUL ENTRY - NO FORCE	2		2	2	
ATTEMPTED FORCIBLE ENTRY					
TOTAL	5		5	3	
LARCENY-THEFT					
THEFT (EX MOTOR VEHICLE)	35	1	34	15	
TOTAL	35	1	34	15	
MOTOR VEHICLE THEFT	· -			-	
AUTOS	7		7	6	
TRUCKS AND BUSES	1		1	1	
OTHER VEHICLES	2		2	1	
TOTAL	10	<u> </u>	10	8	
GRAND TOTAL	106	1	105	76	

PROPERTY STOLEN BY CLASSIFICATION

CLASSIFICATION OF OFFENSES	NUMBER ACTUAL OFFENSES	VALUE OF PROPERTY STOLEN
MURDER/NONNEG MANSLAUGHTER		
RAPE	3	
ROBBERY		
HIGHWAY (STREET, ALLEYS, ETC.)		
COMMERCIAL HOUSE		
GAS OR SERVICE STATION		
CONVENIENCE STORE		
RESIDENCE		
BANK		
MISCELLANEOUS		
TOTAL ROBBERY		
BURGLARY		
RESIDENCE (DWELLING)		
NIGHT (6PM-6AM)		
DAY (6AM-6PM)		
UNKNOWN	1	\$ 27,000
NON-RESIDENCE (STORE ETC.)		
NIGHT (6PM-6AM)	2	\$ 1,550
DAY (6AM-6PM)		
UNKNOWN	2	
TOTAL BURGLARY	5	\$ 28,550
LARCENY-THEFT		
\$200 AND OVER	13	\$ 29,893
\$50 TO \$200	9	\$ 573
UNDER \$50	12	\$ 41
TOTAL	34	\$ 30,507
6X. NATURE OF LARCENIES UNDER ITEM 6		
POCKET-PICKING		
PURSE-SNATCHING	3	\$ 362
SHOPLIFTING	5	\$ 311
FROM MOTOR VEHICLE	3	\$ 102
MOTOR VEHICLE PARTS & ACCESSORIES		
BICYCLES	6	\$ 400
FROM BUILDING(EX C&H)	6	\$ 750
FROM COIN-OP MACHINES		
ALL OTHER	11	\$ 28,582
TOTAL LARCENY	34	\$ 30,507
MOTOR VEHICLE THEFT	10	\$ 39,024
STOLEN & RECOVERED LOCALLY	7	+ /
STOLEN LOCALLY & RECOVERED OTHER		
TOTAL STOLEN OTHER & RECOVERED LOCAL	7	
STOLEN IN OTHER JURIS & RECOVERED LOCALLY		
TOTAL MOTOR VEHICLE THEFT	10	\$ 39,024
GRAND TOTAL	52	

PROPERTY BY TYPE AND VALUE

Type of Property	Monetary Value of Property	Stolen in Your Jurisdiction
(1)	STOLEN (2)	RECOVERED (3)
CURRENCY, NOTES, ETC.	\$ 53,103	\$ 311
JEWELRY & PRECIOUS METALS		
CLOTHING AND FURS		
LOCALLY STOLEN MOTOR VEHICLE	\$ 39,024	\$ 2,701
OFFICE EQUIPMENT	\$ 5	\$ 5
TV, RADIOS, CAMERAS, ETC.	\$ 1,561	\$ 129
FIREARMS	\$ 1,550	
HOUSEHOLD GOODS	\$ 95	\$ 95
CONSUMABLE GOODS	\$ 40	
LIVESTOCK		
MISCELLANEOUS	\$ 2,703	\$ 453
GRAND TOTAL	\$ 98,081	\$ 3,694

LAW ENFORCEMENT OFFICERS KILLED OR ASSAULTED

		Ту	/pe of V	Veapon	ı			Туре	of Assig	nment			
	Total assaults	Firecum	Knife or other	Other	Hands, fists,	Two-	One-o		Detect special	ive or assign.	Ot	her	Officer assaults
	by weapon	Firearm	cutting instru- ment	danger -ous weapon	feet, etc.	officer vehicle	Alone	Asst	Alone	Ast	Alone	Asst	cleared
Type of activity	Α	В	С	D	Е	F	G	Н	I	J	K	L	М
Responding to disturbance calls (family quarrels, person with firearm, etc.	1				1							1	1
2. Burglaries in progress or pursuing burglary suspects													
3. Robberies in progress or pursuing robbery suspects													
4. Attempting other arrests													
5. Civil disorder (riot, mass disobedience, etc.)													
6. Handling, transporting, custody of prisoners													
7. Investigating suspicious persons or circumstances													
8. Ambush – no warning													
9. Mentally deranged													
10. Traffic pursuits and stops													
11. All other													
12. TOTAL (1-11)	1				1							1	1
13. Number with person injury	1				1								
14. Number without personal injury]							
15. Time of assaults	12 AM	2 AM	4 AM	6 AM	8 AM	10 AM	NOON	2 PM	4 PM	6 PM	8 PM	10 PM	UNK

15. Time of assaults	12 AM	2 AM	4 AM	6 AM	8 AM	10 AM	NOON	2 PM	4 PM	6 PM	8 PM	10 PM	UNK
		1											

											18 Ye	ears of	age a	and ov	er									
										Α	GE											RACE		
CLASSIFICATIONS OF OFFENSES	UCR	SE X	18	19	20	21	22	23	24	25 29	30 34	35 39	40 44	45 49	50 54	55 59	60 64	65 OV	тот	WHT	BLK	IND	ASN	PAC
MURDER/NONNEG MANSLAUGHTER	01A	М																						
		F																						
MANSLAUGHTER BY NEGLIGENCE	01B	М																						
		F																						
RAPE	02	М						1					1	1					3	3				
		F																						
ROBBERY	03	М																						
		F																						
AGGRAVATED ASSAULT	04	М						1		4	1						1		7	3		2	3	
		F									1								1					
BURGLARY	05	М								1	2	1							4	2		2		
		F																						
LARCENY	06	М													2	1			3	3	1			
		F													1				1					
MOTOR VEHICLE THEFT	07	М		1		1			1	1	1								5	2		2	1	
		F																						
OTHER ASSAULTS	08	М				1				3	2	1		2	1		1		11	10		2	1	
		F							1			1							2					
ARSON	09	М																						
		F																						
FORGERY	10	М								1	2	1	1						5	2		1	2	
		F																						
FRAUD	11	М																						
		F																						
EMBEZZLEMENT	12	М																						
		F																						
STOLEN PROPERTY	13	М																						
		F																						
VANDALISM	14	М																						
		F																						
WEAPONS	15	М																						
		F																						
PROSTITUTION	16	М																						
		F																						
PROSTITUTION	16a	М																						
		F																						

REMORTING 160 M F N N N P N N N N N N N N N												18 Ye	ears of	age a	and ov	er							
Marchian																					RACE	1	
REMORTING 100 M F M M M M M M M M M M M	OFFENSES	UCR		18	19	20	21	22	23	24	25 29		35 39		45 49	50 54	60 64	тот	WHT	BLK	IND	ASN	PAC
PRINCIPLE SINCE 10	ASSISTING OR PROMOTING PROSTITUTION	16b	М																				
PROSITIUTION 150 M			F																				
SEX OFFENSES 17 M	PURCHASING PROSTITUTION	16c	М																				
DRUGISALEMAN 190 M F NARCOTICS 180a M F NARCOTICS 180a M F NARCOTICS 180c M H F N NARCOTICS 180c M H F N N N N N N N N N N N N N N N N N N			F																				
DRUGYSALEMAN 180	SEX OFFENSES	17										1						1		1			
NARCOTICS 1808 M			F																				
NARCOTICS	DRUG/SALE/MAN	180	М																				
MARIJUANA 1806 M F SYNTHETIC NARC 1806 M F OTHERNON-NARC 1806 M F NARCOTICS 1856 M F SYNTHETIC NARC 1856 M F OTHERNON-NARC 1857 M F OTHERNON-NARC 1858 M F SYNTHETIC NARC 1858 M F SYNTHETIC NARC 1859 M F SYNTHETIC NARC 1850 M SYNTHETIC NARC 1850 M			F																				
MARLIUANA 1806 M	NARCOTICS	180a	М																				
SYNTHETIC NARC 1806 M F N N N N N N N N N N N N N N N N N N			F																				
SYNTHETIC NARC 1800 M	MARIJUANA	180b	М																				
OTHERNON-NARC 180d M			F																				
OTHER/NON-NARC 180d M F Image: contract contrac	SYNTHETIC NARC	180c	М																				
Part			F																				
NARCOTICS 1856 M	OTHER/NON-NARC	180d	М																				
NARCOTICS 1856 M			F																				
NARCOTICS 185e M F M F M F M F M F M F M F M F M F M	DRUG/POSSESSION	185	М									1						1		1			
MARIJUANA 1856 M F SYNTHETIC NARC 1859 M F SOME STATE STAT			F																				
MARIJUANA 1856	NARCOTICS	185e	М																				
SYNTHETIC NARC 1859 M 1 1 1 1 1 1 1 1 1 1 1 1 1 1 1 1 1 1			F																				
SYNTHETIC NARC 1859 M Image: synthetic name of the property of the p	MARIJUANA	185f	М																				
OTHER/NON-NARC 185h M F S S S S S S S S S S S S S S S S S S			F																				
OTHER/NON-NARC 185h M Image: square squa	SYNTHETIC NARC	185g	М									1						1		1			
F			F																				
Table Tabl	OTHER/NON-NARC	185h	М																				
BOOKMAKING			F																				
BOOKMAKING	GAMBLING	19	М																				
NUMBERS 19b M			F																				
NUMBERS 19b M Image: Month of the property of the pr	BOOKMAKING	19a	М																				
OTHER GAMBLING 19c M F S S S S S S S S S S S S S S S S S S			F																				
OTHER GAMBLING 19c M Image: Month of the control of	NUMBERS	19b	М																				
FAMILY/CHILD 20 M O O O O O O O O O O O O O O O O O O			F																				
FAMILY/CHILD 20 M O O O O O O O O O O O O O O O O O O	OTHER GAMBLING	19c	М																				
			F																				
	FAMILY/CHILD	20	М																				
			F																				

											10 10	a15 01	ago a	ina ov	0.									
										Α	GE											RACE		
CLASSIFICATIONS OF OFFENSES	UCR	SE X	18	19	20	21	22	23	24	25 29	30 34	35 39	40 44	45 49	50 54	55 59	60 64	65 OV	тот	WHT	BLK	IND	ASN	PAC
DRIVING INFLUENCE	21	М		2				3	2	7	5	8	8	1	3	4			43	36	1	3	9	
		F								2			1	2		1			6					
LIQUOR LAWS	22	М									1			2					3	4				
		F						1											1					
DRUNKENNESS	23	М																						
		F																						
DISORDERLY CONDUCT	24	М									2	1							3	2			1	
		F																						
VAGRANCY	25	М																						
		F																						
ALL OTHER	26	М		1		2			1	2	6	6	3	1	4	3			29	22	2	5	3	
	20	F		<u>'</u>					•		U	1	1	•	1	3			3	22	۷	3	3	
SUSPICION	27	М										<u>'</u>	'		'				3					
	21																							
HUMAN		F																						
TRAFFICKING/COMMERCI AL SEX ACTS	30	М																						
		F																						
HUMAN TRAFFICKING/INVOLUNTA RY SERVITUDE	31	М																						
		F																						
TOTAL BY SEX		М		4		4		5	4	19	24	18	13	7	10	8	2		118	89	6	17	20	
		F						1	1	2	1	2	2	2	2	1			14					
								-		_				_		•								
GRAND TOTAL				4		4		6	5	21	25	20	15	9	12	9	2		132	89	6	17	20	

					AC	3E						RACE		
CLASSIFICATIONS OF OFFENSES	UCR	SEX	Under 10	10-12	13-14	15	16	17	тот	WHT	BLK	IND	ASN	PAC
MURDER/NONNEG MANSLAUGHTER	01A	М												
		F												
MANSLAUGHTER BY NEGLIGENCE	01B	М												
		F												
RAPE	02	М												
		F												
ROBBERY	03	М												
		F												
AGGRAVATED ASSAULT	04	М				1	1		2	1		1		
		F												
BURGLARY	05	М												
		F												
LARCENY	06	М												
		F												
MOTOR VEHICLE THEFT	07	М												
		F												
OTHER ASSAULTS	08	М												
		F												
ARSON	09	М												
		F												
FORGERY	10	М												
		F												
FRAUD	11	М												
		F												
EMBEZZLEMENT	12	М												
		F												
STOLEN PROPERTY	13	М												
		F												
VANDALISM	14	М												
		F												
WEAPONS	15	М												
		F												
PROSTITUTION	16	М												
		F												
	10													
PROSTITUTION	16a	M												

	under	10 Tea	rs or age	-										
					AC	SE.						RACE		
CLASSIFICATIONS OF OFFENSES	UCR	SEX	Under 10	10-12	13-14	15	16	17	тот	WHT	BLK	IND	ASN	PAC
ASSISTING OR PROMOTING PROSTITUTION	16b	М												
		F												
PURCHASING PROSTITUTION	16c	М												
		F												
SEX OFFENSES	17	M												
SEA OFFEINSES	''	F												
DRUG/SALE/MAN	180	М												
		F												
NARCOTICS	180a	М												
		F												
MARIJUANA	180b	М												
		F												
SYNTHETIC NARC	180c	М												
		F												
OTHER/NON-NARC	180d	М												
		F												
DRILC/DOSSESSION	105													
DRUG/POSSESSION	185	M _												
		F												
NARCOTICS	185e	M												
		F												
MARIJUANA	185f	М												
		F												
SYNTHETIC NARC	185g	М												
		F												
OTHER/NON-NARC	185h	М												
		F												
GAMBLING	19	М												
		F												
POOMANANO	40													
BOOKMAKING	19a	M _												
	_	F												
NUMBERS	19b	М												
		F												
OTHER GAMBLING	19c	М												
		F												
FAMILY/CHILD	20	М												
		F												

			3 or age		AC	SE.						RACE		
CLASSIFICATIONS OF OFFENSES	UCR	SEX	Under 10	10-12	13-14	15	16	17	тот	WHT	BLK	IND	ASN	PAC
DRIVING INFLUENCE	21	М												
		F												
LIQUOR LAWS	22	М												
		F												
DRUNKENNESS	23	М												
		F												
DISORDERLY CONDUCT	24	М												
		F												
VAGRANCY	25	М												
		F												
ALL OTHER	26	М												
		F												
SUSPICION	27	М												
		F												
CURFEW	28	М												
		F												
RUN-AWAYS	29	М												
		F												
HUMAN TRAFFICKING/COMMERCIAL SEX ACTS	30	М												
		F												
HUMAN TRAFFICKING/INVOLUNTARY SERVITUDE	31	М												
		F												
TOTAL BY SEX		М				1	1		2	1		1		
		F												
GRAND TOTAL						1	1		2	1		1		

MONTHLY RETURN OF ARSON OFFENSES KNOWN TO LAW ENFORCEMENT

1	2	3	4	5	6	7	8
PROPERTY CLASSIFICATION	Offenses Reported or Known to Police (Include Unfounded and attempts)	Unfounded, i.e. False or Baseless Complaints	Number of Actual Offenses (Column 2 Minus Column 3) (Include Attempts)	Total Offenses Cleared by Arrest or Exceptional Means (Include Column 6)	Number of Clearances Involving Only Persons Under 18 Years of Age	Offenses Where Structures Uninhabited, Abandoned, or not Normally in Use	Estimated Value of Property Damage
STRUCTURAL							
A. Single Occupancy Residential: Houses, Townhouses, Duplexes, etc.							
B. Other Residential: Apartments, Tenements, Flats, Hotels, Motels, Inns, Dormitories, Boarding Houses, etc.							
C. Storage: Barns, Garages, Warehouses, etc.							
D. Industrial/Manufacturing:							
E. Other Commercial: Stores, Restaurants, Offices, etc.							
F. Community/Public: Churches, Jails, Schools, Colleges, Hosptials, etc.							
G. All Other Structure: Out Buildings, Monuments, Buildings Under Constructions, etc.	1		1			1	\$50
TOTAL STRUCTURAL	1		1			1	\$50
MOBILE							
H. Motor Vehicles: Automoblies, Trucks, Buses, Motorcycles, etc. UCR Definition							
I. Other Mobile Property: Trailers, Recreational Vehicles, Airplanes, Boats, etc.							
TOTAL MOBILE							
OTHER							
J. TOTAL OTHER Crops, Timber, Fences, Signs, etc.	1		1				
TOTAL OTHER	1		1				
GRAND TOTAL	2		2			1	\$50

RETURN A - MONTHLY RETURN OF OFFENSES KNOWN TO POLICE

(1)	(2)	(3)	(4)	(5)	(6)
Classification of Offense	Offenses Reported	Unfounded Offenses	Actual Offenses	Offenses Cleared	Juveniles Only
CRIMINAL HOMICIDE					
MURDER/NONNEG MANSLAUGHTER					
MANSLAUGHTER BY NEGLIGENCE					
TOTAL					
RAPE					
RAPE	3	1	2		
ATTEMPTS TO COMMIT RAPE					
TOTAL	3	1	2		
ROBBERY					
FIREARM					
KNIFE/CUTTING INSTRUMENT					
OTHER DANGEROUS WEAPON					
STRONG-ARM (HANDS, FISTS)					
TOTAL					
ASSAULT					
FIREARM					
KNIFE OR CUTTING INSTRUMENT					
OTHER DANGEROUS WEAPON					
HANDS, FIST, FEET, AGGRAVATED					
OTHER ASSAULTS - SIMPLE					
TOTAL					
BURGLARY					
FORCIBLE ENTRY	1		1	1	
UNLAWFUL ENTRY - NO FORCE					
ATTEMPTED FORCIBLE ENTRY	1		1		
TOTAL	2		2	1	
LARCENY-THEFT					
THEFT (EX MOTOR VEHICLE)	60		60	4	
TOTAL	60		60	4	
MOTOR VEHICLE THEFT			00	7	
AUTOO	10		10	2	
AUTOS			10		
TRUCKS AND BUSES					
OTHER VEHICLES	40	 	40	2	
TOTAL GRAND TOTAL	10	4	10	2	
GRAND TOTAL	75	1	74	7	

PROPERTY STOLEN BY CLASSIFICATION

CLASSIFICATION OF OFFENSES	NUMBER ACTUAL OFFENSES	VALUE OF PROPERTY STOLEN
MURDER/NONNEG MANSLAUGHTER		
RAPE	2	
ROBBERY		
HIGHWAY (STREET, ALLEYS, ETC.)		
COMMERCIAL HOUSE		
GAS OR SERVICE STATION		
CONVENIENCE STORE		
RESIDENCE		
BANK		
MISCELLANEOUS		
TOTAL ROBBERY		
BURGLARY		
RESIDENCE (DWELLING)		
NIGHT (6PM-6AM)	1	
DAY (6AM-6PM)		
UNKNOWN		
NON-RESIDENCE (STORE ETC.)		
NIGHT (6PM-6AM)		
DAY (6AM-6PM)	1	\$ 750
UNKNOWN		
TOTAL BURGLARY	2	\$ 750
LARCENY-THEFT		
\$200 AND OVER	33	\$ 23,182
\$50 TO \$200	10	\$ 710
UNDER \$50	17	\$ 357
TOTAL	60	\$ 24,249
6X. NATURE OF LARCENIES UNDER ITEM 6		, ,
POCKET-PICKING		
PURSE-SNATCHING		
SHOPLIFTING		
FROM MOTOR VEHICLE	19	\$ 8,376
MOTOR VEHICLE PARTS & ACCESSORIES	1	+ -/
BICYCLES	18	\$ 10,860
FROM BUILDING(EX C&H)	18	\$ 3,415
FROM COIN-OP MACHINES	-	+ - , -
ALL OTHER	4	\$ 1,598
TOTAL LARCENY	60	\$ 24,249
MOTOR VEHICLE THEFT	10	\$ 35,550
STOLEN & RECOVERED LOCALLY	4	\$ 500
STOLEN LOCALLY & RECOVERED OTHER		\$ 000
TOTAL STOLEN OTHER & RECOVERED LOCAL	4	\$ 500
STOLEN IN OTHER JURIS & RECOVERED LOCALLY	2	\$ 2,550
TOTAL MOTOR VEHICLE THEFT	10	\$ 35,550
GRAND TOTAL	74	\$ 60,549
GIVAND IOTAL	/4	\$ 00,549

PROPERTY BY TYPE AND VALUE

Type of Property	Monetary Value of Property	Stolen in Your Jurisdiction
(1)	STOLEN (2)	RECOVERED (3)
CURRENCY, NOTES, ETC.	\$ 471	
JEWELRY & PRECIOUS METALS		
CLOTHING AND FURS	\$ 653	\$ 25
LOCALLY STOLEN MOTOR VEHICLE	\$ 25,500	\$ 15,000
OFFICE EQUIPMENT	\$ 802	
TV, RADIOS, CAMERAS, ETC.	\$ 3,745	
FIREARMS		
HOUSEHOLD GOODS	\$ 16	
CONSUMABLE GOODS	\$ 85	
LIVESTOCK		
MISCELLANEOUS	\$ 29,277	\$ 12,445
GRAND TOTAL	\$ 60,549	\$ 27,470

MANSALIGHTER BY MEDICENCE 018 M F M M M M M M M M M M M M M M M M M M												18 Ye	ears of	age a	and ov	er									
Mark Department Mark Depar	CLASSIFICATIONS OF		er.										25	40	45	FC	<i>EE</i>	ee.	C.E.				RACE		
MANSALAGHTER O'A F	OFFENSES	UCR	X	18	19	20	21	22	23	24	25 29		35 39		45 49	50 54		60 64		тот	WHT	BLK	IND	ASN	PAC
MANSALAGHER BY NEGLIGENCE 019 M RAPE 02 M ROBBERY 03 M ROBBERY 04 F ROBBERY 05 M F ROBBERY 06 M F ROBBERY 07 M ROBBERY 08 M ROBBERY 09 M ROBBERY N ROBBERY 09 M ROBBERY N ROBBERY ROBBERY N ROBBERY ROBBERY N ROBBERY N ROBBERY ROBBERY N ROBBERY N ROBBERY ROBBERY N ROBBERY ROBBERY N ROBBERY ROBB	MURDER/NONNEG MANSLAUGHTER	01A	М																						
REGLIGENCE OF F F F F F F F F F F F F F F F F F F			F																						
ROBBERY O3 M	MANSLAUGHTER BY NEGLIGENCE	01B	М																						
ROBBERY OD F OD M M D D D D D D D D D D D			F																						
ROBBERY 03	RAPE	02	М																						
AGGRAVATED ASSAULT 04 M			F																						
AGGRAVATED ASSAULT 04 M	ROBBERY	03	М																						
BURGLARY 05			F																						
BURGLARY 05	AGGRAVATED ASSAULT	04	М																						
LARCENY			F																						
LARGENY 66	BURGLARY	05	М										1							1			1		
F			F																						
MOTOR VEHICLE THEFT 07 M	LARCENY	06	М							1	1	1								3	2		2		
OTHER ASSAULTS 08			F										1							1					
OTHER ASSAULTS 08	MOTOR VEHICLE THEFT	07	М								2			1						3	3				
ARSON 09 M			F																						
ARSON 09 M	OTHER ASSAULTS	08	М																						
FORGERY 10 M F			F																						
FORGERY 10 M	ARSON	09	М																						
FRAUD 11			F																						
FRAUD 11	FORGERY	10	М																						
F			F																						
EMBEZZLEMENT 12 M Image: square s	FRAUD	11	М																						
Total Property			F																						
STOLEN PROPERTY 13	EMBEZZLEMENT	12	М																						
VANDALISM			F																						
VANDALISM 14 M Image: Month of the content of the co	STOLEN PROPERTY	13	М																						
WEAPONS			F																						
WEAPONS 15 M Image: Month of the content of the cont	VANDALISM	14	М																						
PROSTITUTION 16 M Image: square s			F																						
PROSTITUTION 16 M F IIIIIIIIIIIIIIIIIIIIIIIIIIIIIIIIIIII	WEAPONS	15	М																						
PROSTITUTION 16a M			F																						
PROSTITUTION 16a M	PROSTITUTION	16	М																						
			F																						
	PROSTITUTION	16a	М																						
			F																						

											18 Ye	ears of	age a	and ov	er									
											GE											RACE		
CLASSIFICATIONS OF OFFENSES	UCR	SE X	18	19	20	21	22	23	24	25 29	30 34	35 39	40 44	45 49	50 54	55 59	60 64	65 OV	тот	WHT	BLK	IND	ASN	PAC
ASSISTING OR PROMOTING PROSTITUTION	16b	М																						
		F																						
PURCHASING PROSTITUTION	16c	М																						
		F																						
SEX OFFENSES	17	М																						
		F																						
DRUG/SALE/MAN	180	М																						
		F																						
NARCOTICS	180a	М																						
		F																						
MARIJUANA	180b	М																						
		F																						
SYNTHETIC NARC	180c	М																						
		F																						
OTHER/NON-NARC	180d	М																						
		F																						
DRUG/POSSESSION	185	М																						
		F																						
NARCOTICS	185e	М																						
		F																						
MARIJUANA	185f	М																						
		F																						
SYNTHETIC NARC	185g	М																						
		F																						
OTHER/NON-NARC	185h																							
		F																						
GAMBLING	19	М																						
		F																						
BOOKMAKING	19a	М																						
		F																						
NUMBERS	19b	М																						
		F																						
OTHER GAMBLING	19c	М																						
		F																						
FAMILY/CHILD	20	М																						
		F																						

												:a15 01	ago c	ana ov	<u> </u>									
											GE											RACE		
CLASSIFICATIONS OF OFFENSES	UCR	SE X	18	19	20	21	22	23	24	25 29	30 34	35 39	40 44	45 49	50 54	55 59	60 64	65 OV	тот	WHT	BLK	IND	ASN	PAC
DRIVING INFLUENCE	21	М																						
		F																						
LIQUOR LAWS	22	М																						
		F																						
DRUNKENNESS	23	М																						
		F																						
DISORDERLY CONDUCT	24	М																						
		F																						
VAGRANCY	25	М																						
	10	F																						
ALL OTHER	26	М								2	3								5	4	2	3		
	20	F		1						2			1						4			J		
SUSPICION	27	М		'															7					
	21	F																						
HUMAN		Г																						
TRAFFICKING/COMMERCI AL SEX ACTS	30	М																						
		F																						
HUMAN TRAFFICKING/INVOLUNTA RY SERVITUDE	31	M																						
		F																						
TOTAL BY SEX		М							1	5	4	1	1						12	9	2	6		
		F		1						2		1	1						5					
GRAND TOTAL				1					1	7	4	2	2						17	9	2	6		

RETURN A - MONTHLY RETURN OF OFFENSES KNOWN TO POLICE

(1)	(2)	(3)	(4)	(5)	(6)
Classification of Offense	Offenses Reported	Unfounded Offenses	Actual Offenses	Offenses Cleared	Juveniles Only
CRIMINAL HOMICIDE					
MURDER/NONNEG MANSLAUGHTER					
MANSLAUGHTER BY NEGLIGENCE					
TOTAL					
RAPE					
RAPE	3		3		
ATTEMPTS TO COMMIT RAPE					
TOTAL	3		3		
ROBBERY					
FIREARM					
KNIFE/CUTTING INSTRUMENT					
OTHER DANGEROUS WEAPON					
STRONG-ARM (HANDS, FISTS)					
TOTAL					
ASSAULT					
FIREARM					
KNIFE OR CUTTING INSTRUMENT					
OTHER DANGEROUS WEAPON					
HANDS, FIST, FEET, AGGRAVATED	2		2	2	
OTHER ASSAULTS - SIMPLE	8		8	4	
TOTAL	10		10	6	
BURGLARY					
FORCIBLE ENTRY					
UNLAWFUL ENTRY - NO FORCE	1		1	1	
ATTEMPTED FORCIBLE ENTRY					
TOTAL	1		1	1	
LARCENY-THEFT					
THEFT (EX MOTOR VEHICLE)	41	1	40	2	
TOTAL	41	1	40	2	
MOTOR VEHICLE THEFT					
AUTOS					
TRUCKS AND BUSES					
OTHER VEHICLES					
TOTAL					
GRAND TOTAL	55	1	54	9	

PROPERTY STOLEN BY CLASSIFICATION

CLASSIFICATION OF OFFENSES	NUMBER ACTUAL OFFENSES	VALUE OF PROPERTY STOLEN
MURDER/NONNEG MANSLAUGHTER		
RAPE	3	
ROBBERY		
HIGHWAY (STREET, ALLEYS, ETC.)		
COMMERCIAL HOUSE		
GAS OR SERVICE STATION		
CONVENIENCE STORE		
RESIDENCE		
BANK		
MISCELLANEOUS		
TOTAL ROBBERY		
BURGLARY		
RESIDENCE (DWELLING)		
NIGHT (6PM-6AM)		
DAY (6AM-6PM)		
UNKNOWN		
NON-RESIDENCE (STORE ETC.)		
NIGHT (6PM-6AM)	1	\$ 318
DAY (6AM-6PM)		
UNKNOWN		
TOTAL BURGLARY	1	\$ 318
LARCENY-THEFT		
\$200 AND OVER	21	\$ 14,353
\$50 TO \$200	12	\$ 1,002
UNDER \$50	7	\$ 147
TOTAL	40	\$ 15,502
6X. NATURE OF LARCENIES UNDER ITEM 6		
POCKET-PICKING		
PURSE-SNATCHING		
SHOPLIFTING		
FROM MOTOR VEHICLE	4	\$ 763
MOTOR VEHICLE PARTS & ACCESSORIES		
BICYCLES	12	\$ 5,581
FROM BUILDING(EX C&H)	22	\$ 8,898
FROM COIN-OP MACHINES		
ALL OTHER	2	\$ 260
TOTAL LARCENY	40	\$ 15,502
MOTOR VEHICLE THEFT		
STOLEN & RECOVERED LOCALLY		
STOLEN LOCALLY & RECOVERED OTHER		
TOTAL STOLEN OTHER & RECOVERED LOCAL		
STOLEN IN OTHER JURIS & RECOVERED LOCALLY		
TOTAL MOTOR VEHICLE THEFT		
GRAND TOTAL	44	\$ 15,820

PROPERTY BY TYPE AND VALUE

Type of Property	Monetary Value of Property	Stolen in Your Jurisdiction
(1)	STOLEN (2)	RECOVERED (3)
CURRENCY, NOTES, ETC.	\$ 2,378	
JEWELRY & PRECIOUS METALS	\$ 2,530	
CLOTHING AND FURS	\$ 913	\$ 380
LOCALLY STOLEN MOTOR VEHICLE		
OFFICE EQUIPMENT	\$ 849	
TV, RADIOS, CAMERAS, ETC.		
FIREARMS		\$ 100
HOUSEHOLD GOODS		
CONSUMABLE GOODS	\$ 110	
LIVESTOCK		
MISCELLANEOUS	\$ 9,040	\$ 1,876
GRAND TOTAL	\$ 15,820	\$ 2,356

LAW ENFORCEMENT OFFICERS KILLED OR ASSAULTED

		Ту	pe of V	Veapon				Туре	of Assig	nment			
	Total		Knife or other	Other	Hands, fists,	Two-	One-o veh		Detect special		Otl	ner	Officer
	assaults by weapon	Firearm	cutting instru- ment	danger -ous weapon	feet, etc.	officer vehicle	Alone	Asst	Alone	Ast	Alone	Asst	assaults cleared
Type of activity	А	В	С	D	Е	F	G	Н	I	J	K	L	М
Responding to disturbance calls (family quarrels, person with firearm, etc.													
2. Burglaries in progress or pursuing burglary suspects													
3. Robberies in progress or pursuing robbery suspects													
4. Attempting other arrests	1				1		1						1
5. Civil disorder (riot, mass disobedience, etc.)													
6. Handling, transporting, custody of prisoners													
7. Investigating suspicious persons or circumstances													
8. Ambush – no warning													
9. Mentally deranged													
10. Traffic pursuits and stops													
11. All other													
12. TOTAL (1-11)	1				1		1						1
13. Number with person injury													
14. Number without personal injury	1				1								
			•										
15. Time of assaults	12 AM	2 AM	4 AM	6 AM	8 AM	10 AM	NOON	2 PM	4 PM	6 PM	8 PM	10 PM	UNK

15. Time of assaults	12 AM	2 AM	4 AM	6 AM	8 AM	10 AM	NOON	2 PM	4 PM	6 PM	8 PM	10 PM	UNK
	1												

MURDER/NONNEG		AGE SE X 18 19 20 21 22 23 24 29 34 39 44 49 54 59 64 OV																				
OFFENSES I MURDER/NONNEG			SE 25 30 35 40 45 50 55 60 Y 18 19 20 21 22 23 24 29 34 39 44 49 54 59 64																	RACE		
	UCR	SE X	18	19	20	21	22	23	24	25 29	30 34	35 39		45 49	50 54	60 64	тот	WHT	BLK	IND	ASN	PAC
	01A	М																				
		F																				
MANSLAUGHTER BY NEGLIGENCE	01B	М																				
		F																				
RAPE	02	М																				
		F																				
ROBBERY	03	М																				
		F																				
AGGRAVATED ASSAULT	04	М				1					1						2			2		
		F																				
BURGLARY	05	М																		1		
		F										1					1					
LARCENY	06	М			1				2								3	4				
		F			1												1					
MOTOR VEHICLE THEFT	07	М																				
	ſ	F																				
OTHER ASSAULTS	08	М						1			1	2					4	3	1			
		F																				
ARSON	09	М																				
		F																				
FORGERY	10	М																				
		F																				
FRAUD	11	М																				
	ſ	F																				
EMBEZZLEMENT	12	М													1		1		1			
	Ī	F																				
STOLEN PROPERTY	13	М																				
	Ī	F																				
VANDALISM	14	М																				
	Ī	F																				
WEAPONS	15	М				1				2							3	1		2		
	Ī	F																				
PROSTITUTION	16	М																				
	ľ	F																				
PROSTITUTION	16a	М																				
	İ	F																				

											18 Ye	ears of	age a	and ov	er									
OLA COLFICA FIGNIC OF		6 -		1	l	1	1		l		GE	Lac	L 40	l 45		Lee	L 60	C.E.				RACE	l	
CLASSIFICATIONS OF OFFENSES	UCR	SE X	18	19	20	21	22	23	24	25 29	30 34	35 39	40 44	45 49	50 54	55 59	60 64	65 OV	тот	WHT	BLK	IND	ASN	PAC
ASSISTING OR PROMOTING	4.01																							
PROSTITUTION	16b	M																						
PURCHASING		F																						
PROSTITUTION	16c	M																						
SEX OFFENSES		F																						
SEX OFFENSES	17	М																						
DRUG/SALE/MAN		F																						
DRUG/SALE/MAN	180	М																						
NARCOTICS		F																						
NARCOTICS	180a																							
MARIJUANA		F																						
WARIJUANA	180b																							
SYNTHETIC NARC		F																						
STITIETIC NARC	180c																							
OTHER/NON-NARC		F																						
OTHER/NON-NARC	180d																							
DRUG/POSSESSION		F																						
DRUG/PUSSESSION	185	М	3	4						1									8	8		2		
NARCOTICS		F		2															2					
NARCOTICS	185e																							
MARIJUANA		F																						
WANDOANA	185f	M	3	4															7	7		2		
SYNTHETIC NARC	l	F		2															2					
STATILLIONARO	185g																							
OTHER/NON-NARC		F																						
o menon non no	185h	M F								1									1	1				
GAMBLING	40																							
	19	M F																						
BOOKMAKING	40																							
	19a	M F																						
NUMBERS	40L																							
	19b	M F																						
OTHER GAMBLING	10-																							
	19c	M F																						
FAMILY/CHILD	-																							
	20	М																						
		F				I			I				l											<u> </u>

												ais oi	age c		· ·									
										Α	GE											RACE		
CLASSIFICATIONS OF OFFENSES	UCR	SE X	18	19	20	21	22	23	24	25 29	30 34	35 39	40 44	45 49	50 54	55 59	60 64	65 OV	тот	WHT	BLK	IND	ASN	PAC
DRIVING INFLUENCE	21	М	1		1			1		6	3			3	1		1		17	15	3	9	1	
		F	1					2		2	4	1			1				11					
LIQUOR LAWS	22	М	1	1	1														3	6		10		
		F	6	4	3														13					
DRUNKENNESS	23	М																						
		F																						
DISORDERLY CONDUCT	24	М																						
		F																						
VAGRANCY	25	М																						
		F																						
ALL OTHER	26	М	2		1		3	4		5	3	3	5	1			2		29	17	1	14	1	
		F	1		1					1			1						4					
SUSPICION	27	М																						
		F																						
HUMAN TRAFFICKING/COMMERCI AL SEX ACTS	30	М																						
		F																						
HUMAN TRAFFICKING/INVOLUNTA RY SERVITUDE	31	M																						
		F																						
TOTAL BY SEX		М	7	5	4	2	3	6	2	14	8	5	5	4	2		3		70	54	6	40	2	
		F	8	6	5			2		3	4	2	1		1				32					
GRAND TOTAL			15	11	9	2	3	8	2	17	12	7	6	4	3		3		102	54	6	40	2	

MANSLAUGHTER BY NEGLIGENCE 108 MANSLAUGHTER BY NEGLIGENCE 108 M M M M M M M M M M M M M						AC	3E						RACE		
P	CLASSIFICATIONS OF OFFENSES	UCR	SEX	Under 10	10-12	13-14	15	16	17	тот	WHT	BLK	IND	ASN	PAC
MANSLAUGHTER BY NEGLIGENCE 1019 M F	MURDER/NONNEG MANSLAUGHTER	01A	М												
PARE 1			F												
ACGRAYATED ASSAULT ACGRAY	MANSLAUGHTER BY NEGLIGENCE	01B	М												
ROBBERY 103 F			F												
AGBERY 133 M F N N N N N N N N N N N N N N N N N N	RAPE	02	М												
F			F												
AGGRAVATED ASSAULT 04	ROBBERY	03	М												
F			F												
SURGLARY 05 M F	AGGRAVATED ASSAULT	04	М												
F			F												
ARCENY 06	BURGLARY	05	М												
F			F												
F	LARCENY	06	М												
F			F												
F	MOTOR VEHICLE THEFT	07	М												
### DTHER ASSAULTS 08															
F	OTHER ASSAULTS	08													
ARSON 09															
FORGERY 10 M	ARSON	09													
FORGERY 10 M F															
FRAUD 11	FORGERY	10													
### FRAUD 11															
F	FRAUD	11													
12 M															
F	EMBEZZLEMENT	12													
STOLEN PROPERTY															
F	STOLEN PROPERTY	13													
VANDALISM 14 M 1															
F	VANDALISM	14							1	1			1		
WEAPONS 15 M Image: Market of the content of the con	-														
PROSTITUTION 16 M M Image: Control of the control	WEAPONS	15													
PROSTITUTION 16 M Image: Month of the properties of the properti															
F Image: Control of the co	PROSTITUTION	16													
PROSTITUTION 16a M 16a M															
	PROSTITUTION	162													
		100	F												

	unuei	io real	s or age											
					AC	3E						RACE		
CLASSIFICATIONS OF OFFENSES	UCR	SEX	Under 10	10-12	13-14	15	16	17	тот	WHT	BLK	IND	ASN	PAC
			10	10 12	10 14	10					DER		/ CIT	1710
ASSISTING OR PROMOTING PROSTITUTION	16b	М												
		F												
PURCHASING PROSTITUTION	16c	М												
		F												
SEX OFFENSES	17	М												
		F												
DRUG/SALE/MAN	180	М												
3.10 S/3/12 III/ 111	100	F												
NARCOTICS	180a	М												
		F												
MARIJUANA	180b	М												
		F												
SYNTHETIC NARC	180c	М												
		F												
OTHER/NON-NARC	180d	М												
OTHER/NON-NARC	1800													
		F												
DRUG/POSSESSION	185	М						4	4	3		2		
		F						1	1					
NARCOTICS	185e	М												
		F												
MARIJUANA	185f	М						4	4	3		2		
		F						1	1					
SYNTHETIC NARC	105~													
STATHETIC NARC	185g													
		F												
OTHER/NON-NARC	185h	М												
		F												
GAMBLING	19	М												
		F												
BOOKMAKING	19a	М												
		F												
NUMPERO	461													
NUMBERS	19b	М												
		F												
OTHER GAMBLING	19c	М												
		F												
FAMILY/CHILD	20	М												
		F												

					AC	3E						RACE		
CLASSIFICATIONS OF OFFENSES	UCR	SEX	Under 10	10-12	13-14	15	16	17	тот	WHT	BLK	IND	ASN	PAC
DRIVING INFLUENCE	21	М												
		F												
LIQUOR LAWS	22	М												
		F												
DRUNKENNESS	23	М												
		F												
DISORDERLY CONDUCT	24	М												
		F												
VAGRANCY	25	М												
		F												
ALL OTHER	26	М												
		F												
SUSPICION	27	М												
		F												
CURFEW	28	М												
		F												
RUN-AWAYS	29	М												
		F												
HUMAN TRAFFICKING/COMMERCIAL SEX ACTS	30	М												
		F												
HUMAN TRAFFICKING/INVOLUNTARY SERVITUDE	31	М												
		F												
TOTAL BY SEX		М						5	5	3		3		
		F						1	1					
GRAND TOTAL								6	6	3		3		

RETURN A - MONTHLY RETURN OF OFFENSES KNOWN TO POLICE

(1)	(2)	(3)	(4)	(5)	(6)
Classification of Offense	Offenses Reported	Unfounded Offenses	Actual Offenses	Offenses Cleared	Juveniles Only
CRIMINAL HOMICIDE					
MURDER/NONNEG MANSLAUGHTER					1
MANSLAUGHTER BY NEGLIGENCE					
TOTAL					
RAPE					
RAPE	3		3		
ATTEMPTS TO COMMIT RAPE					
TOTAL	3		3		
ROBBERY					
FIREARM					
KNIFE/CUTTING INSTRUMENT					
OTHER DANGEROUS WEAPON					
STRONG-ARM (HANDS, FISTS)					
TOTAL					
ASSAULT					
FIREARM					
KNIFE OR CUTTING INSTRUMENT					
OTHER DANGEROUS WEAPON					
HANDS, FIST, FEET, AGGRAVATED	2		2	2	
OTHER ASSAULTS - SIMPLE	37	10	27	23	2
TOTAL	39	10	29	25	2
BURGLARY					
FORCIBLE ENTRY	3		3	1	
UNLAWFUL ENTRY - NO FORCE	8	2	6	3	
ATTEMPTED FORCIBLE ENTRY	4	2	2		
TOTAL	15	4	11	4	
LARCENY-THEFT					
THEFT (EX MOTOR VEHICLE)	65	10	55	12	
TOTAL	65	10	55	12	
MOTOR VEHICLE THEFT					1
AUTOS	2	1	1		1
TRUCKS AND BUSES		†			
OTHER VEHICLES	2	1	1	1	1
TOTAL	4	2	2	1	1
GRAND TOTAL	126	26	100	42	3

PROPERTY STOLEN BY CLASSIFICATION

CLASSIFICATION OF OFFENSES	NUMBER ACTUAL OFFENSES	VALUE OF PROPERTY STOLEN
MURDER/NONNEG MANSLAUGHTER		
RAPE	3	
ROBBERY		
HIGHWAY (STREET, ALLEYS, ETC.)		
COMMERCIAL HOUSE		
GAS OR SERVICE STATION		
CONVENIENCE STORE		
RESIDENCE		
BANK		
MISCELLANEOUS		
TOTAL ROBBERY		
BURGLARY		
RESIDENCE (DWELLING)		
NIGHT (6PM-6AM)	2	\$ 130
DAY (6AM-6PM)	5	\$ 1,220
UNKNOWN	2	\$ 100
NON-RESIDENCE (STORE ETC.)		
NIGHT (6PM-6AM)	2	\$ 12,915
DAY (6AM-6PM)		
UNKNOWN		
TOTAL BURGLARY	11	\$ 14,365
LARCENY-THEFT		
\$200 AND OVER	35	\$ 44,474
\$50 TO \$200	10	\$ 810
UNDER \$50	10	\$ 244
TOTAL	55	\$ 45,528
6X. NATURE OF LARCENIES UNDER ITEM 6		
POCKET-PICKING		
PURSE-SNATCHING		
SHOPLIFTING	2	\$ 810
FROM MOTOR VEHICLE	4	\$ 1,847
MOTOR VEHICLE PARTS & ACCESSORIES	3	\$ 1,570
BICYCLES	6	\$ 1,565
FROM BUILDING(EX C&H)	11	\$ 5,811
FROM COIN-OP MACHINES		
ALL OTHER	29	\$ 33,925
TOTAL LARCENY	55	\$ 45,528
MOTOR VEHICLE THEFT	2	\$ 4,300
STOLEN & RECOVERED LOCALLY	2	\$ 3,000
STOLEN LOCALLY & RECOVERED OTHER		
TOTAL STOLEN OTHER & RECOVERED LOCAL	2	\$ 3,000
STOLEN IN OTHER JURIS & RECOVERED LOCALLY		
TOTAL MOTOR VEHICLE THEFT	2	\$ 4,300
GRAND TOTAL	71	\$ 64,193

PROPERTY BY TYPE AND VALUE

Type of Property	Monetary Value of Property	Stolen in Your Jurisdiction
(1)	STOLEN (2)	RECOVERED (3)
CURRENCY, NOTES, ETC.	\$ 1,085	
JEWELRY & PRECIOUS METALS		
CLOTHING AND FURS	\$ 1,060	\$ 20
LOCALLY STOLEN MOTOR VEHICLE	\$ 3,500	\$ 500
OFFICE EQUIPMENT	\$ 450	
TV, RADIOS, CAMERAS, ETC.	\$ 800	
FIREARMS	\$ 17,055	\$ 1,740
HOUSEHOLD GOODS	\$ 300	
CONSUMABLE GOODS	\$ 2,312	\$ 1,500
LIVESTOCK		
MISCELLANEOUS	\$ 37,631	\$ 29,698
GRAND TOTAL	\$ 64,193	\$ 33,458

LAW ENFORCEMENT OFFICERS KILLED OR ASSAULTED

		Ту	pe of V	Veapon				Туре	of Assig	nment			
	Total		Knife or other	Other	Hands, fists,	Two-	One-o		Detect special	ive or assign.	Oti	her	Officer
	assaults by weapon	Firearm	cutting instru- ment	danger -ous weapon	feet, etc.	officer vehicle	Alone	Asst	Alone	Ast	Alone	Asst	assaults cleared
Type of activity	А	В	С	D	Е	F	G	Н	- 1	J	K	L	М
Responding to disturbance calls (family quarrels, person with firearm, etc.	3				3			3					3
2. Burglaries in progress or pursuing burglary suspects													
3. Robberies in progress or pursuing robbery suspects													
4. Attempting other arrests													
5. Civil disorder (riot, mass disobedience, etc.)													
6. Handling, transporting, custody of prisoners													
7. Investigating suspicious persons or circumstances													
8. Ambush – no warning													
9. Mentally deranged													
10. Traffic pursuits and stops													
11. All other													
12. TOTAL (1-11)	3				3			3					3
13. Number with person injury	3				3								
14. Number without personal injury													
						J							

15. Time of assaults	12 AM	2 AM	4 AM	6 AM	8 AM	10 AM	NOON	2 PM	4 PM	6 PM	8 PM	10 PM	UNK
				2								1	

											18 Ye	ears of		and ov	er									
										Δ	GE											RACE		
CLASSIFICATIONS OF OFFENSES	UCR	SE X	18	19	20	21	22	23	24	25 29	30 34	35 39	40 44	45 49	50 54	55 59	60 64	65 OV	тот	WHT	BLK	IND	ASN	PAC
MURDER/NONNEG MANSLAUGHTER	01A	М																						
		F																						
MANSLAUGHTER BY NEGLIGENCE	01B	М																						
		F																						
RAPE	02	М																						
		F																						
ROBBERY	03	М																						
		F																						
AGGRAVATED ASSAULT	04	М													1				1	1				
		F																						
BURGLARY	05	М								2					1				3	4				
		F				1													1					
LARCENY	06	М			1					2	1				1	1			6	8		1		
		F									1	1					1		3					
MOTOR VEHICLE THEFT	07	М																						
		F																						
OTHER ASSAULTS	08	М				1			1	2	2	4			1			1	12	12		3		
		F										1	1	1					3					
ARSON	09	М																						
		F																						
FORGERY	10	М																						
		F																						
FRAUD	11	М																						
		F																						
EMBEZZLEMENT	12	М																		1				
	<u> </u>	F								1									1					
STOLEN PROPERTY	13	М																						
		F																						
VANDALISM	14	М								2	3								5	5				
		F																						
WEAPONS	15	М								1	2				1				4	3		1		
		F																						
PROSTITUTION	16	М																						
		F																						
PROSTITUTION	16a	М																						
	1	F																						

											18 Ye	ears of	age a	and ov	er									
OLACCIFICATIONS OF		6 -		1	l	Г	1		l		GE	Lac	40	l 45		Lee	L 60	C.E.				RACE		
CLASSIFICATIONS OF OFFENSES	UCR	SE X	18	19	20	21	22	23	24	25 29	30 34	35 39	40 44	45 49	50 54	55 59	60 64	65 OV	тот	WHT	BLK	IND	ASN	PAC
ASSISTING OR PROMOTING																								
PROSTITUTION	16b	M																						
PURCHASING		F																						
PROSTITUTION	16c	М																						
OFY OFFENORO		F																						
SEX OFFENSES	17	М																						
DDUC/CALE/MAN		F																						
DRUG/SALE/MAN	180	M																						
NAROOTIOO	-	F																						
NARCOTICS	180a																							
MARIJIANA		F																						
MARIJUANA	180b																							
0.017.157.0.14.0.0		F																						
SYNTHETIC NARC	180c	М																						
		F																						
OTHER/NON-NARC	180d	M																						
		F																						
DRUG/POSSESSION	185	M								1	1								2	1			1	
	-	F																						
NARCOTICS	185e	M									1								1	1				
	-	F																						
MARIJUANA	185f	M								1									1				1	
		F																						
SYNTHETIC NARC	185g	M																						
		F																						
OTHER/NON-NARC	185h	М																						
		F																						
GAMBLING	19	М																						
		F																						
BOOKMAKING	19a	М																						
	_	F																						
NUMBERS	19b	М																						
	_	F																						
OTHER GAMBLING	19c	М																						
	_	F																						
FAMILY/CHILD	20	М												1	1				2	2				
		F																						

		To reals of age and over																								
				AGE													RACE									
CLASSIFICATIONS OF OFFENSES	UCR	SE X	18	19	20	21	22	23	24	25 29	30 34	35 39	40 44	45 49	50 54	55 59	60 64	65 OV	тот	WHT	BLK	IND	ASN	PAC		
DRIVING INFLUENCE	21	21	М		2				2	2	4	2	1	2	3	5	3	2		28	28		4	1	1	
		F										1	1		2	2			6							
LIQUOR LAWS	22	М														1			1	1						
		F																								
DRUNKENNESS	23	М																								
		F																								
DISORDERLY CONDUCT	24	М							1	1	1		1	1					5	5						
		F																								
VAGRANCY	25	М																								
	20	F																								
ALL OTHER	26	М								3	16	5	3	16	3	6			52	66	2	7				
	20	F				1	4			3	10	7	5	3		0			23	00						
SUSPICION	27	М				'	4			٦		,	3	3					25							
	21	F																								
HUMAN	30	-																								
TRAFFICKING/COMMERCI AL SEX ACTS		М																								
		F																								
HUMAN TRAFFICKING/INVOLUNTA RY SERVITUDE	31	31	31	М																						
		F																								
TOTAL BY SEX		М		2	1	1		2	4	18	28	10	6	21	14	11	2	1	121	137	2	16	2	1		
		F				2	4			4	1	10	7	4	2	2	1		37							
GRAND TOTAL				2	1	3	4	2	4	22	29	20	13	25	16	13	3	1	158	137	2	16	2	1		

			AGE											
CLASSIFICATIONS OF OFFENSES	UCR	SEX	Under 10	10-12	13-14	15	16	17	тот	WHT	BLK	IND	ASN	PAC
MURDER/NONNEG MANSLAUGHTER	01A	М												
		F												
MANSLAUGHTER BY NEGLIGENCE	01B	М												
		F												
RAPE	02	М												
		F												
ROBBERY	03	М												
		F												
AGGRAVATED ASSAULT	04	М												
		F												
BURGLARY	05	М												
		F												
LARCENY	06	М												
		F												
MOTOR VEHICLE THEFT	07	М			3				3	3				
		F												
OTHER ASSAULTS	08	М		1					1	2				
		F				1			1					
ARSON	09	М												
		F												
FORGERY	10	М												
		F												
FRAUD	11	M												
		F												
EMBEZZLEMENT	12	M												
		F												
STOLEN PROPERTY	13	M												
		F												
VANDALISM	14	М												
L. L		F												
WEAPONS	15	М												
PROCEITIATION	4.0	F												
PROSTITUTION	16	М												
PROCEITIATION	40	F												
PROSTITUTION	16a	M												
		F	<u> </u>			<u> </u>								

			AGE							RACE				
CLASSIFICATIONS OF OFFENSES	UCR	SEX	Under 10	10-12	13-14	15	16	17	тот	WHT	BLK	IND	ASN	PAC
ASSISTING OR PROMOTING PROSTITUTION	16b	М												
		F												
PURCHASING PROSTITUTION	16c	М												
		F												
SEX OFFENSES	17	М												
		F												
DRUG/SALE/MAN	180	М												
		F												
NARCOTICS	180a	М												
		F												
MARIJUANA	180b	М												
		F												
SYNTHETIC NARC	180c	М												
		F												
OTHER/NON-NARC	180d	М												
		F												
DRUG/POSSESSION	185	М												
		F												
NARCOTICS	185e	М												
		F												
MARIJUANA	185f	М												
		F												
SYNTHETIC NARC	185g	М												
		F												
OTHER/NON-NARC	185h	М												
		F												
GAMBLING	19	М												
		F												
BOOKMAKING	19a	М												
		F												
NUMBERS	19b	М												
		F												
OTHER GAMBLING	19c	М												
		F												
FAMILY/CHILD	20	М												
		F												

			3 or age		AC	3E						RACE		
CLASSIFICATIONS OF OFFENSES	UCR	SEX	Under 10	10-12	13-14	15	16	17	тот	WHT	BLK	IND	ASN	PAC
DRIVING INFLUENCE	21	М												
		F												
LIQUOR LAWS	22	М												
		F												
DRUNKENNESS	23	М												
		F												
DISORDERLY CONDUCT	24	М												
		F												
VAGRANCY	25	М												
		F												
ALL OTHER	26	М												
		F												
SUSPICION	27	М												
		F												
CURFEW	28	М												
		F												
RUN-AWAYS	29	М												
		F												
HUMAN TRAFFICKING/COMMERCIAL SEX ACTS	30	М												
		F												
HUMAN TRAFFICKING/INVOLUNTARY SERVITUDE	31	М												
		F												
TOTAL BY SEX		М		1	3				4	5				
		F				1			1					
GRAND TOTAL				1	3	1			5	5				

RETURN A - MONTHLY RETURN OF OFFENSES KNOWN TO POLICE

(1)	(2)	(3)	(4)	(5)	(6)
Classification of Offense	Offenses Reported	Unfounded Offenses	Actual Offenses	Offenses Cleared	Juveniles Only
CRIMINAL HOMICIDE	-				
MURDER/NONNEG MANSLAUGHTER	1	1			
MANSLAUGHTER BY NEGLIGENCE					
TOTAL	1	1			
RAPE					
RAPE	1		1		
ATTEMPTS TO COMMIT RAPE					
TOTAL	1		1		
ROBBERY					
FIREARM	3	1	3		1
KNIFE/CUTTING INSTRUMENT					
OTHER DANGEROUS WEAPON		1			
STRONG-ARM (HANDS, FISTS)	7		7	2	
TOTAL	10		10	2	
ASSAULT					
FIREARM	7	1	7	4	1
KNIFE OR CUTTING INSTRUMENT	11	1	11	9	1
OTHER DANGEROUS WEAPON	20		20	12	
HANDS, FIST, FEET, AGGRAVATED	12		12	7	
OTHER ASSAULTS - SIMPLE	122		122	71	5
TOTAL	172		172	103	6
BURGLARY					1
FORCIBLE ENTRY	37	1	37	5	1
UNLAWFUL ENTRY - NO FORCE	54		54	20	
ATTEMPTED FORCIBLE ENTRY	1		1		
TOTAL	92		92	25	
LARCENY-THEFT					
THEFT (EX MOTOR VEHICLE)	470		470	57	2
TOTAL	470	1	470	57	2
MOTOR VEHICLE THEFT		 			-
AUTOS	38	+	38	2	
TRUCKS AND BUSES	28		28	2	
OTHER VEHICLES	9		9	1	
TOTAL	75	+	75	5	
GRAND TOTAL	821	1	820	192	8

PROPERTY STOLEN BY CLASSIFICATION

CLASSIFICATION OF OFFENSES	NUMBER ACTUAL OFFENSES	VALUE OF PROPERTY STOLEN
MURDER/NONNEG MANSLAUGHTER		
RAPE	1	
ROBBERY		
HIGHWAY (STREET, ALLEYS, ETC.)		
COMMERCIAL HOUSE	2	\$ 111
GAS OR SERVICE STATION		
CONVENIENCE STORE		
RESIDENCE	4	\$ 5,780
BANK		
MISCELLANEOUS	4	\$ 9,649
TOTAL ROBBERY	10	\$ 15,540
BURGLARY		
RESIDENCE (DWELLING)		
NIGHT (6PM-6AM)	11	\$ 15,959
DAY (6AM-6PM)	12	\$ 45,160
UNKNOWN		
NON-RESIDENCE (STORE ETC.)		
NIGHT (6PM-6AM)	28	\$ 15,817
DAY (6AM-6PM)	37	\$ 68,266
UNKNOWN	4	\$ 835
TOTAL BURGLARY	92	\$ 146,037
LARCENY-THEFT		
\$200 AND OVER	226	\$ 240,639
\$50 TO \$200	135	\$ 15,427
UNDER \$50	109	\$ 4,475
TOTAL	470	\$ 260,541
6X. NATURE OF LARCENIES UNDER ITEM 6		
POCKET-PICKING	2	\$ 1,605
PURSE-SNATCHING	5	\$ 1,205
SHOPLIFTING	255	\$ 69,990
FROM MOTOR VEHICLE	89	\$ 59,120
MOTOR VEHICLE PARTS & ACCESSORIES	23	\$ 24,766
BICYCLES	13	\$ 6,590
FROM BUILDING(EX C&H)	45	\$ 17,351
FROM COIN-OP MACHINES	3	
ALL OTHER	35	\$ 79,764
TOTAL LARCENY	470	\$ 260,541
MOTOR VEHICLE THEFT	75	\$ 871,078
STOLEN & RECOVERED LOCALLY	27	+ 51 1,010
STOLEN LOCALLY & RECOVERED OTHER	24	
TOTAL STOLEN OTHER & RECOVERED LOCAL	51	
STOLEN IN OTHER JURIS & RECOVERED LOCALLY	15	
TOTAL MOTOR VEHICLE THEFT	75	
GRAND TOTAL	648	. ,
	7,0	Ţ.,200,100

PROPERTY BY TYPE AND VALUE

Type of Property	Monetary Value of Property	Stolen in Your Jurisdiction
(1)	STOLEN (2)	RECOVERED (3)
CURRENCY, NOTES, ETC.	\$ 22,840	\$ 97
JEWELRY & PRECIOUS METALS	\$ 3,446	\$ 2,103
CLOTHING AND FURS	\$ 25,889	\$ 14,625
LOCALLY STOLEN MOTOR VEHICLE	\$ 551,325	\$ 383,110
OFFICE EQUIPMENT	\$ 2,858	
TV, RADIOS, CAMERAS, ETC.	\$ 38,804	\$ 9,015
FIREARMS	\$ 23,157	\$ 680
HOUSEHOLD GOODS	\$ 13,169	\$ 750
CONSUMABLE GOODS	\$ 7,887	\$ 6,992
LIVESTOCK		
MISCELLANEOUS	\$ 603,821	\$ 412,007
GRAND TOTAL	\$ 1,293,196	\$ 829,379

LAW ENFORCEMENT OFFICERS KILLED OR ASSAULTED

		Ту	pe of V	Veapon				Туре	of Assig	nment			
	Total		Knife or other	Other	Hands, fists,	Two-	One-o	fficer icle	Detect special		Oti	her	Officer
	assaults by weapon	Firearm	cutting instru- ment	danger -ous weapon	feet, etc.	officer vehicle	Alone	Asst	Alone	Ast	Alone	Asst	assaults cleared
Type of activity	А	В	С	D	Е	F	G	Η	1	J	K	L	М
Responding to disturbance calls (family quarrels, person with firearm, etc.	3				3			3					2
2. Burglaries in progress or pursuing burglary suspects													
3. Robberies in progress or pursuing robbery suspects													
4. Attempting other arrests	1				1			1					1
5. Civil disorder (riot, mass disobedience, etc.)													
6. Handling, transporting, custody of prisoners													
7. Investigating suspicious persons or circumstances													
8. Ambush – no warning													
9. Mentally deranged													
10. Traffic pursuits and stops	4			2	2		1	3					3
11. All other	1				1			1					1
12. TOTAL (1-11)	9			2	7		1	8					7
13. Number with person injury	2				2								
14. Number without personal injury	7			2	5	1							

15. Time of assaults	12 AM	2 AM	4 AM	6 AM	8 AM	10 AM	NOON	2 PM	4 PM	6 PM	8 PM	10 PM	UNK
	2	1				1	2				2	1	

AGE, SEX AND RACE OF PERSONS ARRESTED 18 Years of age and over

MANDELAUGHTER BY NEGLIGIENCE O18 M O17 M O18 M O18 O18 M O18 O18 M O18 O18												18 Ye	ears of	age a	and ov	er									
MANSEAROMETRY REPUBLICATION REPUBBLICATION REPUBLICATION REPUBLICATION REPUBBLICATION REPUBBLICAT	01 4001510 4510 110 05		05			<u> </u>	ı	1	<u> </u>	1			Las	l 40	L 45		l	۵۵ ا	05				RACE		
MANSLAUGHTER OF A M B	OFFENSES	UCR		18	19	20	21	22	23	24	25 29				45 49	50 54				тот	WHT	BLK	IND	ASN	PAC
MANSLAUGHTER BY REGION OF A B B B B B B B B B B B B B B B B B B		01A	М																						
RASHERORE 1			F																						
RAPE ROBERY O O O O O O O O O O O O O O O O O O O	MANSLAUGHTER BY NEGLIGENCE	01B	М																						
ROBERY		F																							
ROBERY O3 M	RAPE	02	М																						
Marchan Marc			F																						
AGGRAVATED ASSAULT AGGRAVATED ASSAULT BURGLARY BURGLA	ROBBERY	03	М				1													1	1				
BURGLARY OF TOTAL PROPERTY FOR TOTAL PROPERT			F																						
BURGLARY OS M	AGGRAVATED ASSAULT	04	М								4	1	4	2	1	2		1		15	17				
LARCENY			F	1								1								2					
LARCENY A	BURGLARY	05	М					1	1		1	4	1	1						9	9				
MOTOR VEHICLE THEFT OF F			F																						
MOTOR VEHICLE THEFT O7 M F 1 O M F 1 O M F 1 O M F 1 O M F 1 O M F 1 O M F 1 O M F 1 O M F O M O M O M O M O M O M	LARCENY	06	М	1		2	2	2	3	6	14	8	7		3	1	2			51	66		9	1	
OTHER ASSAULTS 08			F		1	2			1	1	7	6	3	2	1	1				25					
OTHER ASSAULTS 08	MOTOR VEHICLE THEFT	07	М								3	3		1						7	6		2		
ARSON 09 M 1 1 1 1 1 1 1 1 1 1 1 1 1 1 1 1 1 1			F	1																1					
ARSON 09 M	OTHER ASSAULTS	08	М	1			2	3	6	2	9	7	8	6		3		1		48	42	3	13		
FORGERY 10 M F 11 11 11 11 11 11 11 11			F		1	1	1	1			1	1	1	2	1					10					
FORGERY 10 M	ARSON	09	М																						
FRAUD 11 M			F																						
FRAUD 11	FORGERY	10	М								1		1			1				3	4				
F			F								1									1					
EMBEZZLEMENT 12 M Image: square s	FRAUD	11	М																						
STOLEN PROPERTY 13			F																						
STOLEN PROPERTY 13 M Image: square squar	EMBEZZLEMENT	12	М																						
VANDALISM 14			F																						
VANDALISM 14	STOLEN PROPERTY	13	М																						
WEAPONS			F																						
WEAPONS 15 M 1 1 1 1 4 1 2 10 10 10 PROSTITUTION 16 M 1	VANDALISM	14	М		2	1			4	1	4	3			1					16	15		3		
PROSTITUTION 16 M Image: square of the content of th			F								1			1						2					
PROSTITUTION 16 M F Image: Control of the control	WEAPONS	15	М					1	1		1	4	1		2					10	10				
PROSTITUTION 16a M			F																						
PROSTITUTION 16a M	PROSTITUTION	16	М																						
			F																						
	PROSTITUTION	16a	М																						
			F																						

AGE, SEX AND RACE OF PERSONS ARRESTED 18 Years of age and over

											18 Ye	ears of	age a	ınd ov	er									
										A	\GE											RACE		
CLASSIFICATIONS OF OFFENSES	UCR	SE X	18	19	20	21	22	23	24	25 29	30 34	35 39	40 44	45 49	50 54	55 59	60 64	65 OV	тот	WHT	BLK	IND	ASN	PAC
ASSISTING OR PROMOTING PROSTITUTION	16b	М																						
		F																						
PURCHASING PROSTITUTION	16c	М																						
		F																						
SEX OFFENSES	17	М										2							2	2				
		F																						
DRUG/SALE/MAN	180	М						1		2	1	1			1				6	9				
		F								1	1		1						3					
NARCOTICS	180a	М																						
		F																						
MARIJUANA	180b	М						1		1		1							3	6				
		F								1	1		1						3					
SYNTHETIC NARC	180c	М								1	1				1				3	3				
		F																						
OTHER/NON-NARC	180d	М																						
		F																						
DRUG/POSSESSION	185	М						2		1	3			1					7	8		1		
		F									1				1				2					
NARCOTICS	185e	М																						
		F																						
MARIJUANA	185f	М						2		1	3			1					7	8		1		
		F									1				1				2					
SYNTHETIC NARC	185g	М																						
		F																						
OTHER/NON-NARC	185h	М																						
		F																						
GAMBLING	19	М																						
		F																						
BOOKMAKING	19a	М																						
		F																						
NUMBERS	19b	М																						
		F																						
OTHER GAMBLING	19c	М																						
		F																						
FAMILY/CHILD	20	М																						
		F																						

AGE, SEX AND RACE OF PERSONS ARRESTED 18 Years of age and over

											10 10	u10 01	aye a		<u> </u>									
										Δ	GE											RACE		
CLASSIFICATIONS OF OFFENSES	UCR	SE X	18	19	20	21	22	23	24	25 29	30 34	35 39	40 44	45 49	50 54	55 59	60 64	65 OV	тот	WHT	BLK	IND	ASN	PAC
DRIVING INFLUENCE	21	М	1		3	6	3	3	4	15	13	13	10	4	1	3	2		81	103	2	11		
		F					1	1	1	6	3	7	6	4	2	3	1		35					
LIQUOR LAWS	22	М				1	1			1				2					5	4		3		
		F								1	1								2					
DRUNKENNESS	23	М																						
		F																						
DISORDERLY CONDUCT	24	М	1				1	1			1	1				2			7	4		5		
		F	1							1									2					
VAGRANCY	25	М																						
	10	F																						
ALL OTHER	26	М	7	2	9	9	6	18	12	87	99	54	17	13	8	17	9	2	369	432	12	54	7	
	20	F	'	2	2	1	4	10	7	30	31	14	16	9	3	2	2	3	136	402	12	51	,	
SUSPICION	27	М					4	10	,	30	31	14	10	9	J			3	130					
	21	F																						
HUMAN		-																						
TRAFFICKING/COMMERCI AL SEX ACTS	30	М																						
		F																						
HUMAN TRAFFICKING/INVOLUNTA RY SERVITUDE	31	М																						
		F																						
TOTAL BY SEX		М	11	4	15	21	18	40	25	143	147	93	37	27	17	24	13	2	637	732	17	101	8	
		F	3	4	5	2	6	12	9	49	45	25	28	15	7	5	3	3	221					
						_												-						
GRAND TOTAL			14	8	20	23	24	52	34	192	192	118	65	42	24	29	16	5	858	732	17	101	8	

	under	10 Teal	rs or age	,										
					AC	3E						RACE		
CLASSIFICATIONS OF OFFENSES	UCR	SEX	Under 10	10-12	13-14	15	16	17	тот	WHT	BLK	IND	ASN	PAC
MURDER/NONNEG MANSLAUGHTER	01A	М												
		F												
MANICI ALICHTED DV NECLICENCE	01B													
MANSLAUGHTER BY NEGLIGENCE	018	М												
	+	F												
RAPE	02	M												
		F												
ROBBERY	03	М												
		F												
AGGRAVATED ASSAULT	04	М			1				1	1				
		F												
BURGLARY	05	М												
BUNGLANT														
		F												
LARCENY	06	М			1				1	1				
	+	F												
MOTOR VEHICLE THEFT	07	М												
		F												
OTHER ASSAULTS	08	М				1		1	2	1	1	1		
		F				1			1					
ARSON	09	М												
7110011		F												
	+													
FORGERY	10	М												
	+	F												
FRAUD	11	М												
		F												
EMBEZZLEMENT	12	М												
		F												
STOLEN PROPERTY	13	М												
		F												
VANDALISM	14	M				1			1	1				
Y NADALION	'*								'	'				
	+	F												
WEAPONS	15	М												
	-	F												
PROSTITUTION	16	М												
		F												
PROSTITUTION	16a	М												
		F												
		L .	L				L							

					AC	3E						RACE		
CLASSIFICATIONS OF OFFENSES	UCR	SEX	Under 10	10-12	13-14	15	16	17	тот	WHT	BLK	IND	ASN	PAC
ASSISTING OR PROMOTING PROSTITUTION	16b	М												
		F												
PURCHASING PROSTITUTION	16c	М												
		F												
SEX OFFENSES	17	М												
		F												
DRUG/SALE/MAN	180	М												
		F												
NARCOTICS	180a	М												
		F												
MARIJUANA	180b	М												
		F												
SYNTHETIC NARC	180c	М												
		F												
OTHER/NON-NARC	180d	М												
		F												
DRUG/POSSESSION	185	М			1	1		1	3	2			1	
		F												
NARCOTICS	185e	М												
		F												
MARIJUANA	185f	М			1	1		1	3	2			1	
		F												
SYNTHETIC NARC	185g	М												
		F												
OTHER/NON-NARC	185h	М												
		F												
GAMBLING	19	М												
		F												
BOOKMAKING	19a	М												
		F												
NUMBERS	19b	М												
		F												
OTHER GAMBLING	19c	М												
		F												
FAMILY/CHILD	20	М												
		F												

					AC	3E						RACE		
CLASSIFICATIONS OF OFFENSES	UCR	SEX	Under 10	10-12	13-14	15	16	17	тот	WHT	BLK	IND	ASN	PAC
DRIVING INFLUENCE	21	М				1		1	2	1	1			
		F												
LIQUOR LAWS	22	М												
		F												
DRUNKENNESS	23	М												
		F												
DISORDERLY CONDUCT	24	М												
		F												
VAGRANCY	25	М												
		F												
ALL OTHER	26	М			1		2	2	5	5		1		
		F					1		1					
SUSPICION	27	М												
		F												
CURFEW	28	М												
		F												
RUN-AWAYS	29	М												
		F												
HUMAN TRAFFICKING/COMMERCIAL SEX ACTS	30	М												
		F												
HUMAN TRAFFICKING/INVOLUNTARY SERVITUDE	31	М												
		F												
TOTAL BY SEX		М			4	4	2	5	15	12	2	2	1	
		F				1	1		2					
GRAND TOTAL					4	5	3	5	17	12	2	2	1	

MONTHLY RETURN OF ARSON OFFENSES KNOWN TO LAW ENFORCEMENT

1	2	3	4	5	6	7	8
PROPERTY CLASSIFICATION	Offenses Reported or Known to Police (Include Unfounded and attempts)	Unfounded, i.e. False or Baseless Complaints	Number of Actual Offenses (Column 2 Minus Column 3) (Include Attempts)	Total Offenses Cleared by Arrest or Exceptional Means (Include Column 6)	Number of Clearances Involving Only Persons Under 18 Years of Age	Offenses Where Structures Uninhabited, Abandoned, or not Normally in Use	Estimated Value of Property Damage
STRUCTURAL							
A. Single Occupancy Residential: Houses, Townhouses, Duplexes, etc.							
B. Other Residential: Apartments, Tenements, Flats, Hotels, Motels, Inns, Dormitories, Boarding Houses, etc.							
C. Storage: Barns, Garages, Warehouses, etc.							
D. Industrial/Manufacturing:							
E. Other Commercial: Stores, Restaurants, Offices, etc.	2		2			1	\$1,250,000
F. Community/Public: Churches, Jails, Schools, Colleges, Hosptials, etc.							
G. All Other Structure: Out Buildings, Monuments, Buildings Under Constructions, etc.							
TOTAL STRUCTURAL	2		2			1	\$1,250,000
MOBILE							
H. Motor Vehicles: Automoblies, Trucks, Buses, Motorcycles, etc. UCR Definition	1		1				\$30,000
I. Other Mobile Property: Trailers, Recreational Vehicles, Airplanes, Boats, etc.							
TOTAL MOBILE	1		1				\$30,000
OTHER							
J. TOTAL OTHER Crops, Timber, Fences, Signs, etc.	1		1				\$200,000
TOTAL OTHER	1		1				\$200,000
GRAND TOTAL	4		4			1	\$1,480,000

RETURN A - MONTHLY RETURN OF OFFENSES KNOWN TO POLICE

(1)	(2)	(3)	(4)	(5)	(6)
Classification of Offense	Offenses Reported	Unfounded Offenses	Actual Offenses	Offenses Cleared	Juveniles Only
CRIMINAL HOMICIDE					
MURDER/NONNEG MANSLAUGHTER					
MANSLAUGHTER BY NEGLIGENCE					
TOTAL					
RAPE					
RAPE	1		1		
ATTEMPTS TO COMMIT RAPE					
TOTAL	1		1		
ROBBERY					
FIREARM					
KNIFE/CUTTING INSTRUMENT					
OTHER DANGEROUS WEAPON					
STRONG-ARM (HANDS, FISTS)					
TOTAL					
ASSAULT					
FIREARM					
KNIFE OR CUTTING INSTRUMENT					
OTHER DANGEROUS WEAPON					
HANDS, FIST, FEET, AGGRAVATED					
OTHER ASSAULTS - SIMPLE	16		16	16	1
TOTAL	16		16	16	1
BURGLARY					
FORCIBLE ENTRY					
UNLAWFUL ENTRY - NO FORCE	1		1	1	
ATTEMPTED FORCIBLE ENTRY					
TOTAL	1		1	1	
LARCENY-THEFT					
THEFT (EX MOTOR VEHICLE)	18	 	18	5	
TOTAL	18		18	5	
MOTOR VEHICLE THEFT				<u> </u>	
AUTOS	2	 	2	2	
AUTOS TRUCKS AND BUSES	2		2	2	
OTHER VEHICLES	-				
TOTAL	4		4	4	
GRAND TOTAL	40		40	26	1
GRAND TOTAL	40		40	20	

PROPERTY STOLEN BY CLASSIFICATION

CLASSIFICATION OF OFFENSES	NUMBER ACTUAL OFFENSES	VALUE OF PROPERTY STOLEN
MURDER/NONNEG MANSLAUGHTER		
RAPE	1	
ROBBERY		
HIGHWAY (STREET, ALLEYS, ETC.)		
COMMERCIAL HOUSE		
GAS OR SERVICE STATION		
CONVENIENCE STORE		
RESIDENCE		
BANK		
MISCELLANEOUS		
TOTAL ROBBERY		
BURGLARY		
RESIDENCE (DWELLING)		
NIGHT (6PM-6AM)		
DAY (6AM-6PM)		
UNKNOWN	1	
NON-RESIDENCE (STORE ETC.)		
NIGHT (6PM-6AM)		
DAY (6AM-6PM)		
UNKNOWN		
TOTAL BURGLARY	1	
LARCENY-THEFT		
\$200 AND OVER	10	\$ 7,415
\$50 TO \$200	6	\$ 650
UNDER \$50	2	\$ 25
TOTAL	18	\$ 8,090
6X. NATURE OF LARCENIES UNDER ITEM 6		
POCKET-PICKING	2	\$ 325
PURSE-SNATCHING		
SHOPLIFTING		
FROM MOTOR VEHICLE		
MOTOR VEHICLE PARTS & ACCESSORIES		
BICYCLES		
FROM BUILDING(EX C&H)	5	\$ 3,550
FROM COIN-OP MACHINES		
ALL OTHER	11	\$ 4,215
TOTAL LARCENY	18	\$ 8,090
MOTOR VEHICLE THEFT	4	\$ 18,000
STOLEN & RECOVERED LOCALLY	3	\$ 15,000
STOLEN LOCALLY & RECOVERED OTHER		
TOTAL STOLEN OTHER & RECOVERED LOCAL	3	\$ 15,000
STOLEN IN OTHER JURIS & RECOVERED LOCALLY		
TOTAL MOTOR VEHICLE THEFT	4	\$ 18,000
GRAND TOTAL	24	\$ 26,090

PROPERTY BY TYPE AND VALUE

Type of Property	Monetary Value of Property	Stolen in Your Jurisdiction
(1)	STOLEN (2)	RECOVERED (3)
CURRENCY, NOTES, ETC.	\$ 1,400	
JEWELRY & PRECIOUS METALS	\$ 2,500	
CLOTHING AND FURS		
LOCALLY STOLEN MOTOR VEHICLE	\$ 18,000	\$ 18,000
OFFICE EQUIPMENT		
TV, RADIOS, CAMERAS, ETC.	\$ 700	
FIREARMS	\$ 250	
HOUSEHOLD GOODS	\$ 150	
CONSUMABLE GOODS	\$ 450	\$ 100
LIVESTOCK		
MISCELLANEOUS	\$ 2,640	
GRAND TOTAL	\$ 26,090	\$ 18,100

AGE, SEX AND RACE OF PERSONS ARRESTED 18 Years of age and over

		18 Years of age and over															RACE							
											GE											RACE		
CLASSIFICATIONS OF OFFENSES	UCR	SE X	18	19	20	21	22	23	24	25 29	30 34	35 39	40 44	45 49	50 54	55 59	60 64	65 OV	тот	WHT	BLK	IND	ASN	PAC
MURDER/NONNEG MANSLAUGHTER	01A	М																						
		F																						
MANSLAUGHTER BY NEGLIGENCE	01B	М																						
		F																						
RAPE	02	М																						
		F																						
ROBBERY	03	М																						
		F																						
AGGRAVATED ASSAULT	04	М																						
		F																						
BURGLARY	05	М												1					1	1				
		F																						
LARCENY	06	М								1		1							2	2		2		
		F									1						1		2					
MOTOR VEHICLE THEFT	07	М										1							1	2		1		
		F			1						1								2					
OTHER ASSAULTS	08	М	1			1				2	1	2	1		1	1			10	8		7		
		F	1						1	1		1						1	5					
ARSON	09	М																						
		F																						
FORGERY	10	М																						
		F																						
FRAUD	11	М																						
		F																						
EMBEZZLEMENT	12	М																						
		F																						
STOLEN PROPERTY	13	М																						
		F																						
VANDALISM	14	М										2							2	3		1		
		F									1				1				2					
WEAPONS	15	М																						
		F																						
PROOSTITUTION AND COMMERCIALIZED VICE	16	М																						
		F																						
PROSTITUTION	16a	М																						
		F																						

AGE, SEX AND RACE OF PERSONS ARRESTED 18 Years of age and over

		18 Years of age and over													WHT BLK IND ASN PA									
01 4001510 4510 110 05		0.5			<u> </u>						_	Los	۱ ۵			l	مما	05				RACE		
CLASSIFICATIONS OF OFFENSES	UCR	SE X	18	19	20	21	22	23	24	25 29	30 34	35 39	40 44	45 49	50 54	55 59	60 64	65 OV	тот	WHT	BLK	IND	ASN	PAC
ASSISTING OR PROMOTING	4.01																							
PROSTITUTION	16b	M																						
PURCHASING		F																						
PROSTITUTION	16c	М																						
SEX OFFENSES		F																						
SEX OFFENSES	17	М																						
DRUG/SALE/MAN		F																						
DRUG/SALE/MAN	180	М																						
NARCOTICS		F																						
NARCOTICS	180a																							
MARIJUANA		F																						
MARIJOANA	180b																							
SYNTHETIC NARC		F																						
STIVINETIC NARC	180c																							
OTHER/NON-NARC		F																						
OTHER/NON-NARC	180d																							
DDUG/DOSSESSION		F																						
DRUG/POSSESSION	185	М																						
NARROTIOS		F																						
NARCOTICS	185e																							
MARIJUANA		F																						
MARIJOANA	185f	М																						
SYNTHETIC NARC		F																						
STATILITO NAKO	185g																							
OTHER/NON-NARC		F																						
OTTENNON-NARO	185h																							
GAMBLING		F																						
CAMBLING	19	M																						
BOOKMAKING	1.0	F																						
DOCKWIN WARRO	19a	М																						
NUMBERS	1	F																						
TOMBENO	19b	М																						
OTHER GAMBLING	40	F																						
O THE CAMPENSO	19c	М																						
FAMILY/CHILD		F																						
. ,	20	M																						
		F																						

AGE, SEX AND RACE OF PERSONS ARRESTED 18 Years of age and over

| | To Teals of age and over | | |
 |

 | | | |
 | | | |
 | | | RACE | | | | | | | |
|-----|--|---|---
--
--
--
---|---|---|--
--
---|---|----------|---|---|--|---|----------|----------|-----
---|------|------|------|------|
| | | AGE | |
 |

 | | | | | | | | | | |
 | | | |
 | | | | RACE | | | | | | |
| UCR | SE
X | 18 | 19 | 20
 | 21

 | 22 | 23 | 24 | 25
29
 | 30
34 | 35
39 | 40
44 | 45
49
 | 50
54 | 55
59 | 60
64 | 65
OV | тот | WHT | BLK | IND | ASN | PAC |
| 21 | М | | |
 |

 | | | | 2
 | 4 | | | 1
 | 1 | 1 | | | 9 | 12 | | 1 | | |
| | F | | |
 |

 | | | | | | | | | | |
 | 1 | | |
 | 2 | | | 1 | 4 | | | | | |
| 22 | М | | |
 |

 | | | | | | | | | | |
 | | | |
 | | | | | | | | | | |
| | F | | |
 |

 | | | | | | | | | | |
 | | | |
 | | | | | | | | | | |
| 23 | М | | |
 |

 | | | | | | | | | | |
 | | | |
 | | | | | | | | | | |
| | F | | |
 |

 | | | | | | | | | | |
 | | | |
 | | | | | | | | | | |
| 24 | М | | |
 |

 | | | | | | | | | | |
 | | | |
 | | | | | | | | | | |
| | F | | |
 |

 | | | | | | | | | | |
 | | | |
 | | | | | | | | | | |
| 25 | М | | |
 |

 | | | | | | | | | | |
 | | | |
 | | | | | | | | | | |
| | F | | |
 |

 | | | | | | | | | | |
 | | | |
 | | | | | | | | | | |
| 26 | М | | |
 |

 | | | | 1
 | 2 | 2 | | | | | | | | |
 | 2 | | | | 7 | 6 | | 1 | | |
| | F | | |
 |

 | | | | | | | | | | |
 | | | |
 | | | | | | | | | | |
| 27 | М | | |
 |

 | | | | | | | | | | |
 | | | |
 | | | | | | | | | | |
| | F | | |
 |

 | | | | | | | | | | |
 | | | |
 | | | | | | | | | | |
| 30 | M | | |
 |

 | | | | | | | | | | |
 | | | |
 | | | | | | | | | | |
| | F | | |
 |

 | | | | | | | | | | |
 | | | |
 | | | | | | | | | | |
| 31 | M | | |
 |

 | | | | | | | | | | |
 | | | |
 | | | | | | | | | | |
| | F | | |
 |

 | | | | | | | | | | |
 | | | |
 | | | | | | | | | | |
| | | | |
 |

 | | | | | | | | | | |
 | | | |
 | | | | | | | | | | |
| | М | 1 | |
 | 1

 | | | | 6
 | 7 | 8 | 1 | 2
 | 4 | 2 | | | 32 | 34 | | 13 | | |
| | F | 1 | | 1
 |

 | | | 1 | 1
 | 4 | 1 | | | | | | | | |
 | 3 | | 1 | 2 | 15 | | | | | |
| | | | |
 |

 | | | | | | | | | | |
 | | | |
 | | | | | | | | | | |
| | | 2 | | 1
 | 1

 | | | 1 | 7
 | 11 | 9 | 1 | 2
 | 7 | 2 | 1 | 2 | 47 | 34 | | 13 | | |
| | 21
22
23
24
25
26
27 | UCR X 21 M F F 23 M F F 24 M F M F F 27 M F M 30 M F M 31 M F M M F M F M F M M | UCR X 18 21 M — 22 M — 23 M — 24 M — 25 M — 26 M — 27 M — 30 M — 31 M — M — — M — — M — — M — — M — — M — — M — — M — — M — — M — — M — — M — — M — — M — — M — — M — — M — < | UCR X 18 19 21 F C C 22 M C C 23 M C C 24 M C C 25 M C C 26 M C C 27 M C C 30 M C C 31 M C C 32 M C C 34 </td <td>UCR X 18 19 20 21 M I<!--</td--><td>UCR X 18 19 20 21 21 M I<</td><td>UCR X 18 19 20 21 22 1 F I<</td><td>UCR X 18 19 20 21 22 23 21 M I</td><td>UCR X 18 19 20 21 22 23 24 21 M I <td< td=""><td>UCR SE X 18 19 20 21 22 23 24 25 29 21 M IIIIIIIIIIIIIIIIIIIIIIIIIIIIIIIIIIII</td><td> Name</td><td> No. No.</td><td> Note /td><td>UCR SE 18 19 20 21 22 23 24 25 30 35 40 45 48 49 20 21 22 23 24 25 30 35 40 45 44 48 48 20 21 22 24 25 30 35 40 45 48 44 48</td><td> Note /td><td> </td><td> </td><td> </td><td> Note /td><td> Note</td><td> Note</td><td> Note</td><td> Note</td></td<></td></td> | UCR X 18 19 20 21 M I </td <td>UCR X 18 19 20 21 21 M I<</td> <td>UCR X 18 19 20 21 22 1 F I<</td> <td>UCR X 18 19 20 21 22 23 21 M I</td> <td>UCR X 18 19 20 21 22 23 24 21 M I <td< td=""><td>UCR SE X 18 19 20 21 22 23 24 25 29 21 M IIIIIIIIIIIIIIIIIIIIIIIIIIIIIIIIIIII</td><td> Name</td><td> No. No.</td><td> Note /td><td>UCR SE 18 19 20 21 22 23 24 25 30 35 40 45 48 49 20 21 22 23 24 25 30 35 40 45 44 48 48 20 21 22 24 25 30 35 40 45 48 44 48</td><td> Note /td><td> </td><td> </td><td> </td><td> Note /td><td> Note</td><td> Note</td><td> Note</td><td> Note</td></td<></td> | UCR X 18 19 20 21 21 M I< | UCR X 18 19 20 21 22 1 F I< | UCR X 18 19 20 21 22 23 21 M I | UCR X 18 19 20 21 22 23 24 21 M I <td< td=""><td>UCR SE X 18 19 20 21 22 23 24 25 29 21 M IIIIIIIIIIIIIIIIIIIIIIIIIIIIIIIIIIII</td><td> Name</td><td> No. No.</td><td> Note /td><td>UCR SE 18 19 20 21 22 23 24 25 30 35 40 45 48 49 20 21 22 23 24 25 30 35 40 45 44 48 48 20 21 22 24 25 30 35 40 45 48 44 48</td><td> Note /td><td> </td><td> </td><td> </td><td> Note /td><td> Note</td><td> Note</td><td> Note</td><td> Note</td></td<> | UCR SE X 18 19 20 21 22 23 24 25 29 21 M IIIIIIIIIIIIIIIIIIIIIIIIIIIIIIIIIIII | Name | No. No. | Note Note | UCR SE 18 19 20 21 22 23 24 25 30 35 40 45 48 49 20 21 22 23 24 25 30 35 40 45 44 48 48 20 21 22 24 25 30 35 40 45 48 44 48 | Note Note | | | | Note Note | Note | Note | Note | Note |

										RACE				
CLASSIFICATIONS OF OFFENSES	UCR	SEX	Under 10	10-12	13-14	15	16	17	тот	WHT	BLK	IND	ASN	PAC
MURDER/NONNEG MANSLAUGHTER	01A	М												
		F												
MANSLAUGHTER BY NEGLIGENCE	01B	М												
		F												
RAPE	02	М												
		F												
ROBBERY	03	М												
		F												
AGGRAVATED ASSAULT	04	М												
		F												
BURGLARY	05	М												
		F												
LARCENY	06	М												
		F												
MOTOR VEHICLE THEFT	07	М												
		F												
OTHER ASSAULTS	08	М								1				
		F			1				1					
ARSON	09	М												
		F												
FORGERY	10	М												
		F												
FRAUD	11	М												
		F												
EMBEZZLEMENT	12	М												
		F												
STOLEN PROPERTY	13	M												
		F												
VANDALISM	14	М												
		F												
WEAPONS	15	M												
DOCUMENT TO U		F												
PROSTITUTION	16	M												
		F												
PROSTITUTION	16a	M												
		F	<u> </u>											

	under	der 18 Years of age								PACE					
		AGE Under									RACE				
CLASSIFICATIONS OF OFFENSES	UCR	SEX	Under 10	10-12	13-14	15	16	17	тот	WHT	BLK	IND	ASN	PAC	
			10	10 12	10 14						DER		/ CIT	17.0	
ASSISTING OR PROMOTING PROSTITUTION	16b	М													
		F													
PURCHASING PROSTITUTION	16c	М													
		F													
SEX OFFENSES	17	М													
		F													
DRUG/SALE/MAN	180	М													
		F								1					
NARCOTICS	180a	М													
		F													
MARIJUANA	180b	М													
		F													
SYNTHETIC NARC	180c	М													
		F													
OTHER/NON-NARC	180d	М													
	1000	F								1					
DRUG/POSSESSION	185	М													
		F													
NARCOTICS	185e	М													
		F													
MARIJUANA	185f	М													
		F													
SYNTHETIC NARC	185g														
STATILLIO NAICO	1009														
		F													
OTHER/NON-NARC	185h	М													
		F													
GAMBLING	19	М													
		F													
BOOKMAKING	19a	М													
		F													
NUMBERS	19b	M													
NOWDERO	190														
		F													
OTHER GAMBLING	19c	М													
		F													
FAMILY/CHILD	20	М													
		F													

		lo real			AC	3E						RACE		
CLASSIFICATIONS OF OFFENSES	UCR	SEX	Under 10	10-12	13-14	15	16	17	тот	WHT	BLK	IND	ASN	PAC
DRIVING INFLUENCE	21	М												
		F												
LIQUOR LAWS	22	М												
		F												
DRUNKENNESS	23	М												
		F												
DISORDERLY CONDUCT	24	М												
		F												
VAGRANCY	25	М												
		F												
ALL OTHER	26	М												
		F												
SUSPICION	27	М												
		F												
CURFEW	28	М												
		F												
RUN-AWAYS	29	М												
		F												
HUMAN TRAFFICKING/COMMERCIAL SEX ACTS	30	М												
		F												
HUMAN TRAFFICKING/INVOLUNTARY SERVITUDE	31	М												
		F												
TOTAL BY SEX		М								1				
		F			1				1					
GRAND TOTAL					1				1	1				

Appendix: Offenses in Uniform Crime Reporting

The Uniform Crime Reporting (UCR) Program divides offenses into two groups, Part I and Part II crimes (offenses). Each month, participating law enforcement agencies submit information on the number of Part I offenses known to them; those offenses cleared by arrest or exceptional means; and the age, sex, and race of persons arrested for each of the offenses. Contributors provide only arrest data for Part II offenses.

The UCR Program collects data about Part I offenses in order to measure the level and scope of crime occurring throughout the Nation. The Program's founders chose these offenses because they are serious crimes, they occur with regularity in all areas of the country, and they are likely to be reported to police. Part I and Part II offenses are defined below.

Part I offenses:

Criminal homicide: a) Murder and non-negligent manslaughter: the willful (non-negligent) killing of one human being by an-other. Deaths caused by negligence, attempts to kill, assaults to kill, suicides, and accidental deaths are excluded. The Program classifies justifiable homicides separately and limits the definition to: (1) the killing of a felon by a law enforcement officer in the line of duty; or (2) the killing of a felon, during the commission of a felony, by a private citizen. b) Manslaughter by negligence: the killing of another person through gross negligence. Deaths of persons due to their own negligence, accidental deaths not resulting from gross negligence, and traffic fatalities are not included in the category Manslaughter by Negligence.

Rape (2013): Penetration, no matter how slight, of the vagina or anus with any body part or object, or oral penetration by a sex organ or another person, without consent of the victim. This definition includes either gender of victim or offender. This definition also includes instances in which the victim is incapable of giving consent because of temporary or permanent mental or physical incapacity (including due to the influence of drugs or alcohol) or because of age. Physical resistance is not required on the part of the victim to demonstrate lack of consent. Statutory offenses (no force used – victim under age of consent) are excluded.

Robbery: The taking or attempting to take anything of value from the care, custody, or control of a person or persons by force or threat of force or violence and/or by putting the victim in fear.

Aggravated assault: An unlawful attack by one person upon another for the purpose of inflicting severe or aggravated bodily injury. This type of assault usually is accompanied by the use of a weapon or by means likely to produce death or great bodily harm. Simple assaults are excluded.

Burglary (breaking or entering): The unlawful entry of a structure to commit a felony or a theft. Attempted forcible entry is included.

Larceny-theft (except motor vehicle theft): The unlawful taking, carrying, leading, or riding away of property from the possession or constructive possession of another. Examples are thefts of bicycles, motor vehicle parts and accessories, shoplifting, pocket-picking, or the stealing of any property or article that is not taken by force and violence or by fraud. Attempted larcenies are included. Embezzlement, confidence games, forgery, check fraud, etc., are excluded.

Motor vehicle theft: The theft or attempted theft of a motor vehicle. A motor vehicle is self-propelled and runs on land surface and not on rails. Motorboats, construction equipment, airplanes, and farming equipment are specifically excluded from this category.

Arson: Any willful or malicious burning or attempt to burn, with or without intent to de-fraud, a dwelling house, public building, mo-tor vehicle or aircraft, personal property of another, etc.

Human Trafficking – Commercial Sex Acts (2013): Inducing a person by force, fraud, or coercion to participate in commercial sex acts, or in which the person induced to perform such act(s) has not attained 18 years of age.

Human trafficking – involuntary servitude (2013): The obtaining of a person(s) through recruitment, harboring, transportation, or provision, and subjecting such per-sons by force, fraud, or coercion into involuntary servitude, peonage, debt bondage, or slavery (not to include commercial sex acts).

Part II offenses:

Other assaults (simple): Assaults and attempted assaults which are not of an aggravated nature and do not result in serious in-jury to the victim. Stalking, intimidation, coercion, and hazing are included.

Forgery and counterfeiting: The altering, copying or imitating of something, without authority or right, with the intent to deceive or defraud by passing the copy or thing altered or imitated as that which is the original or genuine; or the selling, buying, or possession of an altered, copied, or imitated thing with the intent to deceive or defraud. Attempts are included.

Fraud: The intentional perversion of the truth for the purpose or including another person or other entity in reliance upon it to part with something of value or to surrender a legal right. Fraudulent conversion and obtaining money or property by false pre-tenses. Confidence games and bad checks, except forgeries and counterfeiting, are included.

Embezzlement: The unlawful misappropriation or misapplication by an offender to his/her own use or purpose of money, property, or some other thing of value entrusted to his/her care, custody, or control.

Stolen property (buying, receiving, possessing): Buying, receiving, possessing, selling, concealing, or transporting any property with the knowledge that it has been unlawfully taken, as by burglary, embezzlement, fraud, larceny, robbery, etc. Attempts are included.

Vandalism: To willfully or maliciously destroy, injure, disfigure, or deface any public or private property, real or personal, without the consent of the owner or person having custody or control by cutting, tearing, breaking, marking, painting, drawing, covering with filth, or any other such means as may be specified by local law. Attempts are included.

Weapons (carrying, possessing, etc.): The violation of laws or ordinances prohibiting the manufacture, sale purchase, transportation, possession, concealment, or use of firearms, cutting instruments, explosives, incendiary devices, or other deadly weapons. Attempts are included.

Prostitution and commercialized vice: The unlawful promotion of or participation in sexual activities for profit, including attempts.

Assisting and promoting prostitution (2013): Soliciting customers or transporting person for prostitution purposes, to own, manage, or operate a dwelling for the purpose of providing a place where prostitution is performed, or to otherwise assist or promote prostitution.

Purchasing prostitution (2013): Purchasing or trading anything of value for commercial sex acts.

Sex offenses (except rape, prostitution, and commercialized vice): Offenses against chastity, common decency, morals, and the like. Incest, indecent exposure, and statutory rape are included. Attempts are included.

Drug abuse violation: The violation of laws prohibiting the production, distribution, and/or use of certain controlled substances. The unlawful cultivation, manufacture, distribution, sale, purchase, use, possession, transportation, or importation of any controlled drug or narcotic substance. Arrests for violations of state and local laws, specifically those relating to the unlawful possession, sale, use, growing, manufacturing and making of narcotic drugs. The following drug categories are specified: opium or cocaine and their derivatives (morphine, hero-in, mariiuana: synthetic codeine): narcotics manufactured narcotics that can cause true addiction (demerol, methadone); and dangerous non-narcotic drugs (barbiturates, benzedrine).

Gambling: To unlawfully bet or wager money or something else of value; assist, promote, or operate a game of chance for money or some other stake; possess or transmit wagering information; manufacture, sell, purchase, possess, or transport gambling equipment, devices, or goods; or tamper with the outcome of a sporting event or contest to gain a gambling advantage.

Offenses against family and children: Unlawful nonviolent acts by a family member (or legal guardian) that threaten the physical, mental, or economic well-being or morals or another family member and are not classifiable as other offenses, such as Assault or Sex Offenses. Attempts are included.

Driving under the influence: Driving or operating a motor vehicle or common carrier while mentally or physically impaired as the result of consuming an alcoholic beverage or using a drug or narcotic.

Part II offenses, continued:

Liquor laws: The violation of state or local laws or ordinances prohibiting the manufacture, sale, purchase, transportation, possession, or use of alcoholic beverages, not including driving under the influence and drunkenness. Federal violations are excluded.

Drunkenness: To drink alcoholic beverages to the extent that one's mental faculties and physical coordination are substantially impaired. Driving under the influence in excluded.

Disorderly conduct: Any behavior that tends to disturb the public peace or decorum, scandalizes the community, or shock the public sense of morality.

Vagrancy: The violation of a court order, regulation, ordinance, or law requiring the withdrawal of persons from the streets or other specified areas; prohibiting persons from remaining in an area or place in an idle or aimless manner; or prohibiting persons from going from place to place without visible means of support.

All other offenses: All violations of state or local laws not specifically identified as Part I or Part II offenses, except traffic violations.

Suspicion: Arrested for no specific offense and released without formal charges being placed.

Curfew and loitering laws (persons under age 18): Violations by juveniles of local curfew or loitering ordinances.

Runaways (persons under age 18): Limited to juveniles taken into protective custody under the provisions of local statutes.